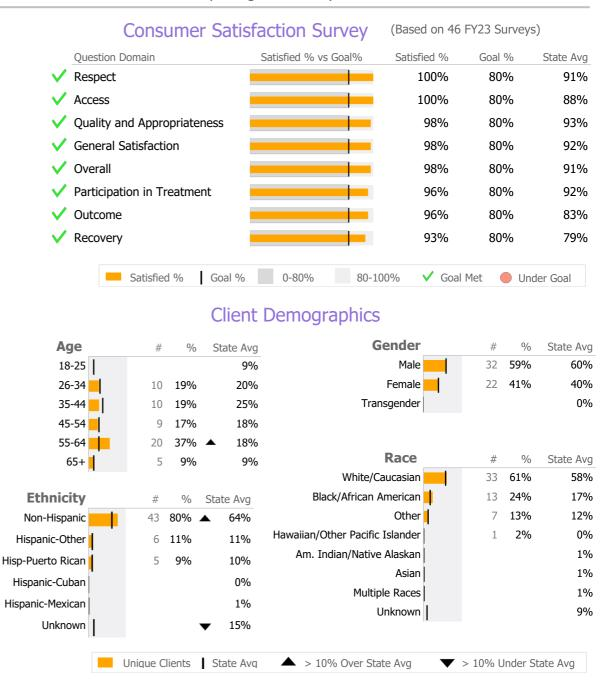
Supportive Environmental Living Facility Inc-SELF

Waterbury, CT

Connecticut Dept of Mental Health and Addiction Services
Provider Quality Dashboard

Reporting Period: July 2023 - June 2024 (Data as of Sep 10, 2024)





Geriatric Supervised Apartments

Supportive Environmental Living Facility Inc-SELF

Mental Health - Residential Services - Supervised Apartments

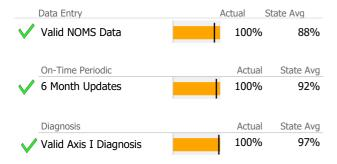
Connecticut Dept of Mental Health and Addiction Services Program Quality Dashboard

Reporting Period: July 2023 - June 2024 (Data as of Sep 10, 2024)

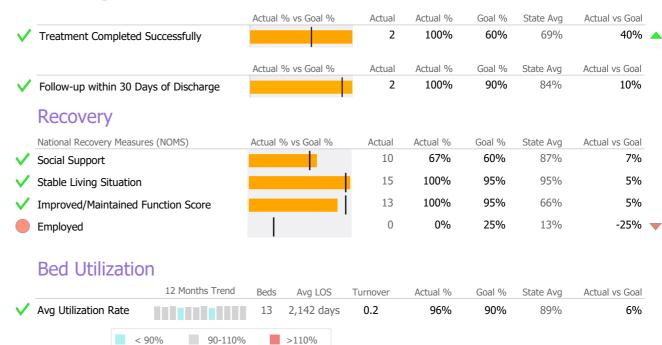
Program Activity

| Measure | Actual | 1 Yr Ago | Variance % | |
|----------------|--------|----------|------------|---|
| Unique Clients | 15 | 13 | 15% | • |
| Admits | 3 | 1 | 200% | • |
| Discharges | 2 | 1 | 100% | • |
| Bed Days | 4,567 | 4,180 | 9% | |

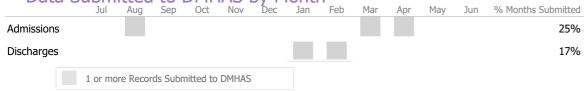
Data Submission Quality

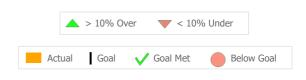


Discharge Outcomes



Data Submitted to DMHAS by Month





^{*} State Avg based on 83 Active Supervised Apartments Programs

SELF Residential Support Program

Supportive Environmental Living Facility Inc-SELF

Mental Health - Residential Services - Residential Support

Connecticut Dept of Mental Health and Addiction Services Program Quality Dashboard

Reporting Period: July 2023 - June 2024 (Data as of Sep 10, 2024)

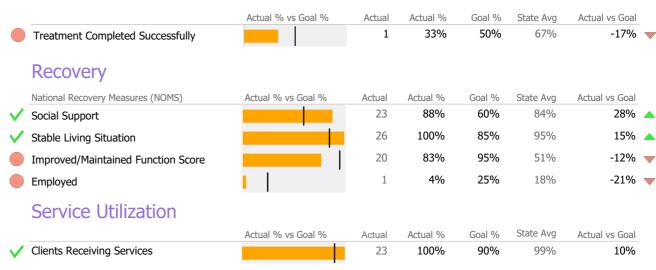
Program Activity

| Measure | Actual | 1 Yr Ago | Variance % | |
|----------------|--------|----------|------------|---|
| Unique Clients | 26 | 26 | 0% | |
| Admits | 3 | 4 | -25% | • |
| Discharges | 3 | 3 | 0% | |
| Service Hours | 1,705 | 1,831 | -7% | |

Data Submission Quality

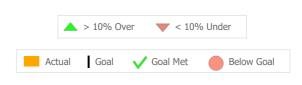


Discharge Outcomes



Data Submitted to DMHAS by Month





^{*} State Avg based on 24 Active Residential Support Programs

SELF Supervised Apartment Program

Supportive Environmental Living Facility Inc-SELF

Mental Health - Residential Services - Supervised Apartments

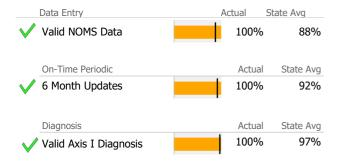
Connecticut Dept of Mental Health and Addiction Services Program Quality Dashboard

Reporting Period: July 2023 - June 2024 (Data as of Sep 10, 2024)

Program Activity

| Measure | Actual | 1 Yr Ago | Variance % | |
|----------------|--------|----------|------------|---|
| Unique Clients | 14 | 16 | -13% | • |
| Admits | 1 | 3 | -67% | • |
| Discharges | 3 | 3 | 0% | |
| Bed Days | 4,700 | 4,636 | 1% | |

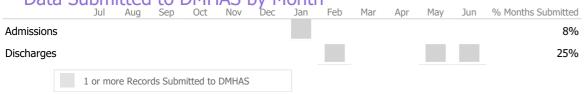
Data Submission Quality

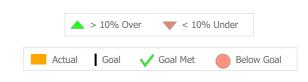


Discharge Outcomes



Data Submitted to DMHAS by Month





^{*} State Avg based on 83 Active Supervised Apartments Programs