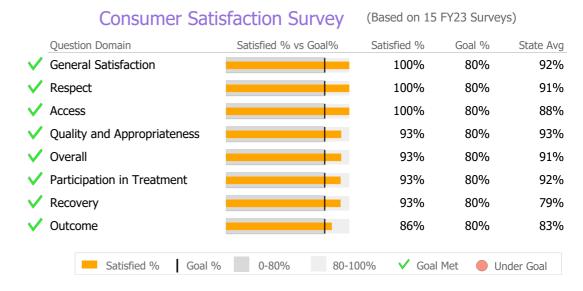
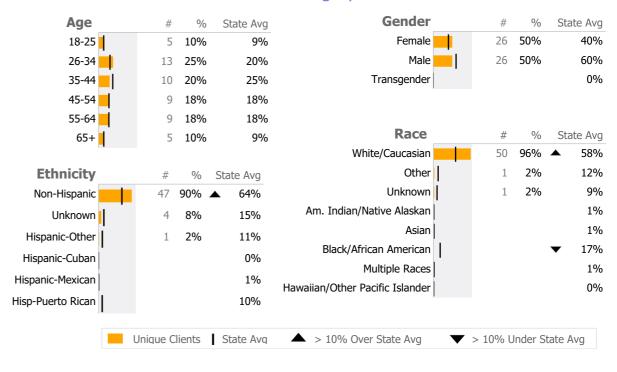
Reporting Period: July 2023 - June 2024 (Data as of Sep 10, 2024)

Provider Activity Monthly Trend Measure Actual 1 Yr Ago Variance % **Unique Clients** 52 47 11% 🔺 25 79% 🔺 Admits 14 10% **Discharges** 22 20 Service Hours 436 522 **-16%** ▼ ▼ > 10% Under 1Yr Ago ▲ > 10% Over 1 Yr Ago Clients by Level of Care Program Type Level of Care Type % Addiction Outpatient 52 100.0%



Client Demographics



Substance Abuse Outpt. 947200

Stafford Family Services

Addiction - Outpatient - Standard Outpatient

Connecticut Dept of Mental Health and Addiction Services Program Quality Dashboard

Reporting Period: July 2023 - June 2024 (Data as of Sep 10, 2024)

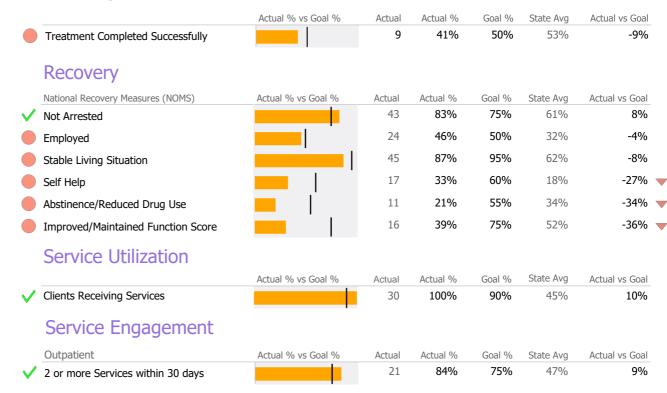
Program Activity

Measure	Actual	1 Yr Ago	Variance %	
Unique Clients	52	47	11%	•
Admits	25	14	79%	•
Discharges	22	20	10%	
Service Hours	436	522	-16%	•

Data Submission Quality


Data Entry		Actual	State Avg
✓ Valid NOMS Data		98%	90%
✓ Valid TEDS Data		99%	66%
	•		
On-Time Periodic		Actua	State Avg
6 Month Updates		0%	9%
Diagnosis		Actua	State Avg
✓ Valid Axis I Diagnosis		100%	99%

Discharge Outcomes



Data Submitted to DMHAS by Month

	Jul	Aug	Sep	Oct	Nov	Dec	Jan	Feb	Mar	Apr	May	Jun	% Months Submitted
Admissions													92%
Discharges													75%
Services													67%
	1 or mo	ore Record	ds Subm	nitted to	DMHAS								



^{*} State Avg based on 104 Active Standard Outpatient Programs