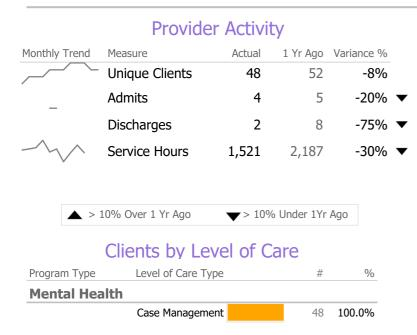
#### St. Vincent DePaul Place Middletown Inc.

Middletown, CT

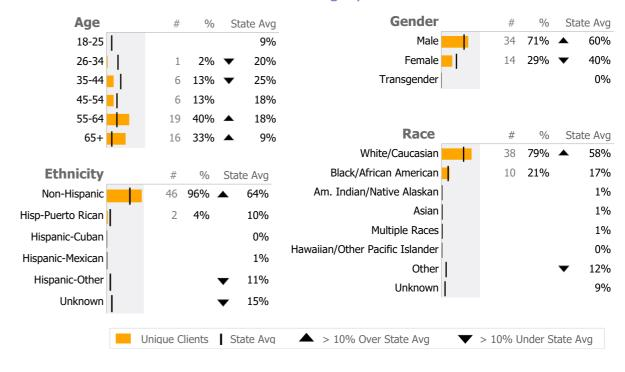
Connecticut Dept of Mental Health and Addiction Services
Provider Quality Dashboard

Reporting Period: July 2023 - June 2024 (Data as of Sep 10, 2024)





## **Client Demographics**



### **Liberty Commons 314290**

St. Vincent DePaul Place Middletown Inc.

Mental Health - Case Management - Supportive Housing - Development

Connecticut Dept of Mental Health and Addiction Services Program Quality Dashboard

Reporting Period: July 2023 - June 2024 (Data as of Sep 10, 2024)

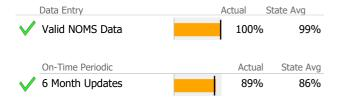
## **Program Activity**

Measure	Actual	1 Yr Ago	Variance %	
Unique Clients	21	22	-5%	
Admits	3	1	200% 🔺	
Discharges	2	4	-50% <b>~</b>	,
Service Hours	625	926	-33% 🔻	,

## Recovery

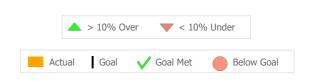
	National Recovery Measures (NOMS)	Actual % vs Goal %	Actual	Actual %	Goal %	State Avg	Actual vs Goal
<b>/</b>	Stable Living Situation		21	100%	85%	93%	15%
	Service Utilization						
		Actual % vs Goal %	Actual	Actual %	Goal %	State Avg	Actual vs Goal
<b>/</b>	Clients Receiving Services		19	100%	90%	98%	10%

## **Data Submission Quality**



# Data Submitted to DMHAS by Month





\* State Avg based on 67 Active Supportive Housing - Development Programs

#### St. Vincent DePaul Middletown

St. Vincent DePaul Place Middletown Inc.

Mental Health - Case Management - Supportive Housing - Scattered Site

Connecticut Dept of Mental Health and Addiction Services Program Quality Dashboard

Goal %

State Avg

Actual vs Goal

Reporting Period: July 2023 - June 2024 (Data as of Sep 10, 2024)

Actual %

Actual

# **Program Activity**

Measure	Actual	1 Yr Ago	Variance %
Unique Clients	27	30	-10%
Admits	1	4	<b>-75%</b> ▼
Discharges	-	4	<b>-100% ▼</b>
Service Hours	896	1,260	<b>-29%</b> ▼

## Recovery

National Recovery Measures (NOMS)



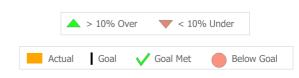
Actual % vs Goal %

## **Data Submission Quality**

Data Entry	Actual	State Avg
✓ Valid NOMS Data	100%	98%
On-Time Periodic	Actua	l State Avg
6 Month Updates	96%	82%

# Data Submitted to DMHAS by Month





<sup>\*</sup> State Avg based on 118 Active Supportive Housing – Scattered Site Programs