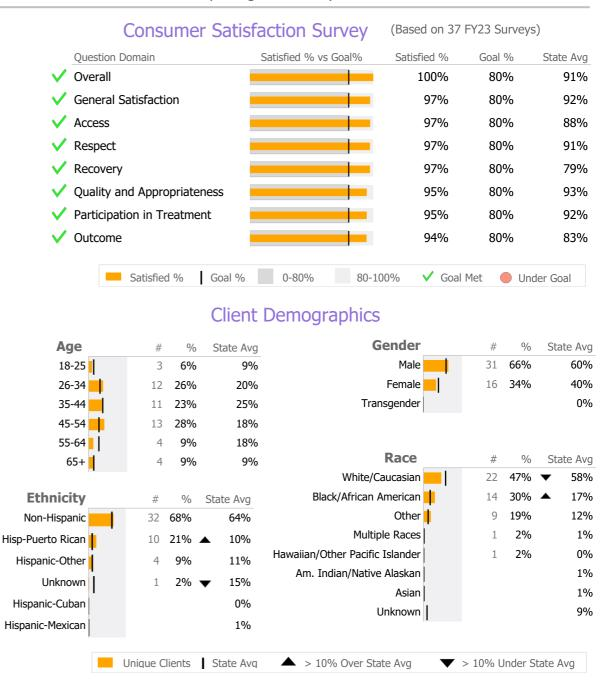
#### St. Vincent DePaul Mission of Waterbury Inc.

Waterbury, CT

Connecticut Dept of Mental Health and Addiction Services
Provider Quality Dashboard

Reporting Period: July 2023 - June 2024 (Data as of Sep 10, 2024)

#### **Provider Activity** Monthly Trend Measure Actual 1 Yr Ago Variance % **Unique Clients** 47 48 -2% **-29%** ▼ Admits 10 14 **-29%** ▼ **Discharges** 10 14 Service Hours 651 691 -6% **Bed Days** 8,854 0% 8,883 ▲ > 10% Over 1 Yr Ago ▼ > 10% Under 1Yr Ago Clients by Level of Care Program Type Level of Care Type % **Mental Health** Residential Services 31 66.0% Case Management 16 34.0%



#### Casa De Rosa 519240

St. Vincent DePaul Mission of Waterbury Inc.

Mental Health - Residential Services - Group Home

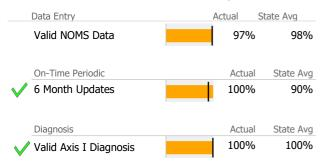
Connecticut Dept of Mental Health and Addiction Services Program Quality Dashboard

Reporting Period: July 2023 - June 2024 (Data as of Sep 10, 2024)

## **Program Activity**

Measure	Actual	1 Yr Ago	Variance %	
Unique Clients	11	15	-27%	•
Admits	3	7	-57%	•
Discharges	3	7	-57%	•
Bed Days	2,785	2,717	3%	

# **Data Submission Quality**

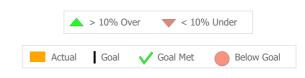


## **Discharge Outcomes**



#### Data Submitted to DMHAS by Month





<sup>\*</sup> State Avg based on 22 Active Group Home Programs

#### **Cornerstone 519250**

 ${\hbox{\rm St. Vincent DePaul Mission of Waterbury Inc.}}\\$ 

Mental Health - Residential Services - Supervised Apartments

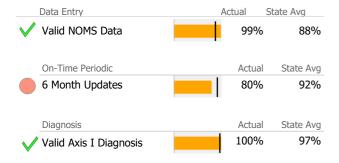
## Connecticut Dept of Mental Health and Addiction Services Program Quality Dashboard

Reporting Period: July 2023 - June 2024 (Data as of Sep 10, 2024)

## **Program Activity**

Measure	Actual	1 Yr Ago	Variance %	
Unique Clients	22	24	-8%	
Admits	5	6	-17%	•
Discharges	4	7	-43%	•
Bed Days	6,069	6,166	-2%	

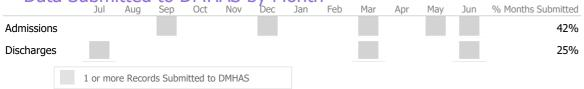
## **Data Submission Quality**

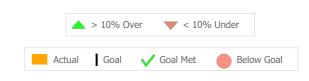


### Discharge Outcomes



#### Data Submitted to DMHAS by Month





<sup>\*</sup> State Avg based on 83 Active Supervised Apartments Programs

#### **Society of Support 519551**

St. Vincent DePaul Mission of Waterbury Inc.

Mental Health - Case Management - Supportive Housing - Scattered Site

Connecticut Dept of Mental Health and Addiction Services
Program Quality Dashboard

Goal %

State Avg

Actual vs Goal

Reporting Period: July 2023 - June 2024 (Data as of Sep 10, 2024)

Actual %

## **Program Activity**

Measure	Actual	1 Yr Ago	Variance %
Unique Clients	16	14	14% 🔺
Admits	2	1	100% 🔺
Discharges	3	-	
Service Hours	651	691	-6%

### Recovery

National Recovery Measures (NOMS)

✓ Stable Living Situation		16	100%	85%	85%	15%
Service Utilization						
	Actual % vs Goal %	Actual	Actual %	Goal %	State Avg	Actual vs Goal
✓ Clients Receiving Services		13	100%	90%	95%	10%

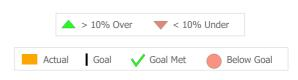
Actual % vs Goal %

#### **Data Submission Quality**

Data Entry	Actual	State Avg
✓ Valid NOMS Data	99%	98%
On-Time Periodic	Actual	State Avg
6 Month Updates	100%	82%

#### Data Submitted to DMHAS by Month





\* State Avg based on 118 Active Supportive Housing – Scattered Site Programs