Reporting Period: July 2023 - June 2024 (Data as of Sep 10, 2024)

Provider Activity Client Demographics Monthly Trend Measure Actual 1 Yr Ago Variance % Gender Age State Avg State Avg **Unique Clients** 19 28 -32% ▼ 18-25 21% 9% Female 10 53% 40% 5 5 0% Admits 26-34 21% Male 9 47% 60% 20% Discharges 8 15 **-47%** ▼ 0% 35-44 Transgender 25% 45-54 18% 16% Service Hours 139 294 -53% ▼ 55-64 32% 18% **Race** State Avg 65+ 5% 9% White/Caucasian 16 84% 58% ▼ > 10% Under 1Yr Ago ▲ > 10% Over 1 Yr Ago **Ethnicity** Other 11% 12% % State Avg 84% Unknown 5% 9% Non-Hispanic 16 64% Clients by Level of Care Am. Indian/Native Alaskan 1% Hispanic-Other 2 11% 11% Program Type Level of Care Type % Asian 1% Hisp-Puerto Rican 5% 10% Addiction Black/African American 17% Hispanic-Cuban 0% Outpatient 19 100.0% Multiple Races 1% Hispanic-Mexican 1% Hawaiian/Other Pacific Islander 0% Unknown 15% Unique Clients | State Avg ▲ > 10% Over State Avg > 10% Under State Avg

Survey Data Not Available

420 Post Road SA OP 790200

Positive Directions

Addiction - Outpatient - Standard Outpatient

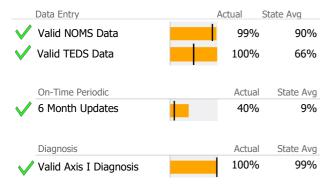
Connecticut Dept of Mental Health and Addiction Services Program Quality Dashboard

Reporting Period: July 2023 - June 2024 (Data as of Sep 10, 2024)

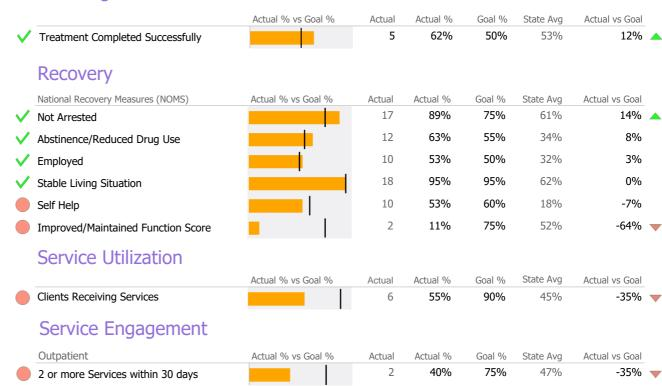
Program Activity

Measure	Actual	1 Yr Ago	Variance %	
Unique Clients	19	28	-32%	•
Admits	5	5	0%	
Discharges	8	15	-47% ▼	•
Service Hours	139	294	-53% 🔻	7

Data Submission Quality

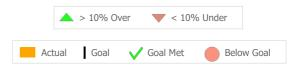


Discharge Outcomes



Data Submitted to DMHAS by Month





^{*} State Avg based on 104 Active Standard Outpatient Programs