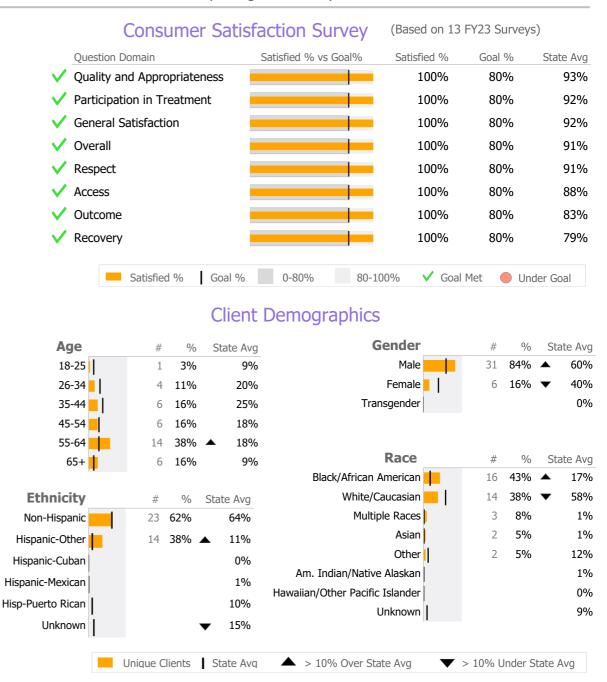
Connecticut Dept of Mental Health and Addiction Services
Provider Quality Dashboard

Reporting Period: July 2023 - June 2024 (Data as of Sep 10, 2024)

Provider Activity Monthly Trend Measure Actual 1 Yr Ago Variance % **Unique Clients** 37 44 **-16%** ▼ Admits 10 15 -33% ▼ **-25%** ▼ **Discharges** 12 16 Service Hours 194 264 **-26%** ▼ Bed Days -10% 1,969 2,195 ▲ > 10% Over 1 Yr Ago ▼ > 10% Under 1Yr Ago Clients by Level of Care Program Type Level of Care Type % **Mental Health** Case Management 23 62.2% **Residential Services** 14 37.8%



ODFC 0285

Pacific House (formerly Shelter for the Homeless)

Mental Health - Case Management - Supportive Housing - Scattered Site

Connecticut Dept of Mental Health and Addiction Services Program Quality Dashboard

Reporting Period: July 2023 - June 2024 (Data as of Sep 10, 2024)

Program Activity

Measure	Actual	1 Yr Ago	Variance %	
Unique Clients	21	24	-13%	•
Admits	-	3	-100%	•
Discharges	-	3	-100%	•
Service Hours	12	83	-85%	•

Recovery

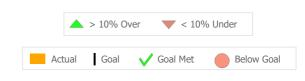
	National Recovery Measures (NOMS)	Actual % vs Goal %	Actual	Actual %	Goal %	State Avg	Actual vs Goal
V	Stable Living Situation		19	90%	85%	85%	5%
	Service Utilization						
		Actual % vs Goal %	Actual	Actual %	Goal %	State Avg	Actual vs Goal
./	Clients Receiving Services		19	90%	90%	95%	0%

Data Submission Quality

Data Entry	Actual S	State Avg
Valid NOMS Data	91%	98%
On-Time Periodic	Actual	State Avg
6 Month Updates	0%	82%

Data Submitted to DMHAS by Month





* State Avg based on 118 Active Supportive Housing – Scattered Site Programs

ODFC 0324

Pacific House (formerly Shelter for the Homeless)

Mental Health - Case Management - Supportive Housing - Scattered Site

Connecticut Dept of Mental Health and Addiction Services
Program Quality Dashboard

Goal %

State Avg

Actual vs Goal

Reporting Period: July 2023 - June 2024 (Data as of Sep 10, 2024)

Actual %

Program Activity

Measure	Actual	1 Yr Ago	Variance %
Unique Clients	2	2	0%
Admits	-	-	
Discharges	-	-	
Service Hours		6	-93% ▼

Recovery

National Recovery Measures (NOMS)

Stable Living Situation		0	0%	85%	85%	-85%
Service Utilization						
	Actual % vs Goal %	Actual	Actual %	Goal %	State Avg	Actual vs Goal
✓ Clients Receiving Services		2	100%	90%	95%	10%

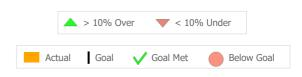
Actual % vs Goal %

Data Submission Quality

Data Entry	Actual State Avg
Valid NOMS Data	N/A 98%
On-Time Periodic	Actual State Avg
6 Month Updates	0% 82%

Data Submitted to DMHAS by Month





^{*} State Avg based on 118 Active Supportive Housing – Scattered Site Programs

Parkview South

Pacific House (formerly Shelter for the Homeless)
Mental Health - Residential Services - Transitional

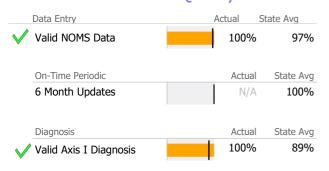
Connecticut Dept of Mental Health and Addiction Services Program Quality Dashboard

Reporting Period: July 2023 - June 2024 (Data as of Sep 10, 2024)

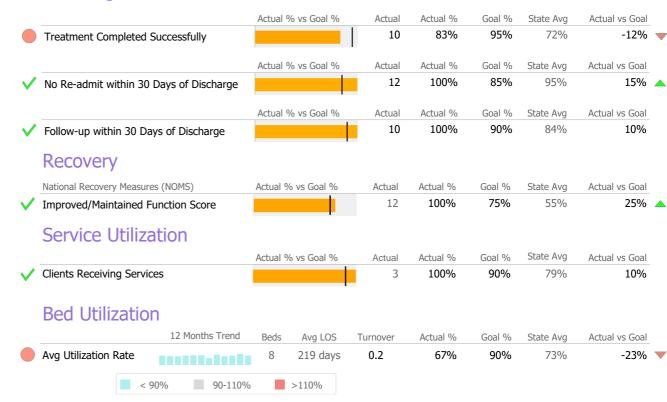
Program Activity

Measure	Actual	1 Yr Ago	Variance %	
Unique Clients	14	18	-22%	•
Admits	10	12	-17%	•
Discharges	12	13	-8%	
Service Hours	182	175	4%	
Bed Days	1,969	2,195	-10%	

Data Submission Quality

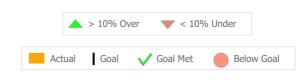


Discharge Outcomes



Data Submitted to DMHAS by Month





^{*} State Avg based on 8 Active Transitional Programs