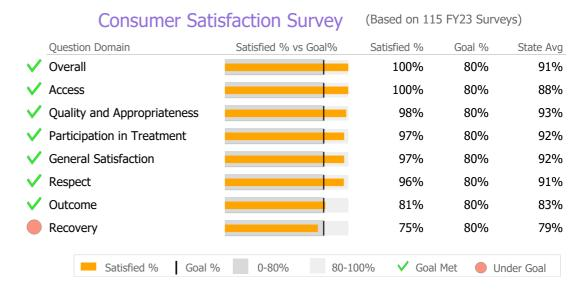
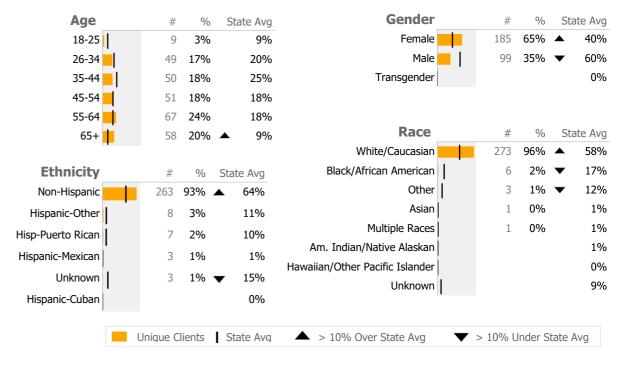
Reporting Period: July 2023 - June 2024 (Data as of Sep 10, 2024)

#### **Provider Activity** Monthly Trend Measure Actual 1 Yr Ago Variance % **Unique Clients** 284 291 -2% Admits 20 20 0% 16 **-41%** ▼ **Discharges** 27 Service Hours 1,258 1,194 5% ▼ > 10% Under 1Yr Ago ▲ > 10% Over 1 Yr Ago Clients by Level of Care Program Type Level of Care Type % **Mental Health** Outpatient 284 100.0%



## Client Demographics



### 23 Poplar St. OP Clin 515-210

New Milford Hospital

Mental Health - Outpatient - Standard Outpatient

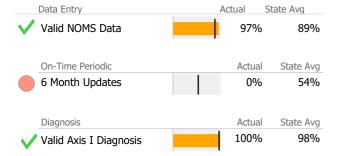
Connecticut Dept of Mental Health and Addiction Services Program Quality Dashboard

Reporting Period: July 2023 - June 2024 (Data as of Sep 10, 2024)

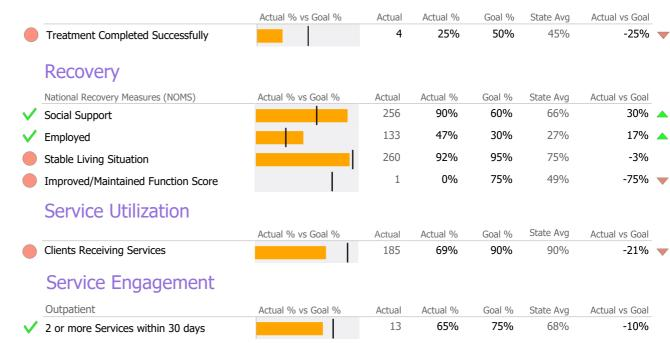
# **Program Activity**

Measure	Actual	1 Yr Ago	Variance %	
Unique Clients	284	291	-2%	
Admits	20	20	0%	
Discharges	16	27	-41%	•
Service Hours	1,258	1,194	5%	

# **Data Submission Quality**

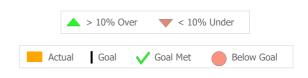


# **Discharge Outcomes**









<sup>\*</sup> State Avg based on 79 Active Standard Outpatient Programs