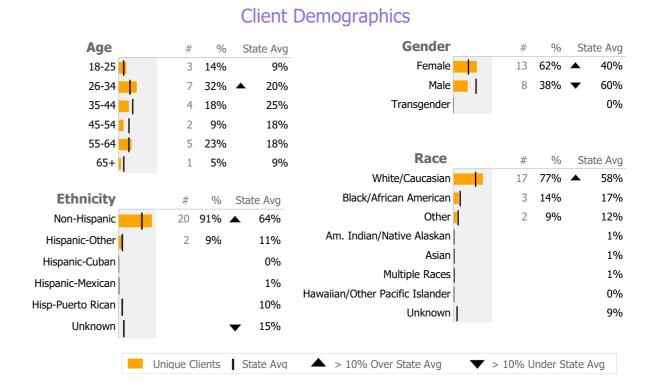
Reporting Period: July 2023 - June 2024 (Data as of Sep 10, 2024)

Provider Activity Monthly Trend Measure Actual 1 Yr Ago Variance % **Unique Clients** 22 16 38% 🔺 27% 🔺 19 15 Admits Discharges 19 13 46% 🔺 Service Hours **Bed Days** 799 959 **-17%** ▼ ▲ > 10% Over 1 Yr Ago ▼ > 10% Under 1Yr Ago Clients by Level of Care Program Type Level of Care Type % **Mental Health Inpatient Services** 22 100.0%



Survey Data Not Available

Intermediate Care Contract

Natchaug Hospital

Mental Health - Inpatient Services - Acute Pyschiatric - Intermediate

Connecticut Dept of Mental Health and Addiction Services Program Quality Dashboard

Reporting Period: July 2023 - June 2024 (Data as of Sep 10, 2024)

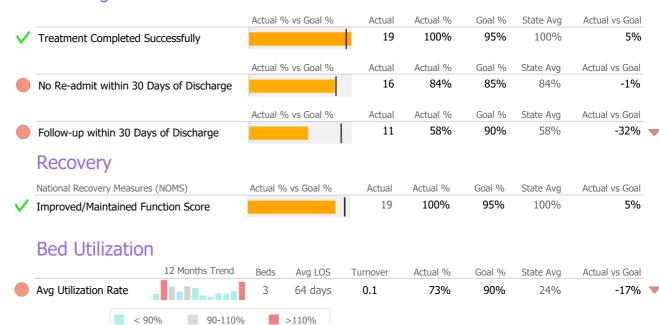
Program Activity

Measure	Actual	1 Yr Ago	Variance %	
Unique Clients	22	16	38%	•
Admits	19	15	27%	•
Discharges	19	13	46%	•
Bed Days	799	959	-17%	•

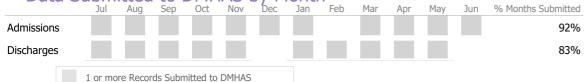
Data Submission Quality

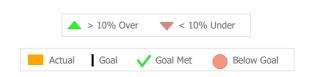
Data Entry	Actual	Actual State Avg		
Valid NOMS Data	N/A	NaN		
On-Time Periodic	Actua	I State Avg		
6 Month Updates	N/A	N/A		
Diagnosis	Actua	l State Avg		
✓ Valid Axis I Diagnosis	100%			

Discharge Outcomes



Data Submitted to DMHAS by Month





^{*} State Avg based on 1 Active Acute Pyschiatric - Intermediate Programs