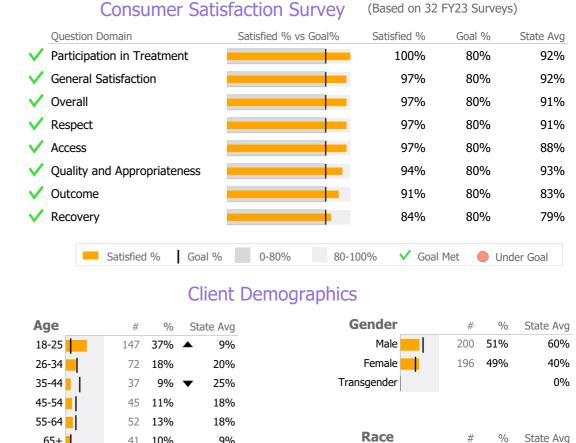
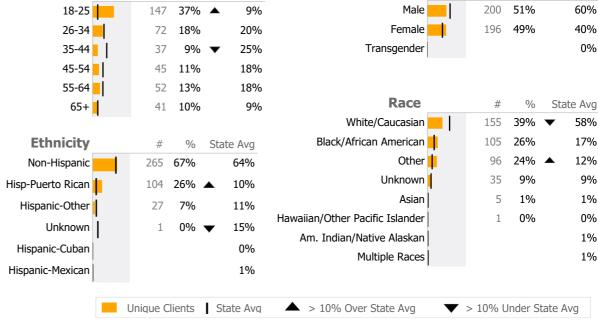
Reporting Period: July 2023 - June 2024 (Data as of Sep 10, 2024)

#### **Provider Activity** Monthly Trend Measure Actual 1 Yr Ago Variance % **Unique Clients** 397 364 9% Admits 106 123 **-14%** ▼ Discharges 86% 🔺 121 65 80% 🔺 Service Hours 608 338 **Bed Days** 7,943 15% 🔺 9,164 ▲ > 10% Over 1 Yr Ago ▼ > 10% Under 1Yr Ago Clients by Level of Care Level of Care Type Program Type % **Mental Health** Outpatient 358 89.7% **Residential Services** 41 10.3%





#### Eli's Retreat 610242

Hartford Hospital

Mental Health - Residential Services - MH Intensive Res. Rehabilitation

Connecticut Dept of Mental Health and Addiction Services Program Quality Dashboard

Reporting Period: July 2023 - June 2024 (Data as of Sep 10, 2024)

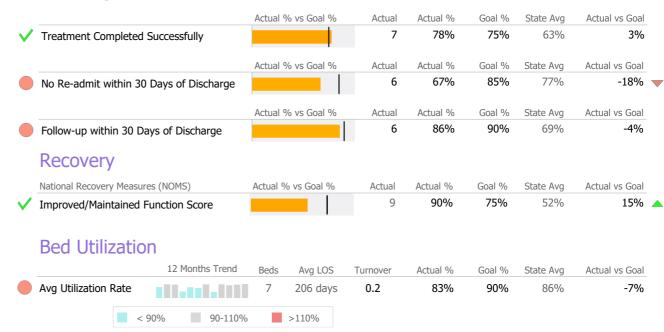
### **Program Activity**

Measure	Actual	1 Yr Ago	Variance %	
Unique Clients	16	15	7%	
Admits	12	8	50%	•
Discharges	9	11	-18%	•
Bed Davs	2,138	1,677	27%	•

## **Data Submission Quality**

Data Entry	Ac	ctual S	State Avg
Valid NOMS Data		N/A	95%
On-Time Periodic		Actual	State Avg
6 Month Updates		0%	83%
Diagnosis		Actual	State Avg
✓ Valid Axis I Diagnosis		100%	94%

### Discharge Outcomes









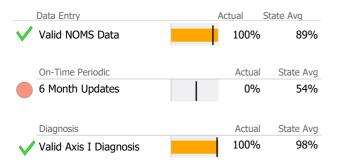
<sup>\*</sup> State Avg based on 38 Active MH Intensive Res. Rehabilitation Programs

Reporting Period: July 2023 - June 2024 (Data as of Sep 10, 2024)

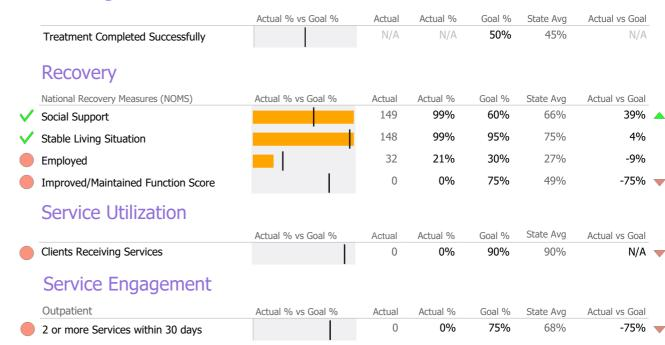
# **Program Activity**

Measure	Actual	1 Yr Ago	Variance %	
Unique Clients	150	151	-1%	
Admits	-	11	-100%	•
Discharges	-	1	-100%	•
Service Hours	_	-		

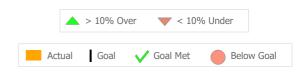
## **Data Submission Quality**



### Discharge Outcomes







<sup>\*</sup> State Avg based on 79 Active Standard Outpatient Programs

Reporting Period: July 2023 - June 2024 (Data as of Sep 10, 2024)

### **Program Activity**


Measure	Actual	1 Yr Ago	Variance %	
Unique Clients	153	127	20%	•
Admits	53	64	-17%	•
Discharges	83	23	261%	•
Service Hours	608	338	80%	•

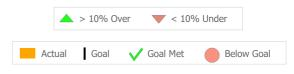
### **Data Submission Quality**

Data Entry	Actual	State Avg
✓ Valid NOMS Data	100%	% 89%
On-Time Periodic	Actu	al State Avg
6 Month Updates	90%	% 54%

#### Discharge Outcomes







<sup>\*</sup> State Avg based on 79 Active Standard Outpatient Programs

#### Schizophrenia Rehab. Program

Hartford Hospital

Mental Health - Outpatient - Standard Outpatient

### Connecticut Dept of Mental Health and Addiction Services Program Quality Dashboard

Reporting Period: July 2023 - June 2024 (Data as of Sep 10, 2024)

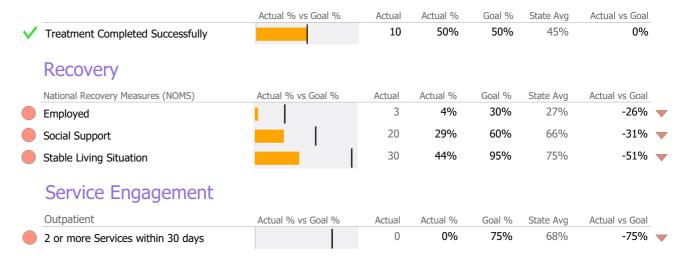
### **Program Activity**

Measure	Actual	1 Yr Ago	Variance %	
Unique Clients	59	48	23%	•
Admits	30	23	30%	•
Discharges	20	14	43%	•

## **Data Submission Quality**

Data Entry	Actual	State Avg
✓ Valid NOMS Data	99%	89%
On-Time Periodic	Actual	State Avg
6 Month Updates	0%	54%

#### Discharge Outcomes







<sup>\*</sup> State Avg based on 79 Active Standard Outpatient Programs

Mental Health - Residential Services - MH Intensive Res. Rehabilitation

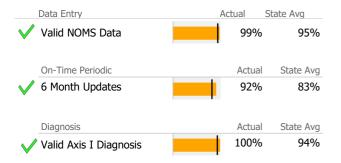
Connecticut Dept of Mental Health and Addiction Services
Program Quality Dashboard

Reporting Period: July 2023 - June 2024 (Data as of Sep 10, 2024)

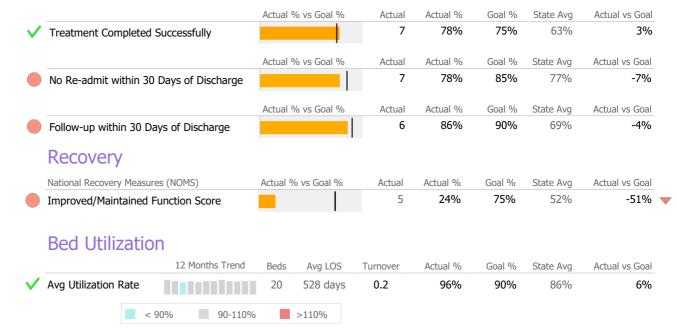
# **Program Activity**

Measure	Actual	1 Yr Ago	Variance %	
Unique Clients	30	34	-12%	$\blacksquare$
Admits	11	17	-35%	•
Discharges	9	16	-44%	•
Bed Days	7,026	6,266	12%	•

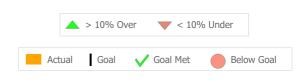
### **Data Submission Quality**



#### Discharge Outcomes







<sup>\*</sup> State Avg based on 38 Active MH Intensive Res. Rehabilitation Programs