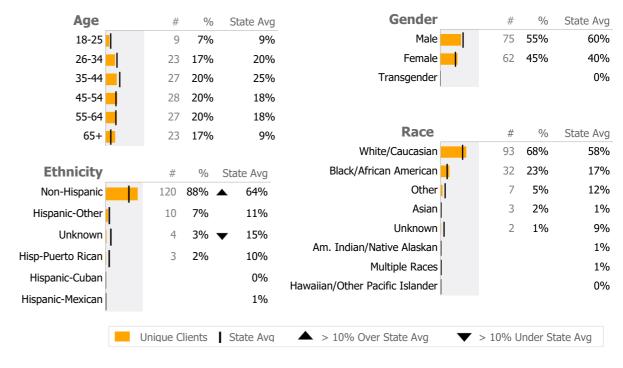
Reporting Period: July 2023 - June 2024 (Data as of Sep 10, 2024)

Provider Activity Monthly Trend Measure Actual 1 Yr Ago Variance % **Unique Clients** 137 136 1% Admits 18 17 6% 33% 🔺 Discharges 20 15 Service Hours 4,437 4,024 10% ▼ > 10% Under 1Yr Ago ▲ > 10% Over 1 Yr Ago Clients by Level of Care Program Type Level of Care Type % **Mental Health** Case Management 137 100.0%



Client Demographics



Melissa's Project - Region 2 - 524301

Guardian Ad Litem

Mental Health - Case Management - Standard Case Management

Connecticut Dept of Mental Health and Addiction Services Program Quality Dashboard

Reporting Period: July 2023 - June 2024 (Data as of Sep 10, 2024)

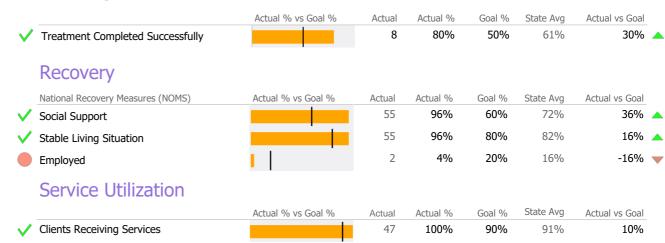
Program Activity

Measure	Actual	1 Yr Ago	Variance %	
Unique Clients	57	58	-2%	
Admits	7	10	-30%	•
Discharges	10	8	25%	•
Service Hours	1,406	1,395	1%	

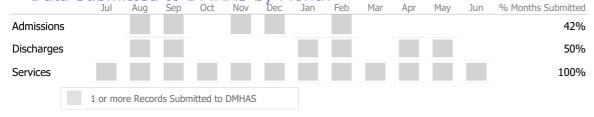
Data Submission Quality

Data Entry	Actual	State Avg	
✓ Valid NOMS Data	100%	94%	
On-Time Periodic	Actual	State Avg	
√ 6 Month Updates	100%	72%	

Discharge Outcomes



Data Submitted to DMHAS by Month





^{*} State Avg based on 25 Active Standard Case Management Programs

Reporting Period: July 2023 - June 2024 (Data as of Sep 10, 2024)

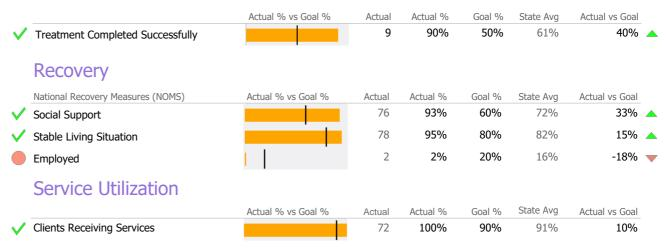
Program Activity

Measure	Actual	1 Yr Ago	Variance %	
Unique Clients	81	78	4%	
Admits	11	7	57%	•
Discharges	10	7	43%	•
Service Hours	3,031	2,629	15%	•

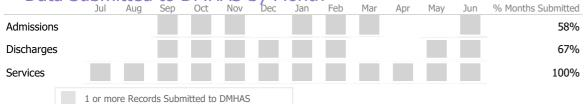
Data Submission Quality

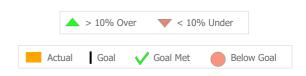
Data Entry	Actual	State Avg
✓ Valid NOMS Data	99%	94%
On-Time Periodic	Actual	State Avg
6 Month Updates	99%	72%

Discharge Outcomes



Data Submitted to DMHAS by Month





^{*} State Avg based on 25 Active Standard Case Management Programs