#### **Cornell Scott-Hill Health Corporation** New Haven, CT

Connecticut Dept of Mental Health and Addiction Services Provider Quality Dashboard

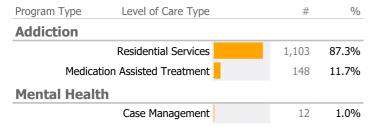
Reporting Period: July 2023 - June 2024 (Data as of Sep 10, 2024)



▲ > 10% Over 1 Yr Ago

 $\checkmark$  > 10% Under 1Yr Ago

#### Clients by Level of Care



#### **Consumer Satisfaction Survey** (Based on 293 FY23 Surveys) **Question Domain** Satisfied % vs Goal% Satisfied % Goal % State Avg Overall 95% $\checkmark$ 80% 91% Respect 94% 80% 91% $\checkmark$ $\checkmark$ General Satisfaction 94% 80% 92% Participation in Treatment 94% 80% 92% $\checkmark$ ✓ Quality and Appropriateness 92% 80% 93% ✓ Access 88% 90% 80% V Outcome 87% 80% 83% Recovery 80% 79% 81% Satisfied % Goal % 0-80% 80-100% ✓ Goal Met Under Goal

#### **Client Demographics**

Age		#	%	State Avg	Gender	#	%	State Avg
18-25		32	3%	9%	Male 🗾	900	71%	▲ 60%
26-34		289	23%	20%	Female <mark>—</mark>	360	29%	▼ 40%
35-44	<b>.</b>	380	30%	25%	Transgender			0%
45-54	1	285	23%	18%				
55-64		233	18%	18%				
65+		43	3%	9%	Race	#	%	State Avg
					White/Caucasian	836	66%	58%
Ethnicity		#	%	State Avg	Black/African American	242	19%	17%
Non-Hispanic		1,031	82%	▲ 64%	Other	171	14%	12%
Hisp-Puerto Rican		153	12%	10%	Unknown	9	1%	9%
Hispanic-Other		65	5%	11%	Am. Indian/Native Alaskan	2	0%	1%
Unknown	1	13	1%	▼ 15%	Multiple Races	2	0%	1%
	I	10	170		Asian			1%
Hispanic-Cuban				0%	Hawaiian/Other Pacific Islander			0%
Hispanic-Mexican				1%	I I			
,								
		Unique C	lients	State Avg	▲ > 10% Over State Avg	> 10% U	Inder St	ate Avg

Variances in data may be indicative of operational adjustments related to the pandemic.

#### MAT - Naltrexone - Ansonia

Cornell Scott-Hill Health Corporation Addiction - Medication Assisted Treatment - Naltrexone

# **Program Activity**

Measure	Actual	1 Yr Ago	Variance %	
Unique Clients	2	3	-33%	▼
Admits	-	-		
Discharges	-	1	-100%	▼

# Data Submission Quality

Data Entry	Actual	State Avg
Valid NOMS Data	N/A	99%
Valid TEDS Data	N/A	92%
On-Time Periodic	Actua	I State Avg
6 Month Updates	0%	b 17%
Diagnosis	Actua	l State Avg
Valid Axis I Diagnosis	100%	b 100%

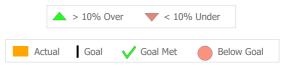
## Discharge Outcomes

 $\checkmark$ 

	Actual % vs Goal %	Actual	Actual %	Goal %	State Avg	Actual vs Goal
Treatment Completed Successfully		N/A	N/A	50%	43%	N/A
Recovery						
National Recovery Measures (NOMS)	Actual % vs Goal %	Actual	Actual %	Goal %	State Avg	Actual vs Goal
Abstinence/Reduced Drug Use		2	100%	55%	45%	45% 🔺
Not Arrested		2	100%	75%	71%	25% 🔺
Stable Living Situation		2	100%	95%	62%	5%
Employed		1	50%	50%	38%	0%
Self Help		1	50%	60%	45%	-10%
Improved/Maintained Function Score		0	0%	75%	32%	-75% 🔻

# Data Submitted to DMHAS by Month





\* State Avg based on 6 Active Naltrexone Programs

#### SCRC Residential Detox 986600

Cornell Scott-Hill Health Corporation Addiction - Residential Services - Medically Monitored Detox 3.7D Connecticut Dept of Mental Health and Addiction Services Program Quality Dashboard

Reporting Period: July 2023 - June 2024 (Data as of Sep 10, 2024)

### **Program Activity**

Measure	Actual	1 Yr Ago	Variance %
Unique Clients	1,103	1,200	-8%
Admits	1,629	1,770	-8%
Discharges	1,626	1,769	-8%
Bed Days	6,895	6,546	5%

# Data Submission Quality

Data Entry	Actual	State Avg
Valid NOMS Data	100%	88%
Valid TEDS Data	100%	98%
On-Time Periodic	Actual	State Avg
6 Month Updates	N/A	N/A
Diagnosis	Actual	State Avg
Valid Axis I Diagnosis	100%	99%

#### **Discharge Outcomes**

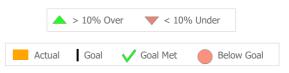


#### Bed Utilization

		12	Months Trend	Beds	Avg LOS	Turnover	Actual %	Goal %	State Avg	Actual vs Goal	
Avg Utilization F	Rate			24	4 days	0.0	78%	90%	82%	-12%	
	< 9	90%	90-110%		>110%						

#### Data Submitted to DMHAS by Month





\* State Avg based on 6 Active Medically Monitored Detox 3.7D Programs

Reporting Period: July 2023 - June 2024 (Data as of Sep 10, 2024)

# **Program Activity**

Measure	Actual	1 Yr Ago	Variance %	
Unique Clients	146	170	-14%	▼
Admits	23	53	-57%	▼
Discharges	40	49	-18%	•
Service Hours	908	1,116	-19%	•

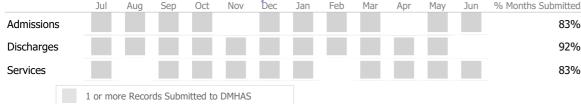
# **Data Submission Quality**

Data Entry	Actual	State Avg
Valid NOMS Data	99%	6 97%
Valid TEDS Data	100%	64%
	•	
On-Time Periodic	Actua	al State Avg
V 6 Month Updates	100%	6 39%
Diagnosis	Actua	al State Avg
Valid Axis I Diagnosis	100%	% 100%

# **Discharge Outcomes**

		Actual % vs Goal %	Actual	Actual %	Goal %	State Avg	Actual vs Goal	
$\checkmark$	Treatment Completed Successfully		27	68%	50%	50%	18%	
	Recovery							
	National Recovery Measures (NOMS)	Actual % vs Goal %	Actual	Actual %	Goal %	State Avg	Actual vs Goal	
$\checkmark$	Abstinence/Reduced Drug Use		138	94%	55%	55%	39%	
$\checkmark$	Not Arrested		146	99%	75%	72%	24%	
$\checkmark$	Employed		87	59%	50%	30%	9%	
$\checkmark$	Stable Living Situation		144	98%	95%	66%	3%	
	Self Help		31	21%	60%	25%	-39%	
	Improved/Maintained Function Score		26	19%	75%	36%	-56%	▼
	Service Utilization							
		Actual % vs Goal %	Actual	Actual %	Goal %	State Avg	Actual vs Goal	
$\checkmark$	Clients Receiving Services		106	99%	90%	59%	9%	

#### Data Submitted to DMHAS by Month





\* State Avg based on 19 Active Buprenorphine Maintenance Programs