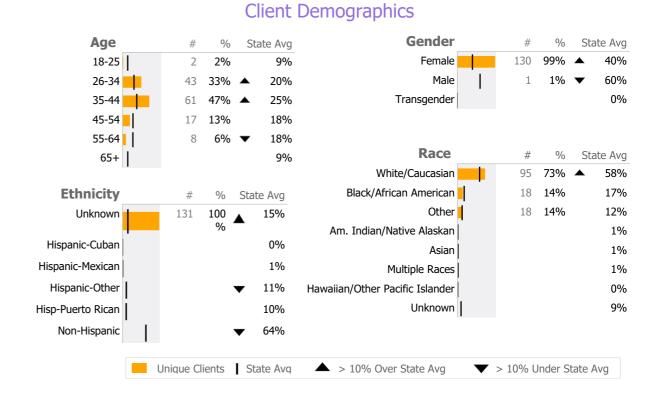
Reporting Period: July 2023 - June 2024 (Data as of Sep 10, 2024)

#### **Provider Activity** Monthly Trend Measure Actual 1 Yr Ago Variance % **Unique Clients** 131 6450% 12800% Admits 129 Discharges 15 Service Hours ▼ > 10% Under 1Yr Ago ▲ > 10% Over 1 Yr Ago Clients by Level of Care Program Type Level of Care Type % Addiction Medication Assisted Treatment 131 100.0%



### Survey Data Not Available

#### **York Methadone Program**

Connecticut Dept of Correction

Addiction - Medication Assisted Treatment - Methadone Maintenance

Connecticut Dept of Mental Health and Addiction Services Program Quality Dashboard

Reporting Period: July 2023 - June 2024 (Data as of Sep 10, 2024)

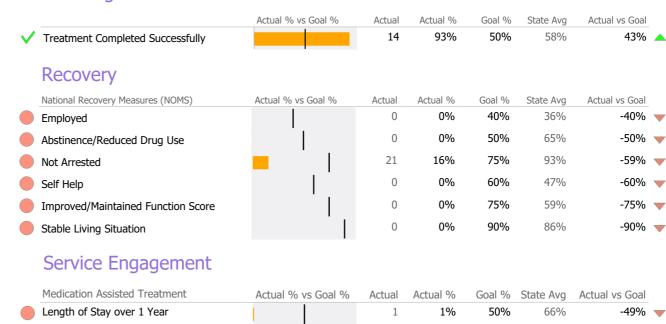
## **Program Activity**

Measure	Actual	1 Yr Ago	Variance %		
Unique Clients	131	2	6450%	•	
Admits	129	1	12800%	•	
Discharges	15	_			

# **Data Submission Quality**

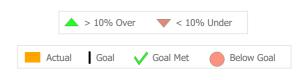
_	,	
	Actual	State Avg
	61%	98%
	0%	98%
	Actua	State Avg
	67%	77%
	Actua	State Avg
	0%	99%
		61%   0%   Actua   67%   Actua

#### Discharge Outcomes



Data Submitted to DMHAS by Month





<sup>\*</sup> State Avg based on 38 Active Methadone Maintenance Programs