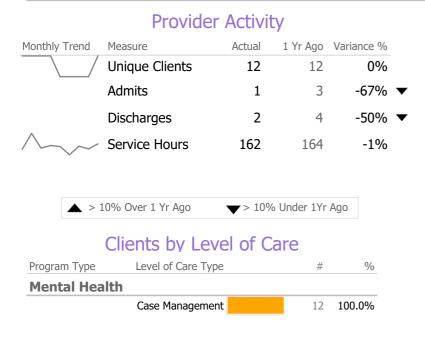
Reporting Period: July 2023 - March 2024 (Data as of Jun 10, 2024)



Client Demographics

Age		#	%	Sta	ate Avg	Gender		#	%	State	e Avg
18-25					9%	Female		9	90%		40%
26-34	i I	1	10%		20%	Male		1	10%	▼	59%
35-44		4	40%		25%	Transgender					0%
45-54	Í	1	10%		18%						
55-64		3	30%		19%						
65+		1	10%		10%	Race		#	%	Stat	e Avg
						White/Caucasian		7	58%		59%
Ethnicity		#	%	Stat	e Avg	Multiple Races		3	25%		1%
Hispanic-Other		10	83%		10%	Other 🛔		2	17%		12%
Unknown	i	2	17%		14%	Am. Indian/Native Alaskan					1%
Hispanic-Cuban	1				0%	Asian					1%
Hispanic-Mexican					1%	Black/African American				▼	17%
						Hawaiian/Other Pacific Islander					0%
Hisp-Puerto Rican					10%	Unknown					9%
Non-Hispanic				▼	64%						
		Unique C	lients	Sta	ate Avg	> 10% Over State Avg	▼ >	> 10% U	nder Si	tate Av	/q

Survey Data Not Available

Brookside Commons

Association of Religious Communities Mental Health - Case Management - Supportive Housing – Scattered Site Connecticut Dept of Mental Health and Addiction Services

Program Quality Dashboard

Reporting Period: July 2023 - March 2024 (Data as of Jun 10, 2024)

Program Activity

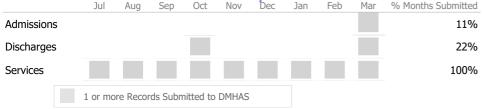
Measure	Actual	1 Yr Ago	Variance %	
Unique Clients	12	12	0%	
Admits	1	3	-67%	•
Discharges	2	4	-50%	▼
Service Hours	162	164	-1%	

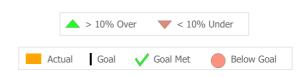
Data Submission Quality



Recovery National Recovery Measures (NOMS) Actual % vs Goal % Actual Actual % Goal % State Avg Actual vs Goal 11 92% 85% 86% 7% Stable Living Situation \checkmark Service Utilization Actual % vs Goal % Goal % State Avg Actual vs Goal Actual Actual % **Clients Receiving Services** 10 100% 90% 94% 10%

Data Submitted to DMHAS by Month





* State Avg based on 118 Active Supportive Housing – Scattered Site Programs

Variances in data may be indicative of operational adjustments related to the pandemic.