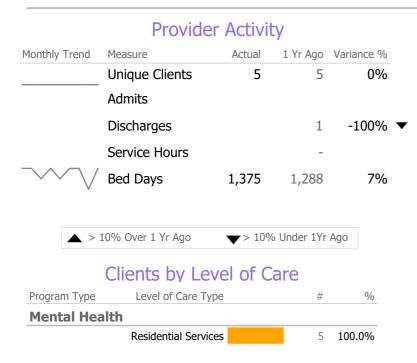
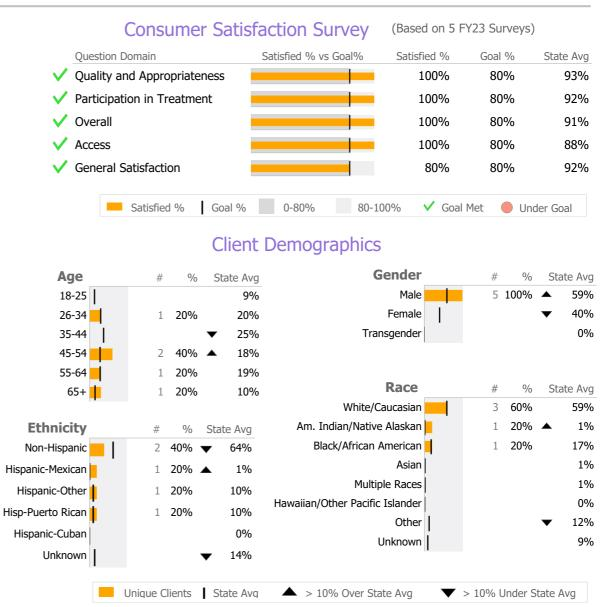
Connecticut Dept of Mental Health and Addiction Services
Provider Quality Dashboard

Reporting Period: July 2023 - March 2024 (Data as of Jun 10, 2024)





Homes for the Brave

Applied Behavioral Rehabilitation Institute Mental Health - Residential Services - Supervised Apartments Connecticut Dept of Mental Health and Addiction Services Program Quality Dashboard

Reporting Period: July 2023 - March 2024 (Data as of Jun 10, 2024)

Program Activity

Measure	Actual	1 Yr Ago	Variance %	
Unique Clients	5	5	0%	
Admits	-	-		
Discharges	-	1	-100% 🔻	
Bed Days	1,375	1,288	7%	

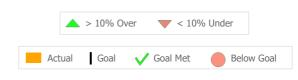
Data Submission Quality

Data Entry	Actual	State Avg
Valid NOMS Data	N/A	89%
On-Time Periodic	Actua	l State Avg
6 Month Updates	0%	89%
Diagnosis	Actua	l State Avg
✓ Valid Axis I Diagnosis	100%	98%

Discharge Outcomes

		Actual % vs Goal %	Actual	Actual %	Goal %	State Avg	Actual vs Goal
	Treatment Completed Successfully		N/A	N/A	60%	66%	N/A
		•					
		Actual % vs Goal %	Actual	Actual %	Goal %	State Avg	Actual vs Goal
	Follow-up within 30 Days of Discharge		N/A	N/A	90%	83%	N/A
	Recovery						
	National Recovery Measures (NOMS)	Actual % vs Goal %	Actual	Actual %	Goal %	State Avg	Actual vs Goal
	Employed		0	0%	25%	13%	-25%
	Social Support		1	20%	60%	86%	-40%
	Improved/Maintained Function Score		0	0%	95%	63%	-95%
	Stable Living Situation		0	0%	95%	95%	-95%
	Bed Utilization						
	12 Months Trend	Beds Avg LOS	Turnover	Actual %	Goal %	State Avg	Actual vs Goal
V	Avg Utilization Rate	5 927 days	0.3	100%	90%	90%	10%
	< 90% 90-110%	>110%					





^{*} State Avg based on 83 Active Supervised Apartments Programs