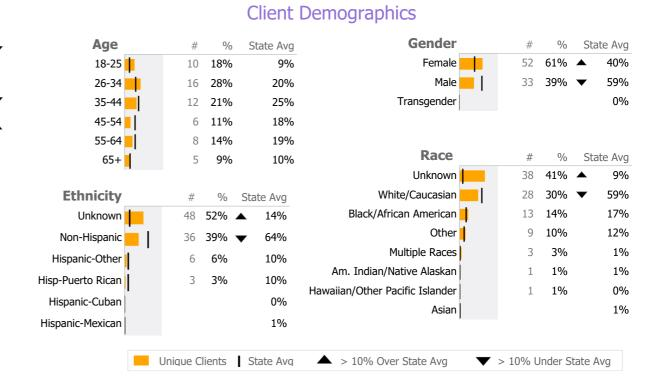
Reporting Period: July 2023 - March 2024 (Data as of Jun 10, 2024)

Provider Activity Monthly Trend Measure Actual 1 Yr Ago Variance % **Unique Clients** 93 119 **-22%** ▼ -7% Admits 39 Discharges 32 **-51%** ▼ 65 Service Hours 27% 🔺 1,445 1,135 ▼ > 10% Under 1Yr Ago ▲ > 10% Over 1 Yr Ago Clients by Level of Care Program Type Level of Care Type % **Mental Health** Recovery Support 93 100.0%



Survey Data Not Available

Olmstead Program

Advocacy Unlimited

Mental Health - Recovery Support - Other

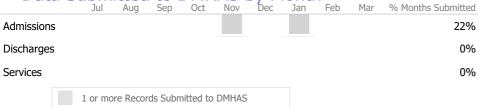
Connecticut Dept of Mental Health and Addiction Services Program Quality Dashboard

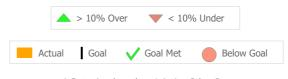
Reporting Period: July 2023 - March 2024 (Data as of Jun 10, 2024)

Program Activity

Measure	Actual	1 Yr Ago	Variance %	
Unique Clients	6	11	-45%	•
Admits	3	4	-25%	•
Discharges	-	6	-100%	•
Service Hours	3	12	-75%	•

Data Submitted to DMHAS by Month





^{*} State Avg based on 1 Active Other Programs

Program Activity

Measure	Actual	1 Yr Ago	Variance %	
Unique Clients	87	109	-20%	•
Admits	36	38	-5%	
Discharges	32	59	-46%	•
Service Hours	1,442	1,123	28%	•

Data Submitted to DMHAS by Month

Jul Aug Sep Oct Nov Dec Jan Feb Mar % Months Submitted

Admissions

Discharges

100%

Services

1 or more Records Submitted to DMHAS

