**Mental Health** 

Connecticut Dept of Mental Health and Addiction Services
Provider Quality Dashboard

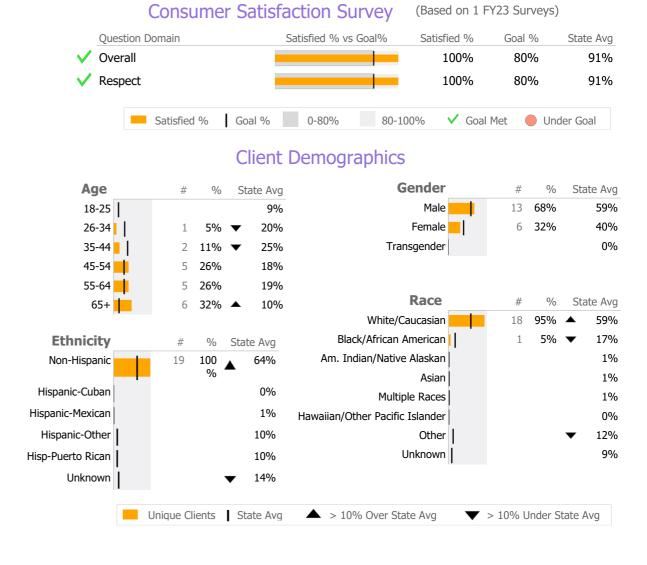
Reporting Period: July 2023 - March 2024 (Data as of Jun 10, 2024)

#### **Provider Activity** Monthly Trend Measure Actual 1 Yr Ago Variance % **Unique Clients** 19 18 6% Admits 1 100% Discharges 1 Service Hours 10 27 **-63%** ▼ ▼ > 10% Under 1Yr Ago ▲ > 10% Over 1 Yr Ago Clients by Level of Care Program Type Level of Care Type # %

19

100.0%

Case Management



### **New Foundations (FFS)**

Windham Regional Community Council

Mental Health - Case Management - Supportive Housing - Scattered Site

Connecticut Dept of Mental Health and Addiction Services Program Quality Dashboard

Reporting Period: July 2023 - March 2024 (Data as of Jun 10, 2024)

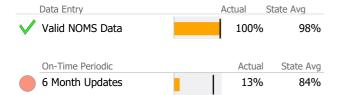
# **Program Activity**

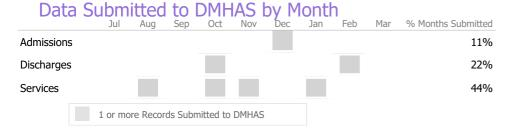
Measure	Actual	1 Yr Ago	Variance %
Unique Clients	19	18	6%
Admits	1	-	
Discharges	2	1	100% 🔺
Service Hours	10	27	-63% <b>▼</b>

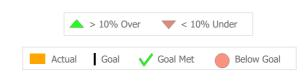
## Recovery

National Recovery Measures (NOMS)	Actual % vs Goal %	Actual	Actual %	Goal %	State Avg	Actual vs Goal	
Stable Living Situation		2	11%	85%	86%	-74%	
Service Utilization							
	Actual % vs Goal %	Actual	Actual %	Goal %	State Avg	Actual vs Goal	
Clients Receiving Services		9	53%	90%	94%	-37%	

# **Data Submission Quality**







\* State Avg based on 118 Active Supportive Housing – Scattered Site Programs