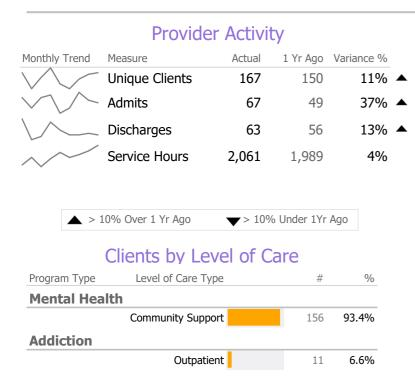
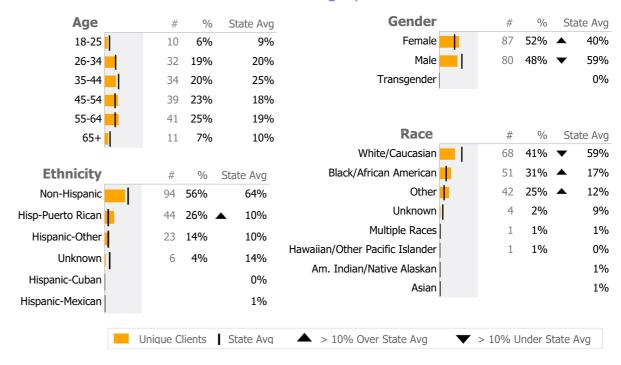
Connecticut Dept of Mental Health and Addiction Services
Provider Quality Dashboard

Reporting Period: July 2023 - March 2024 (Data as of Jun 10, 2024)





# **Client Demographics**



#### 370 Beach Road OP -100210

LifeBridge Community Services (formerly FSW Inc) Addiction - Outpatient - Standard Outpatient

Connecticut Dept of Mental Health and Addiction Services Program Quality Dashboard

Reporting Period: July 2023 - March 2024 (Data as of Jun 10, 2024)

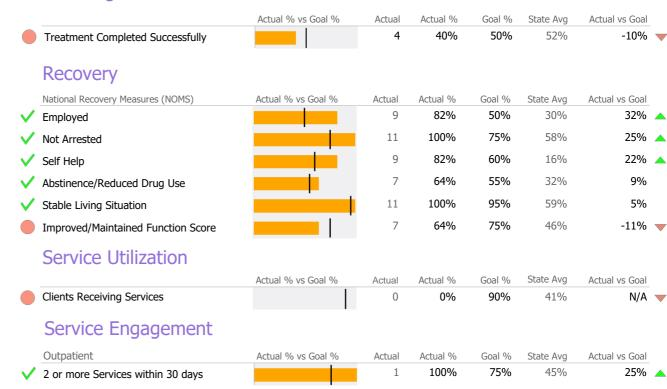
### **Program Activity**

Measure	Actual	1 Yr Ago	Variance %	
Unique Clients	11	26	-58%	lacktriangle
Admits	1	11	-91%	•
Discharges	10	12	-17%	•
Service Hours	44	247	-82%	•

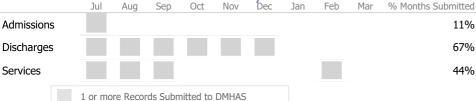
# **Data Submission Quality**

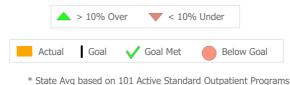
Data Entry		Actual	State Avg	
✓ Valid NOMS Data		100%	89%	
✓ Valid TEDS Data		100%	67%	
	•			
On-Time Periodic		Actual	State Avg	
6 Month Updates		0%	9%	
Diagnosis		Actual	State Avg	
Valid Axis I Diagnosis		100%	99%	

### **Discharge Outcomes**



### Data Submitted to DMHAS by Month





#### **Community Supp Prog107280**

LifeBridge Community Services (formerly FSW Inc)

Mental Health - Community Support - CSP

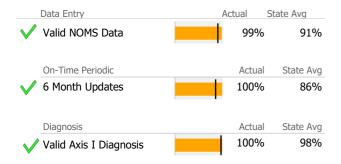
## Connecticut Dept of Mental Health and Addiction Services Program Quality Dashboard

Reporting Period: July 2023 - March 2024 (Data as of Jun 10, 2024)

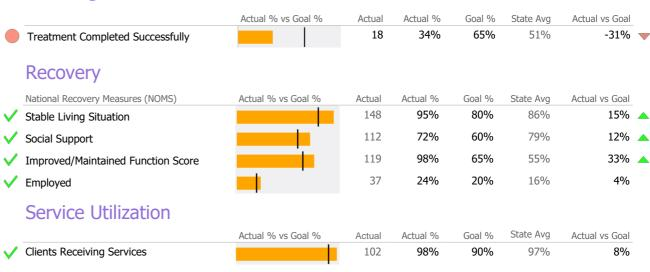
## **Program Activity**

Measure	Actual	1 Yr Ago	Variance %	
Unique Clients	156	125	25%	•
Admits	66	38	74%	•
Discharges	53	44	20%	•
Service Hours	2,016	1,743	16%	•

# **Data Submission Quality**

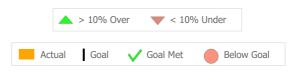


### Discharge Outcomes





1 or more Records Submitted to DMHAS



<sup>\*</sup> State Avg based on 35 Active CSP Programs