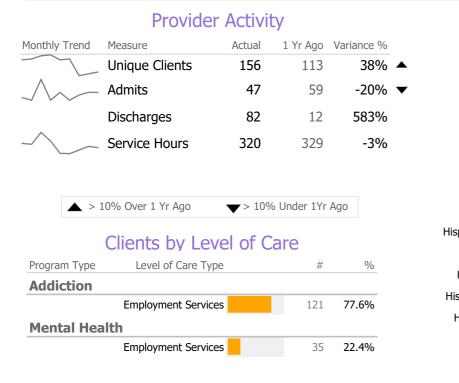
Reporting Period: July 2023 - March 2024 (Data as of Jun 10, 2024)



Client Demographics

Age	#	%	State Avg	Gender	#	%	State Avg
18-25	4	3%	9%	Male	93	60%	59%
26-34	23	15%	20%	Female	63	40%	40%
35-44	38	24%	25%	Transgender			0%
45-54	47	30%	▲ 18%				
55-64	40	26%	19%				
65+	4	3%	10%	Race	#	%	State Avg
				Other	108	69%	▲ 12%
Ethnicity	#	%	State Avg	Black/African American	24	15%	17%
isp-Puerto Rican	108	69%	▲ 10%	White/Caucasian	18	12%	▼ 59%
Non-Hispanic	29	19%	▼ 64%	Unknown	6	4%	9%
Hispanic-Other	15	10%	10%	Am. Indian/Native Alaskan			1%
lispanic-Mexican	2	1%	1%	Asian			1%
•				Multiple Races			1%
Hispanic-Cuban	1	1%	0%	Hawaiian/Other Pacific Islander			0%
Unknown	1	1%	▼ 14%	,			
	Unique C	lients	State Avg	▲ > 10% Over State Avg	> 10% U	Inder St	ate Avg

Survey Data Not Available

SOR-Employment

Hispanic Health Council Addiction - Employment Services - Employment Services

Connecticut Dept of Mental Health and Addiction Services Program Quality Dashboard

Reporting Period: July 2023 - March 2024 (Data as of Jun 10, 2024)

Program Activity

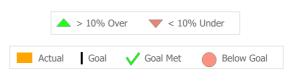
Measure	Actual	1 Yr Ago	Variance %	
Unique Clients	121	74	64%	
Admits	43	31	39%	
Discharges	82	4	1950%	
Service Hours	301	254	19%	

Data Submission Quality

Data Entry	Actual	State Avg
Valid NOMS Data	100%	6 92%
On-Time Periodic	Actua	al State Avg
6 Month Updates	0%	6 59%

	Recovery							
	National Recovery Measures (NOMS)	Actual % vs Goal %	Actual	Actual %	Goal %	State Avg	Actual vs Goal	
\checkmark	Employed		62	51%	35%	30%	16%	
	Service Utilization							
		Actual % vs Goal %	Actual	Actual %	Goal %	State Avg	Actual vs Goal	
\checkmark	Clients Receiving Services		40	100%	90%	88%	10%	

Data Submitted to DMHAS by Month Sep Oct Nov Mar % Months Submitted Jul Aug Dec Jan Feb Admissions 100% Discharges 33% 67% Services 1 or more Records Submitted to DMHAS



* State Avg based on 9 Active Employment Services Programs

Variances in data may be indicative of operational adjustments related to the pandemic.

Recovery

Supported Employment

Hispanic Health Council Mental Health - Employment Services - Employment Services

Connecticut Dept of Mental Health and Addiction Services Program Quality Dashboard

Reporting Period: July 2023 - March 2024 (Data as of Jun 10, 2024)

Program Activity

Measure	Actual	1 Yr Ago	Variance %	
Unique Clients	35	39	-10%	▼
Admits	4	28	-86%	▼
Discharges	-	8	-100%	▼
Service Hours	19	76	-75%	▼

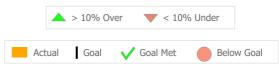
Recovery

, ,						
National Recovery Measures (NOMS)	Actual % vs Goal %	Actual	Actual %	Goal %	State Avg	Actual vs Goal
Employed		11	31%	35%	41%	-4%
Service Utilization						
	Actual % vs Goal %	Actual	Actual %	Goal %	State Avg	Actual vs Goal
Clients Receiving Services		3	9%	90%	95%	-81% 🔻

Data Submission Quality

	Data Entry	Actual S	itate Avg
\checkmark	Valid NOMS Data	95%	93%
	On-Time Periodic	Actual	State Avg
	6 Month Updates	0%	80%





* State Avg based on 37 Active Employment Services Programs

Variances in data may be indicative of operational adjustments related to the pandemic.

Vocational Rehabilitation

Hispanic Health Council Addiction - Employment Services - Employment Services

Connecticut Dept of Mental Health and Addiction Services Program Quality Dashboard

Reporting Period: July 2023 - March 2024 (Data as of Jun 10, 2024)

Program Activity

Measure	Actual	1 Yr Ago	Variance %
Unique Clients	0		
Admits	-	-	
Discharges	-	-	
Service Hours	-	-	

Recovery

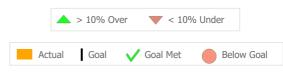
National Recovery Measures (NOMS)	Actual % vs Goal %	Actual	Actual %	Goal %	State Avg	Actual vs Goal	
Employed		N/A	N/A	35%	30%	-35%	▼
Service Utilization							
	Actual % vs Goal %	Actual	Actual %	Goal %	State Avg	Actual vs Goal	
Clients Receiving Services		N/A	N/A	90%	88%	N/A	

Data Submission Quality

Data Entry	A	Actual	State Avg
Valid NOMS Data		N/A	92%
On-Time Periodic		Actual	State Avg
6 Month Updates		N/A	59%

Data Submitted to DMHAS by Month

	Jul	Aug	Sep	Oct	Nov	Dec	Jan	Feb	Mar	% Months Submitted
Admissions										0%
Discharges										0%
	1 or me	ore Reco	rds Subn	nitted to	DMHAS					



* State Avg based on 9 Active Employment Services Programs