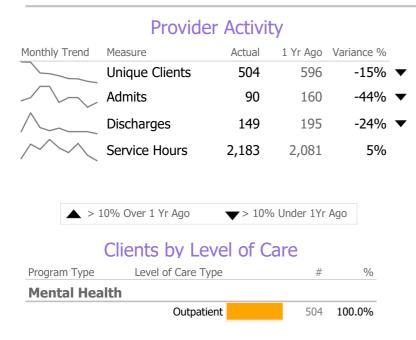
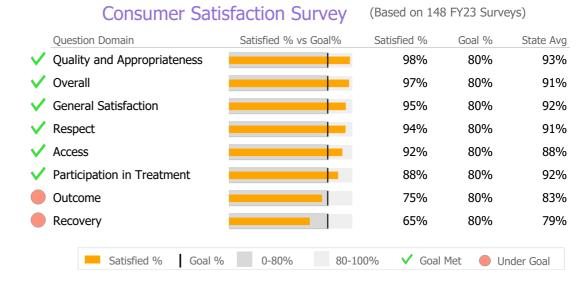
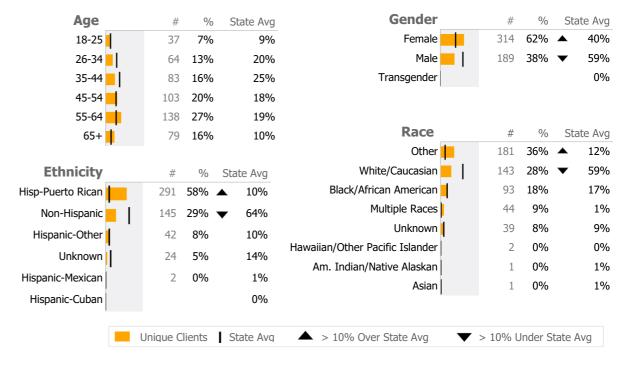
Connecticut Dept of Mental Health and Addiction Services
Provider Quality Dashboard

Reporting Period: July 2023 - March 2024 (Data as of Jun 10, 2024)





Client Demographics



Mental Health Outpatient608210

Hartford Behavioral Health

Mental Health - Outpatient - Standard Outpatient

Connecticut Dept of Mental Health and Addiction Services Program Quality Dashboard

Reporting Period: July 2023 - March 2024 (Data as of Jun 10, 2024)

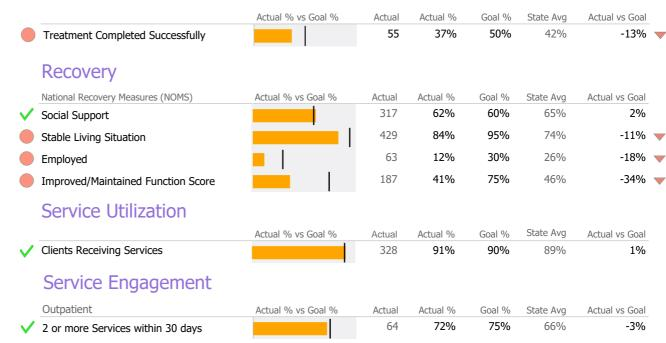
Program Activity

Measure	Actual	1 Yr Ago	Variance %	
Unique Clients	504	596	-15%	lacktriangle
Admits	90	160	-44%	•
Discharges	149	195	-24%	•
Service Hours	2.183	2.081	5%	


Data Submission Quality

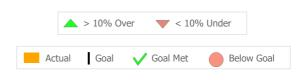
Data Entry	Actual	State Avg
Valid NOMS Data	81%	89%
On-Time Periodic	Actual	State Avg
6 Month Updates	48%	54%
Diagnosis	Actual	State Avg
✓ Valid Axis I Diagnosis	100%	98%

Discharge Outcomes



Data Submitted to DMHAS by Month





^{*} State Avg based on 77 Active Standard Outpatient Programs