Reporting Period: July 2023 - March 2024 (Data as of Jun 10, 2024)

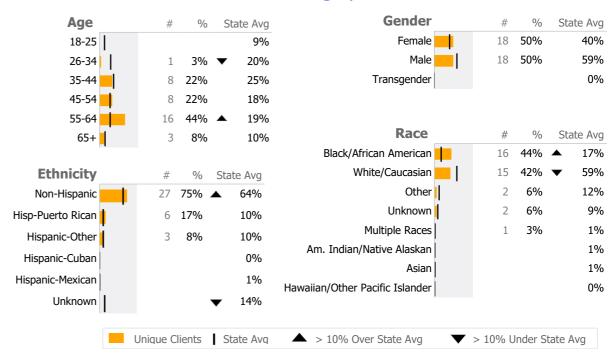
#### **Provider Activity** Monthly Trend Measure Actual 1 Yr Ago Variance % **Unique Clients** 36 38 -5% 9 **-100%** ▼ Admits 0% Discharges 1 1 Service Hours 20 98 -80% ▼ 0% Bed Days 1,100 1,096 ▲ > 10% Over 1 Yr Ago ▼ > 10% Under 1Yr Ago

# Clients by Level of Care

Program Type Level of Care Type	#	%
Mental Health		
Case Management	32	88.9%
Residential Services	4	11.1%



#### **Client Demographics**



#### 2022 PSH

Measure

Admits

Service Hours

Hands on Hartford

Mental Health - Case Management - Supportive Housing - Scattered Site

Connecticut Dept of Mental Health and Addiction Services Program Quality Dashboard

Reporting Period: July 2023 - March 2024 (Data as of Jun 10, 2024)

6%

90%


94%

-84%

#### **Program Activity** Recovery National Recovery Measures (NOMS) Actual % vs Goal % Actual Actual % Goal % State Ava Actual vs Goal Variance % Actual 1 Yr Ago 14 78% 85% 86% -7% Stable Living Situation **Unique Clients** 18 18 0% 8 Service Utilization -100% Discharges Actual % vs Goal % State Avg Actual vs Goal Actual Actual % Goal %

Clients Receiving Services

#### **Data Submission Quality**



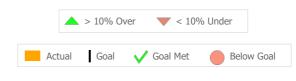
1

29

**-96% ▼** 

# Data Submitted to DMHAS by Month





\* State Avg based on 118 Active Supportive Housing – Scattered Site Programs

#### **Next Step**

Hands on Hartford

Mental Health - Case Management - Supportive Housing - Scattered Site

Connecticut Dept of Mental Health and Addiction Services Program Quality Dashboard

Goal %

State Avg

Actual vs Goal

Reporting Period: July 2023 - March 2024 (Data as of Jun 10, 2024)

Actual %

### **Program Activity**

Measure	Actual	1 Yr Ago	Variance %
Unique Clients	4	5	-20% <b>▼</b>
Admits	-	-	
Discharges	-	-	
Service Hours	10	19	<b>-47%</b> ▼

#### Recovery

National Recovery Measures (NOMS)

<b>/</b>	Stable Living Situation		4	100%	85%	86%	15% 🔺	<b>N</b>
	Service Utilization							
		Actual % vs Goal %	Actual	Actual %	Goal %	State Avg	Actual vs Goal	
<b>/</b>	Clients Receiving Services		4	100%	90%	94%	10%	

Actual % vs Goal %

#### **Data Submission Quality**

Data Entry	Actual	State Avg
✓ Valid NOMS Data	100%	98%
On-Time Periodic	Actua	l State Avg
6 Month Updates	100%	84%

#### Data Submitted to DMHAS by Month





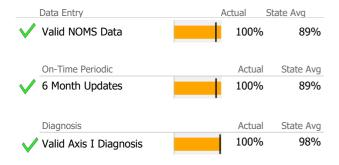
\* State Avg based on 118 Active Supportive Housing - Scattered Site Programs

Reporting Period: July 2023 - March 2024 (Data as of Jun 10, 2024)

### **Program Activity**

Measure	Actual	1 Yr Ago	Variance %
Unique Clients	4	4	0%
Admits	-	-	
Discharges	-	-	
Bed Days	1,100	1,096	0%

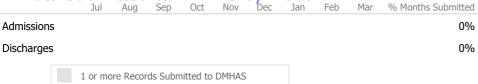
#### **Data Submission Quality**

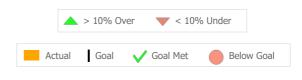


#### **Discharge Outcomes**



### Data Submitted to DMHAS by Month





<sup>\*</sup> State Avg based on 83 Active Supervised Apartments Programs

#### **Social Innovation Fund**

Hands on Hartford

Mental Health - Case Management - Supportive Housing - Scattered Site

Connecticut Dept of Mental Health and Addiction Services
Program Quality Dashboard

Reporting Period: July 2023 - March 2024 (Data as of Jun 10, 2024)

## Program Activity

Measure	Actual	1 Yr Ago	Variance %	
Unique Clients	10	11	-9%	
Admits	-	1	-100%	•
Discharges	1	1	0%	
Service Hours	9	50	-83%	•

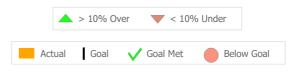
#### Recovery

	National Recovery Measures (NOMS)	Actual % vs Goal %	Actual	Actual %	Goal %	State Avg	Actual Vs Goal
<b>V</b>	Stable Living Situation		9	90%	85%	86%	5%
	Service Utilization						
		Actual % vs Goal %	Actual	Actual %	Goal %	State Avg	Actual vs Goal
	Clients Receiving Services		4	44%	90%	94%	-46%

#### **Data Submission Quality**

Data Entry	Actual	State Avg
✓ Valid NOMS Data	98%	98%
On-Time Periodic	Actua	l State Avg
6 Month Updates	100%	84%





\* State Avg based on 118 Active Supportive Housing – Scattered Site Programs