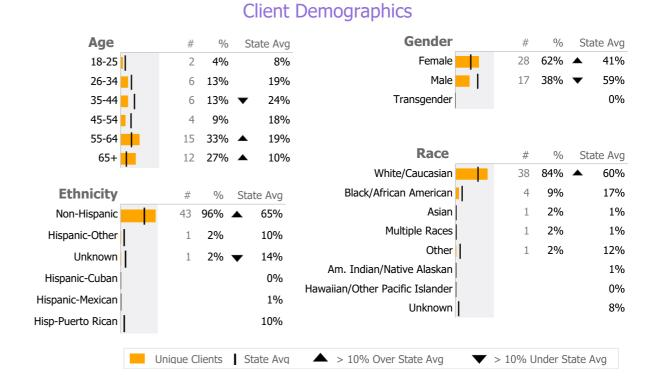
Reporting Period: July 2023 - December 2023 (Data as of Mar 26, 2024)

Provider Activity Monthly Trend Measure Actual 1 Yr Ago Variance % **Unique Clients** 45 43 5% 1 Admits 1 0% Discharges 1 0% 1 Service Hours 670 709 -6% S.Rehab/PHP/IOP ▲ > 10% Over 1 Yr Ago ▼ > 10% Under 1Yr Ago Clients by Level of Care Program Type Level of Care Type % **Mental Health** Social Rehabilitation 45 100.0%



Survey Data Not Available

Arts for Mental Health

Artreach Inc.

Mental Health - Social Rehabilitation - Social Rehabilitation

Connecticut Dept of Mental Health and Addiction Services Program Quality Dashboard

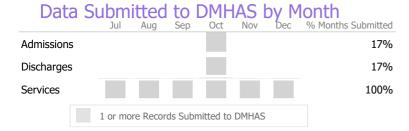
Reporting Period: July 2023 - December 2023 (Data as of Mar 26, 2024)

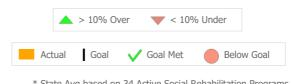
Program Activity

| Measure | Actual | 1 Yr Ago | Variance % |
|------------------------------|--------|----------|------------|
| Unique Clients | 45 | 43 | 5% |
| Admits | 1 | 1 | 0% |
| Discharges | 1 | 1 | 0% |
| Service Hours | - | - | |
| Social Rehab/PHP/IOP Days | 670 | 709 | -6% |

Service Utilization







* State Avg based on 34 Active Social Rehabilitation Programs