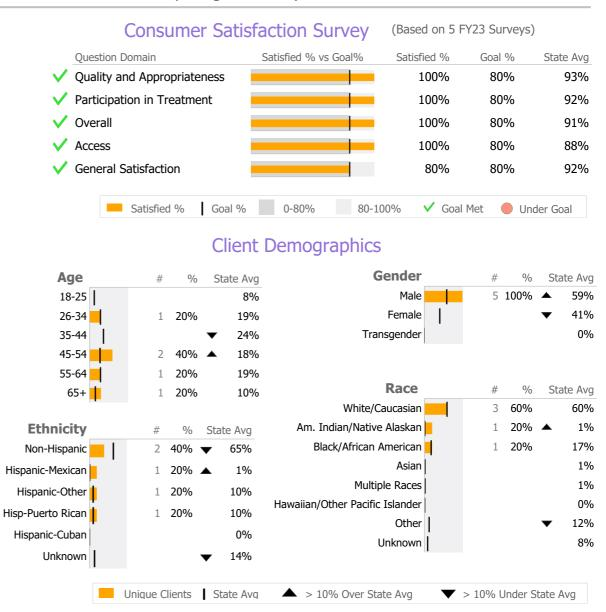
Connecticut Dept of Mental Health and Addiction Services
Provider Quality Dashboard

Reporting Period: July 2023 - December 2023 (Data as of Mar 26, 2024)





Homes for the Brave

Applied Behavioral Rehabilitation Institute

Mental Health - Residential Services - Supervised Apartments

Connecticut Dept of Mental Health and Addiction Services Program Quality Dashboard

Reporting Period: July 2023 - December 2023 (Data as of Mar 26, 2024)

Program Activity

Measure	Actual	1 Yr Ago	Variance %
Unique Clients	5	5	0%
Admits	-	-	
Discharges	-	-	
Bed Days	920	920	0%

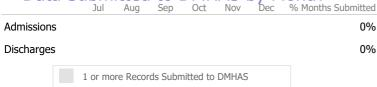
Data Submission Quality

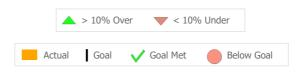
Data Entry	Actual	State Avg
Valid NOMS Data		N/A 89%
On-Time Periodic	Act	tual State Avg
6 Month Updates		0% 86%
Diagnosis	Act	tual State Avg
✓ Valid Axis I Diagnosis	100	0% 98%

Discharge Outcomes

		Actual % vs Goal %	Actual	Actual %	Goal %	State Avg	Actual vs Goal
	Treatment Completed Successfully		N/A	N/A	60%	66%	N/A
		Actual % vs Goal %	Actual	Actual %	Goal %	State Avg	Actual vs Goal
	Follow-up within 30 Days of Discharge		N/A	N/A	90%	86%	N/A
	Recovery						
	National Recovery Measures (NOMS)	Actual % vs Goal %	Actual	Actual %	Goal %	State Avg	Actual vs Goal
	Employed		0	0%	25%	13%	-25%
	Social Support		1	20%	60%	86%	-40%
	Improved/Maintained Function Score		0	0%	95%	61%	-95%
	Stable Living Situation		0	0%	95%	96%	-95%
	Bed Utilization						
	12 Months Trend	Beds Avg LOS	Turnover	Actual %	Goal %	State Avg	Actual vs Goal
\	Avg Utilization Rate	5 836 days	0.5	100%	90%	91%	10%
	< 90% 90-110%	>110%					

Data Submitted to DMHAS by Month Jul Aug Sep Oct Nov Dec % Months Submitted





^{*} State Avg based on 83 Active Supervised Apartments Programs