
Reporting Period: July 2023 - December 2023 (Data as of Mar 26, 2024)



Survey Data Not Available

Bridgeway YAS

My People Community Services Inc.

Mental Health - Residential Services - Supervised Apartments

Connecticut Dept of Mental Health and Addiction Services Program Quality Dashboard

Reporting Period: July 2023 - December 2023 (Data as of Mar 26, 2024)

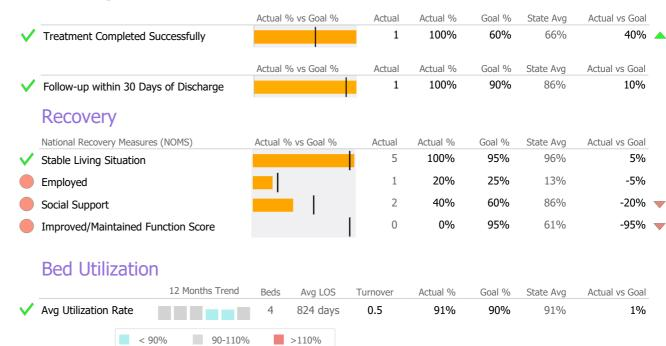
Program Activity

Measure	Actual	1 Yr Ago	Variance %	
Unique Clients	5	5	0%	
Admits	1	2	-50%	•
Discharges	1	1	0%	
Bed Days	671	728	-8%	

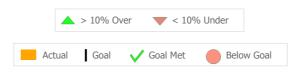
Data Submission Quality

Data Entry	Actual	State Avg
✓ Valid NOMS Data	100%	89%
On-Time Periodic	Actua	l State Avg
6 Month Updates	0%	86%
Diagnosis	Actua	l State Avg
✓ Valid Axis I Diagnosis	100%	98%

Discharge Outcomes







^{*} State Avg based on 83 Active Supervised Apartments Programs

Composite House YAS

My People Community Services Inc.

Mental Health - Residential Services - Supervised Apartments

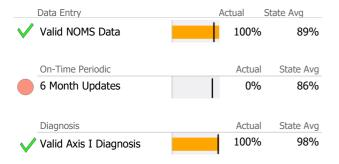
Connecticut Dept of Mental Health and Addiction Services Program Quality Dashboard

Reporting Period: July 2023 - December 2023 (Data as of Mar 26, 2024)

Program Activity

Measure	Actual	1 Yr Ago	Variance %	
Unique Clients	4	4	0%	
Admits	1	2	-50%	•
Discharges	2	3	-33%	•
Bed Days	413	365	13%	•

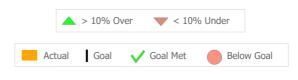
Data Submission Quality



Discharge Outcomes







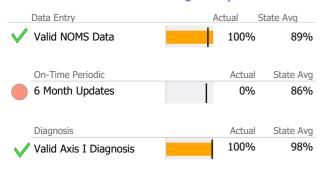
^{*} State Avg based on 83 Active Supervised Apartments Programs

Reporting Period: July 2023 - December 2023 (Data as of Mar 26, 2024)

Program Activity

Measure	Actual	1 Yr Ago	Variance %	
Unique Clients	2	3	-33%	•
Admits	1	1	0%	
Discharges	-	4	-100%	•
Service Hours	63	31	101%	•
Bed Days	345	387	-11%	•

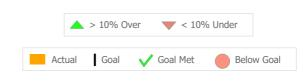
Data Submission Quality



Discharge Outcomes







^{*} State Avg based on 83 Active Supervised Apartments Programs

Next Step House YAS

My People Community Services Inc.

Forensic MH - Residential Services - MH Intensive Res. Rehabilitation

Connecticut Dept of Mental Health and Addiction Services Program Quality Dashboard

Reporting Period: July 2023 - December 2023 (Data as of Mar 26, 2024)

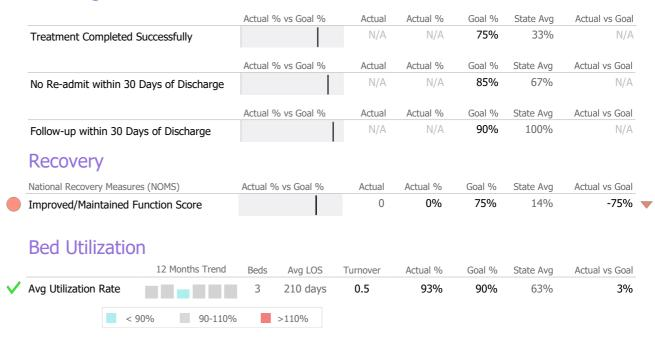
Program Activity

Measure	Actual	1 Yr Ago	Variance %
Unique Clients	3		
Admits	1	-	
Discharges	-	-	
Service Hours	111	-	
Bed Davs	514	_	

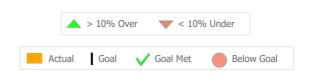
Data Submission Quality

Data Entry	Actual	State Avg
✓ Valid NOMS Data	100%	83%
On-Time Periodic	A ctual	State Ava
On-Time Periodic	Actual	State Avg
6 Month Updates	0%	50%
Diagnosis	Actual	State Avg
✓ Valid Axis I Diagnosis	100%	100%

Discharge Outcomes







^{*} State Avg based on 2 Active MH Intensive Res. Rehabilitation Programs

Standard House YAS

My People Community Services Inc.

Mental Health - Residential Services - Supervised Apartments

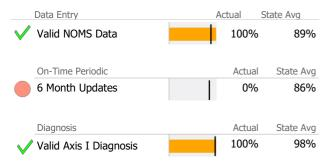
Connecticut Dept of Mental Health and Addiction Services Program Quality Dashboard

Reporting Period: July 2023 - December 2023 (Data as of Mar 26, 2024)

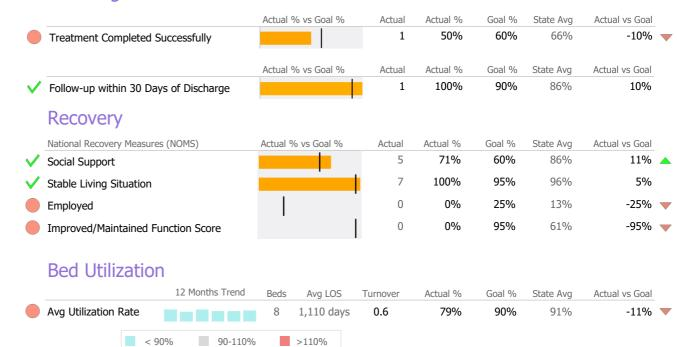
Program Activity

Measure	Actual	1 Yr Ago	Variance %
Unique Clients	7	8	-13% ▼
Admits	-	1	-100% ~
Discharges	2	-	
Bed Days	1,167	1,390	-16% ▼

Data Submission Quality



Discharge Outcomes







^{*} State Avg based on 83 Active Supervised Apartments Programs

Reporting Period: July 2023 - December 2023 (Data as of Mar 26, 2024)

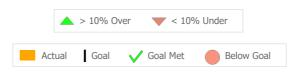
Program Activity

Measure	Actual	1 Yr Ago	Variance %	
Unique Clients	3	2	50%	•
Admits	1	2	-50%	•
Discharges	-	-		
Service Hours	24	-		
Bed Days	485	124	291%	•

Data Submission Quality

Data Entry	Actual	State Avg
✓ Valid NOMS Data	100%	100%
On-Time Periodic	Actual	State Avg
✓ 6 Month Updates	0%	0%
Diagnosis	Actual	State Avg
✓ Valid Axis I Diagnosis	100%	100%





^{*} State Avg based on 1 Active Supervised Apartments Programs