Reporting Period: July 2023 - December 2023 (Data as of Mar 26, 2024)

Multiple Races

Hawaiian/Other Pacific Islander

▲ > 10% Over State Avg

0%

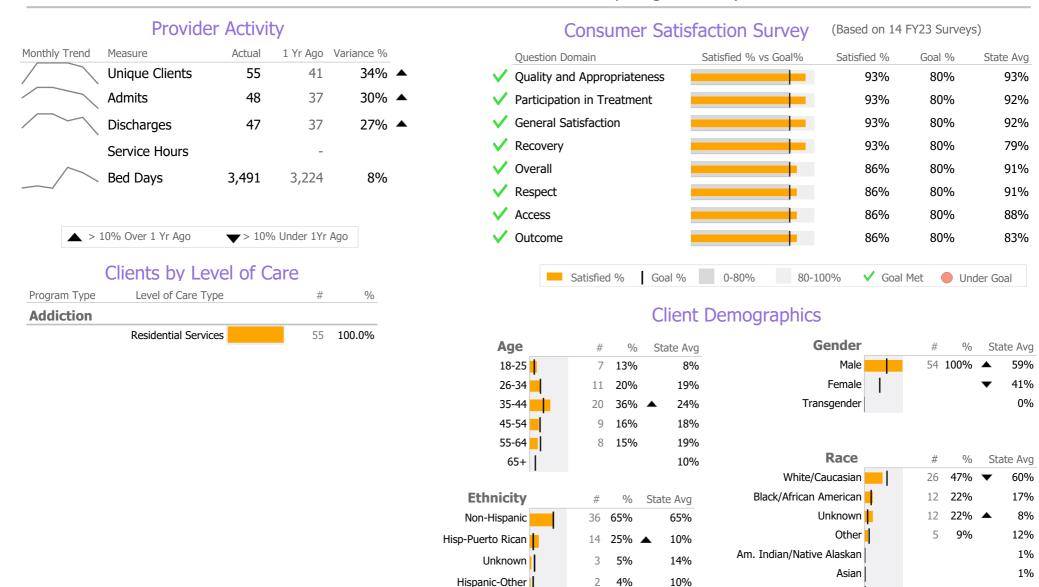
1%

Unique Clients State Avg

1%

0%

▼ > 10% Under State Avg



Hispanic-Cuban

Hispanic-Mexican

Phase II

Youth Challenge of CT Inc

Addiction - Residential Services - Transitional/Halfway House 3.1

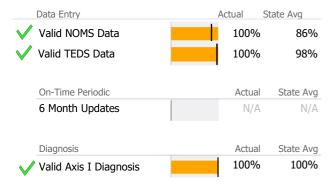
Connecticut Dept of Mental Health and Addiction Services Program Quality Dashboard

Reporting Period: July 2023 - December 2023 (Data as of Mar 26, 2024)

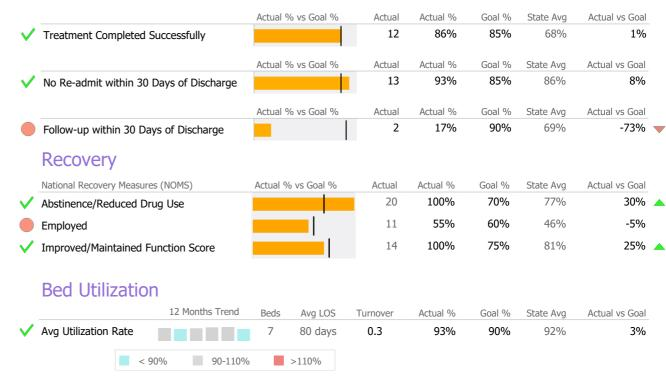
Program Activity

Measure	Actual	1 Yr Ago	Variance %	
Unique Clients	20	17	18%	•
Admits	15	14	7%	
Discharges	14	12	17%	•
Bed Days	1,201	1,030	17%	•

Data Submission Quality

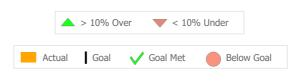


Discharge Outcomes



Data Submitted to DMHAS by Month

Data	Jul Aug	Sep Oct Nov	Dec % Months Submitted
Admissions			100%
Discharges			100%
	1 or more Reco	ords Submitted to DMHAS	



^{*} State Avg based on 8 Active Transitional/Halfway House 3.1 Programs

Addiction - Residential Services - Intermediate/Long Term Res.Tx 3.5

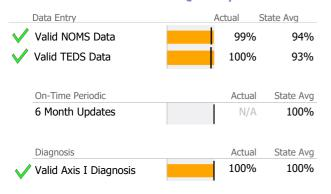
Connecticut Dept of Mental Health and Addiction Services
Program Quality Dashboard

Reporting Period: July 2023 - December 2023 (Data as of Mar 26, 2024)

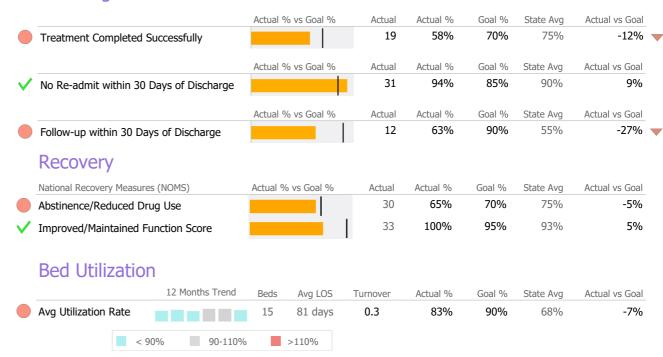
Program Activity

Measure	Actual	1 Yr Ago	Variance %	
Unique Clients	46	35	31%	•
Admits	33	23	43%	•
Discharges	33	25	32%	•
Bed Days	2,290	2,194	4%	

Data Submission Quality

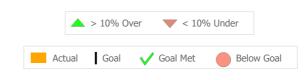


Discharge Outcomes



Data Submitted to DMHAS by Month





^{*} State Avg based on 19 Active Intermediate/Long Term Res.Tx 3.5 Programs