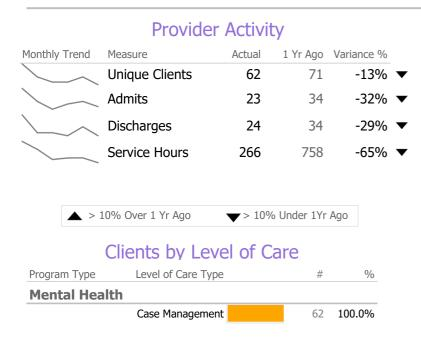

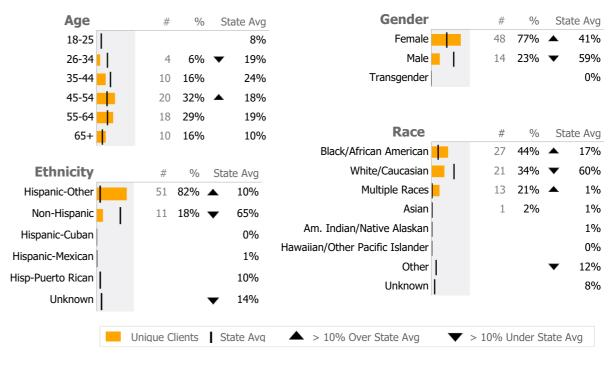
Reporting Period: July 2023 - December 2023 (Data as of Mar 26, 2024)





Client Demographics



Emergency Shelter OR 628294

YWCA of Hartford

Mental Health - Case Management - Outreach & Engagement

Connecticut Dept of Mental Health and Addiction Services Program Quality Dashboard

Reporting Period: July 2023 - December 2023 (Data as of Mar 26, 2024)

Program Activity

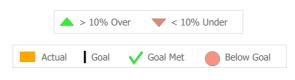
Measure	Actual	1 Yr Ago	Variance %
Unique Clients	39	50	-22% ▼
Admits	19	32	-41% ▼
Discharges	19	33	-42% ▼
Service Hours	198	433	-54% ▼

Service Engagement



Data Submitted to DMHAS by Month

		Jul	Aug	Sep	Oct	Nov	Dec	% Months Submitted
Admissions								100%
Discharges								100%
Services								100%
1 or more Records Submitted to DMHAS								



^{*} State Avg based on 54 Active Outreach & Engagement Programs

Mental Health - Case Management - Supportive Housing - Development

Reporting Period: July 2023 - December 2023 (Data as of Mar 26, 2024)

Program Activity

Measure	Actual	1 Yr Ago	Variance %	
Unique Clients	23	21	10%	
Admits	4	2	100% 🔺	
Discharges	5	1	400% 🔺	
Service Hours	68	324	-79% ▼	

Recovery

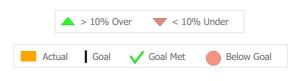
	National Recovery Measures (NOMS)	ACLUAL % VS GOAL %	ACLUAI	ACLUAI %	GOdi %	State Avg	Actual VS Goal
V	Stable Living Situation		21	91%	85%	92%	6%
	Service Utilization						
		Actual % vs Goal %	Actual	Actual %	Goal %	State Avg	Actual vs Goal
./	Clients Receiving Services		18	100%	90%	96%	10%

Data Submission Quality

Data Entry	Actual	State Avg
✓ Valid NOMS Data	100%	98%
On-Time Periodic	Actua	l State Avg
6 Month Updates	100%	85%

Data Submitted to DMHAS by Month





* State Avg based on 68 Active Supportive Housing – Development Programs