Reporting Period: July 2023 - December 2023 (Data as of Mar 26, 2024)

Provider Activity

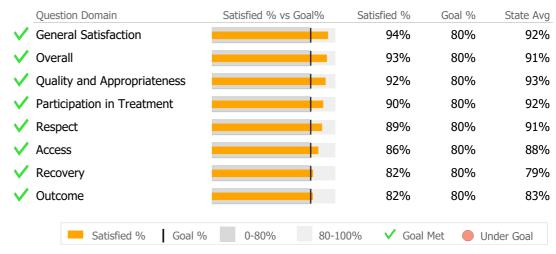




Clients by Level of Care

Program Type	Level of Care Type	#	%
Mental Health	1		
	Social Rehabilitation	307	26.5%
	Case Management	232	20.0%
	Community Support	227	19.6%
	Housing Services	118	10.2%
	Residential Services	93	8.0%
	Recovery Support	53	4.6%
	Education Support	26	2.2%
Addiction			
	Case Management	101	8.7%
Forensic MH			
	Case Management	1	0.1%

Consumer Satisfaction Survey (Based on 102 FY23 Surveys)



Client Demographics

Age		#	%	State Avg	Gender	#	%	State Avg
18-25		31	4%	8%	Male	441	59%	59%
26-34		107	14%	19%	Female	308	41%	41%
35-44		146	19%	24%	Transgender			0%
45-54		172	23%	18%				
55-64		215	29%	19%				
65+	ľ	78	10%	10%	Race	#	%	State Avg
	1				White/Caucasian	541	72%	▲ 60%
Ethnicity		#	%	State Avg	Black/African American	106	14%	17%
Non-Hispanic		574	77%	▲ 65%	Other	34	5%	12%
Hispanic-Other	'	72	10%	10%	Multiple Races	33	4%	1%
Unknown	i I	60	8%	14%	Unknown	19	3%	8%
Hisp-Puerto Rican	l I	41	5%	10%	Am. Indian/Native Alaskan	15	2%	1%
	l				Asian	1	0%	1%
Hispanic-Cuban		1	0%	0%	Hawaiian/Other Pacific Islander			0%
Hispanic-Mexican		1	0%	1%				
	l	Jnique C	lients	State Avg	▲ > 10% Over State Avg	▼ > 10% U	Inder St	tate Avg

Bozrah House

Reliance Health Inc.

Mental Health - Residential Services - Supervised Apartments

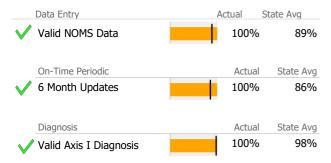
Connecticut Dept of Mental Health and Addiction Services Program Quality Dashboard

Reporting Period: July 2023 - December 2023 (Data as of Mar 26, 2024)

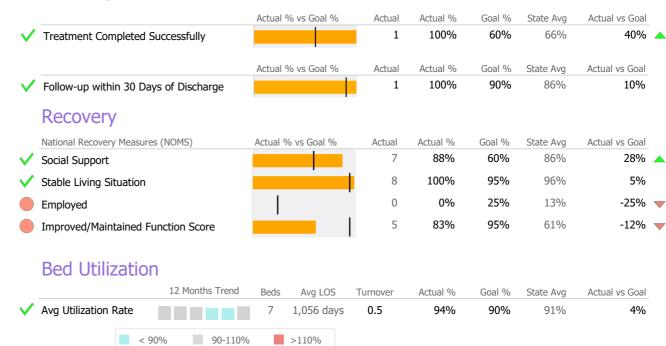
Program Activity

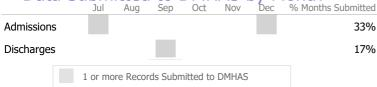
Measure	Actual	1 Yr Ago	Variance %	
Unique Clients	8	7	14%	•
Admits	2	-		
Discharges	1	1	0%	
Bed Days	1,207	1,248	-3%	

Data Submission Quality



Discharge Outcomes







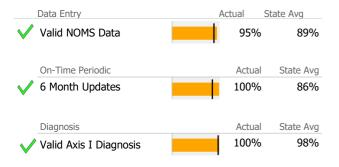
^{*} State Avg based on 83 Active Supervised Apartments Programs

Reporting Period: July 2023 - December 2023 (Data as of Mar 26, 2024)

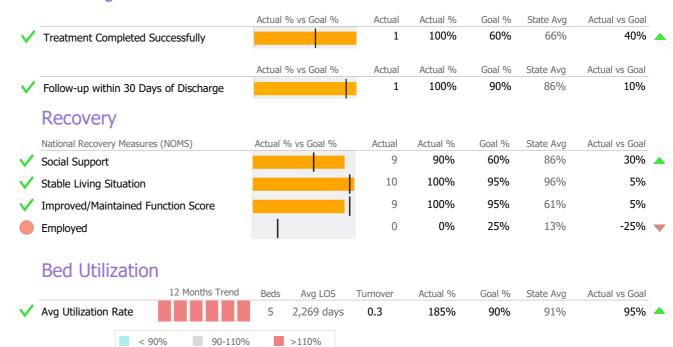
Program Activity

Measure	Actual	1 Yr Ago	Variance %	
Unique Clients	10	10	0%	
Admits	2	1	100%	•
Discharges	1	1	0%	
Bed Days	1,701	1,617	5%	

Data Submission Quality



Discharge Outcomes







^{*} State Avg based on 83 Active Supervised Apartments Programs

Community Apartment Program

Reliance Health Inc.

Mental Health - Residential Services - Supervised Apartments

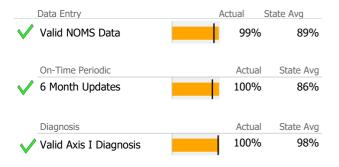
Connecticut Dept of Mental Health and Addiction Services Program Quality Dashboard

Reporting Period: July 2023 - December 2023 (Data as of Mar 26, 2024)

Program Activity

Measure	Actual	1 Yr Ago	Variance %	
Unique Clients	22	21	5%	
Admits	3	4	-25%	•
Discharges	3	1	200%	•
Bed Days	3,304	3,312	0%	

Data Submission Quality

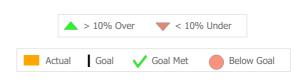


Discharge Outcomes









^{*} State Avg based on 83 Active Supervised Apartments Programs

Mental Health - Community Support - CSP

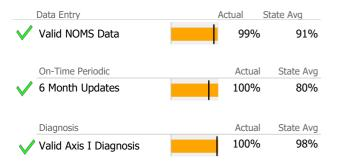
Connecticut Dept of Mental Health and Addiction Services Program Quality Dashboard

Reporting Period: July 2023 - December 2023 (Data as of Mar 26, 2024)

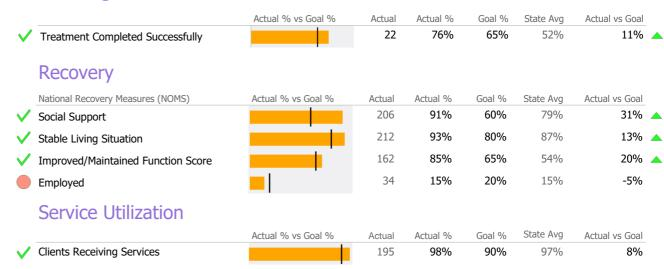
Program Activity

Measure	Actual	1 Yr Ago	Variance %	
Unique Clients	227	210	8%	
Admits	40	15	167%	•
Discharges	29	35	-17%	•
Service Hours	2,341	1,940	21%	•

Data Submission Quality

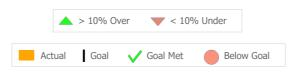


Discharge Outcomes









* State Avg based on 35 Active CSP Programs

Connecticut Collaboration ReEntry Program

Reliance Health Inc.

Mental Health - Case Management - Supportive Housing - Scattered Site

Connecticut Dept of Mental Health and Addiction Services
Program Quality Dashboard

Reporting Period: July 2023 - December 2023 (Data as of Mar 26, 2024)

Program Activity

Measure	Actual	1 Yr Ago	Variance %
Unique Clients	11	10	10%
Admits	2	-	
Discharges	2	-	
Service Hours	90	110	-18% 🔻

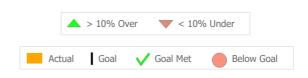
Recovery

National Recovery Measures (NOMS)	Actual % vs Goal %	Actual	Actual %	Goal %	State Avg	Actual vs Goal
Stable Living Situation		9	75%	85%	86%	-10%
Service Utilization						
	Actual % vs Goal %	Actual	Actual %	Goal %	State Avg	Actual vs Goal
Clients Receiving Services		8	80%	90%	91%	-10%

Data Submission Quality

Data Entry	Actual		State Avg
Valid NOMS Data		93%	6 98%
On-Time Periodic		Actua	al State Avg
6 Month Updates		100%	6 86%





^{*} State Avg based on 118 Active Supportive Housing - Scattered Site Programs

Mental Health - Residential Services - MH Intensive Res. Rehabilitation

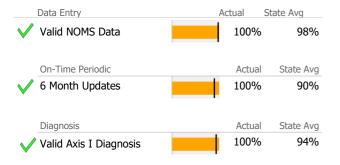
Connecticut Dept of Mental Health and Addiction Services
Program Quality Dashboard

Reporting Period: July 2023 - December 2023 (Data as of Mar 26, 2024)

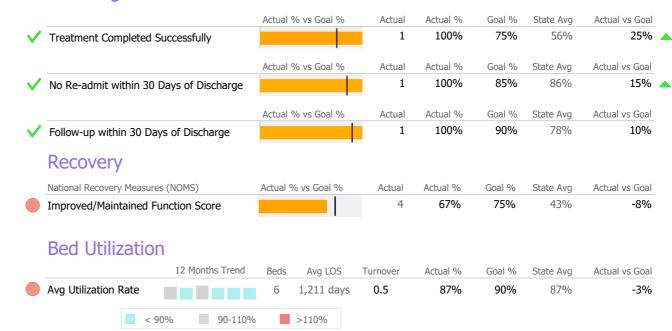
Program Activity

Measure	Actual	1 Yr Ago	Variance %	
Unique Clients	6	7	-14%	•
Admits	-	1	-100%	•
Discharges	1	1	0%	
Bed Days	964	1,075	-10%	

Data Submission Quality



Discharge Outcomes



Data Submitted to DMHAS by Month





* State Avg based on 38 Active MH Intensive Res. Rehabilitation Programs

Homeless to Housing Services

Reliance Health Inc.

Mental Health - Case Management - Outreach & Engagement

Connecticut Dept of Mental Health and Addiction Services Program Quality Dashboard

Reporting Period: July 2023 - December 2023 (Data as of Mar 26, 2024)

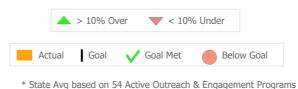
Program Activity

Measure	Actual	1 Yr Ago	Variance %
Unique Clients	12		
Admits	12	-	
Discharges	-	-	
Service Hours	36	-	

Service Engagement







Connecticut Dept of Mental Health and Addiction Services
Program Quality Dashboard

Reporting Period: July 2023 - December 2023 (Data as of Mar 26, 2024)

Program Activity

Measure	Actual	1 Yr Ago	Variance %	
Unique Clients	118	80	48%	•
Admits	54	28	93%	•
Discharges	68	26	162%	•
Service Hours	_	-		

Data Submitted to DMHAS by Month

Aug Sep Oct Nov Dec % Months Submitted

Admissions

Discharges

1 or more Records Submitted to DMHAS



Goal %

State Avg

Actual vs Goal

Mental Health - Case Management - Supportive Housing - Scattered Site

Reporting Period: July 2023 - December 2023 (Data as of Mar 26, 2024)

Actual %

Program Activity

Measure	Actual	1 Yr Ago	Variance %
Unique Clients	11	10	10%
Admits	1	-	
Discharges	1	-	
Service Hours	117	209	-44% v

Recovery

National Recovery Measures (NOMS)

V	Stable Living Situation		10	91%	85%	86%	6%
	Service Utilization						
		Actual % vs Goal %	Actual	Actual %	Goal %	State Avg	Actual vs Goal
V	Clients Receiving Services		10	100%	90%	91%	10%

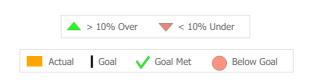
Actual

Actual % vs Goal %

Data Submission Quality

Data Entry	Actual State Avg
✓ Valid NOMS Data	100% 98%
On-Time Periodic	Actual State Avg
6 Month Updates	100% 86%





^{*} State Avg based on 118 Active Supportive Housing - Scattered Site Programs

Reporting Period: July 2023 - December 2023 (Data as of Mar 26, 2024)

Program Activity

Measure	Actual	1 Yr Ago	Variance %
Unique Clients	1	1	0%
Admits	-	-	
Discharges	-	-	
Service Hours	22	23	-3%
Bed Days	184	184	0%

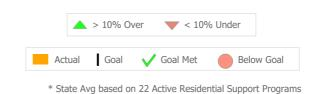
Data Submission Quality

Data Entry	Actual	State Avg
✓ Valid NOMS Data	100%	100%
On-Time Periodic	Actual	State Avg
6 Month Updates	100%	90%

Discharge Outcomes







Mental Health - Residential Services - Supervised Apartments

Program Activity

Measure	Actual	1 Yr Ago	Variance %	
Unique Clients	5	5	0%	
Admits	1	-		
Discharges	-	2	-100%	7
Service Hours	1,333	925	44% 🔺	•
Bed Days	918	661	39% ▲	_

Data Submission Quality



Discharge Outcomes







^{*} State Avg based on 83 Active Supervised Apartments Programs

Lifeskills Education and Advancement Program

Reliance Health Inc.

Mental Health - Residential Services - Supervised Apartments

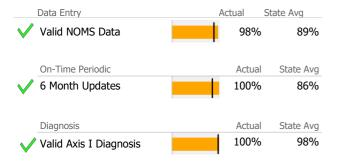
Connecticut Dept of Mental Health and Addiction Services Program Quality Dashboard

Reporting Period: July 2023 - December 2023 (Data as of Mar 26, 2024)

Program Activity

Measure	Actual	1 Yr Ago	Variance %	
Unique Clients	6	5	20%	•
Admits	1	-		
Discharges	3	2	50%	•
Bed Days	1,008	828	22%	•

Data Submission Quality



Discharge Outcomes









^{*} State Avg based on 83 Active Supervised Apartments Programs

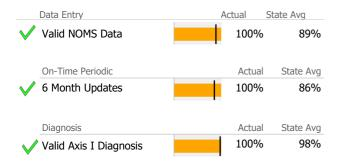
Mental Health - Residential Services - Supervised Apartments

Reporting Period: July 2023 - December 2023 (Data as of Mar 26, 2024)

Program Activity

Measure	Actual	1 Yr Ago	Variance %	
Unique Clients	5	4	25%	•
Admits	-	2	-100%	•
Discharges	-	1	-100%	•
Bed Days	920	550	67%	•

Data Submission Quality



Discharge Outcomes







^{*} State Avg based on 83 Active Supervised Apartments Programs

Next Step Legion

Reliance Health Inc.

Mental Health - Case Management - Supportive Housing - Development

Connecticut Dept of Mental Health and Addiction Services Program Quality Dashboard

Reporting Period: July 2023 - December 2023 (Data as of Mar 26, 2024)

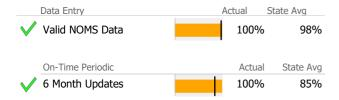
Program Activity

Measure	Actual	1 Yr Ago	Variance %
Unique Clients	20	19	5%
Admits	1	1	0%
Discharges	-	1	-100% ▼
Service Hours	351	248	41% 🔺

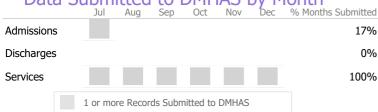
Recovery

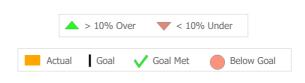
	National Recovery Measures (NOMS)	Actual % Vs Goal %	Actual	Actual %	Goal %	State Avg	Actual vs Goal
/	Stable Living Situation		19	95%	85%	92%	10%
	Service Utilization						
		Actual % vs Goal %	Actual	Actual %	Goal %	State Avg	Actual vs Goal
V	Clients Receiving Services		20	100%	90%	96%	10%

Data Submission Quality



Data Submitted to DMHAS by Month





* State Avg based on 68 Active Supportive Housing - Development Programs

Connecticut Dept of Mental Health and Addiction Services Program Quality Dashboard

Mental Health - Case Management - Supportive Housing - Scattered Site

Reporting Period: July 2023 - December 2023 (Data as of Mar 26, 2024)

Program Activity

Measure	Actual	1 Yr Ago	Variance %
Unique Clients	35	35	0%
Admits	2	3	-33% ▼
Discharges	5	2	150% 🔺
Service Hours	383	476	-20% ~

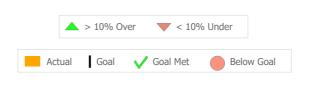
Recovery

/	Clients Receiving Services		29	97%	90%	91%	7%
		Actual % vs Goal %	Actual	Actual %	Goal %	State Avg	Actual vs Goal
	Service Utilization						
	Stable Living Situation		29	83%	85%	86%	-2%
	National Recovery Measures (NOMS)	Actual % vs Goal %	Actual	Actual %	Goal %	State Avg	Actual vs Goal

Data Submission Quality

Data Entry	Actual State Avg
✓ Valid NOMS Data	100% 98%
On-Time Periodic	Actual State Avg
6 Month Updates	100% 86%





^{*} State Avg based on 118 Active Supportive Housing - Scattered Site Programs

Outreach to Homeless Program

Reliance Health Inc.

Mental Health - Case Management - Outreach & Engagement

Connecticut Dept of Mental Health and Addiction Services
Program Quality Dashboard

Reporting Period: July 2023 - December 2023 (Data as of Mar 26, 2024)

Program Activity

Measure	Actual	1 Yr Ago	Variance %	
Unique Clients	79	62	27%	•
Admits	31	35	-11%	•
Discharges	31	29	7%	
Service Hours	98	137	-29%	•

Service Engagement



Data Submitted to DMHAS by Month

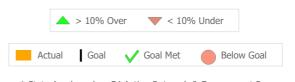
Jul Aug Sep Oct Nov Dec % Months Submitted

Admissions 100%

Discharges 83%

Services 100%

1 or more Records Submitted to DMHAS



^{*} State Avg based on 54 Active Outreach & Engagement Programs

Mental Health - Case Management - Outreach & Engagement

Connecticut Dept of Mental Health and Addiction Services
Program Quality Dashboard

Reporting Period: July 2023 - December 2023 (Data as of Mar 26, 2024)

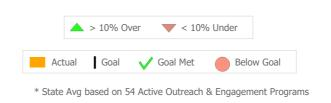
Program Activity

Measure	Actual	1 Yr Ago	Variance %	
Unique Clients	40	35	14%	•
Admits	12	14	-14%	•
Discharges	28	17	65%	•
Service Hours	52	88	-40%	•

Service Engagement







Penobscot Place

Reliance Health Inc.

Mental Health - Social Rehabilitation - Social Rehabilitation

Connecticut Dept of Mental Health and Addiction Services Program Quality Dashboard

Reporting Period: July 2023 - December 2023 (Data as of Mar 26, 2024)

Program Activity

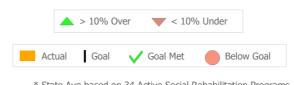
Measure	Actual	1 Yr Ago	Variance %
Unique Clients	79	56	41% 🔺
Admits	29	13	123% 🔺
Discharges	3	2	50% 🔺
Service Hours	1,308	11	
Social Rehab/PHP/IOP Days	976	1,083	-10%

Service Utilization



Data Submitted to DMHAS by Month Sep % Months Submitted





Pilot Supportive Housing

Reliance Health Inc.

Mental Health - Case Management - Supportive Housing - Scattered Site

Connecticut Dept of Mental Health and Addiction Services Program Quality Dashboard

Goal %

State Avg

Actual vs Goal

Reporting Period: July 2023 - December 2023 (Data as of Mar 26, 2024)

Actual %

Program Activity

Measure	Actual	1 Yr Ago	Variance %
Unique Clients	16	15	7%
Admits	1	-	
Discharges	3	-	
Service Hours	87	152	-43% ▼

Recovery

National Recovery Measures (NOMS)

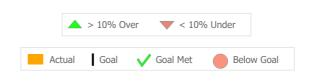
V	Stable Living Situation		14	88%	85%	86%	3%
	Service Utilization						
		Actual % vs Goal %	Actual	Actual %	Goal %	State Avg	Actual vs Goal
V	Clients Receiving Services		13	100%	90%	91%	10%

Actual % vs Goal %

Data Submission Quality

Data Entry	Actual	State Avg
Valid NOMS Data	96%	98%
On-Time Periodic	Actual	State Avg
6 Month Updates	92%	86%





^{*} State Avg based on 118 Active Supportive Housing - Scattered Site Programs

Pilots Development

Reliance Health Inc.

Mental Health - Case Management - Supportive Housing - Development

Connecticut Dept of Mental Health and Addiction Services Program Quality Dashboard

Reporting Period: July 2023 - December 2023 (Data as of Mar 26, 2024)

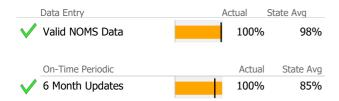
Program Activity

Measure	Actual	1 Yr Ago	Variance %
Unique Clients	4	4	0%
Admits	1	-	
Discharges	-	1	-100% ▼
Service Hours	30	84	-64% ~


Recovery

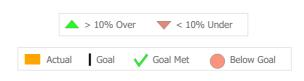


Data Submission Quality



Data Submitted to DMHAS by Month





* State Avg based on 68 Active Supportive Housing - Development Programs

Forensic MH - Case Management - Standard Case Management

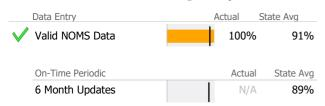
Connecticut Dept of Mental Health and Addiction Services
Program Quality Dashboard

Reporting Period: July 2023 - December 2023 (Data as of Mar 26, 2024)


Program Activity

Measure	Actual	1 Yr Ago	Variance %	
Unique Clients	1	3	-67%	•
Admits	-	2	-100%	•
Discharges	1	-		
Service Hours	-	37	-100%	•

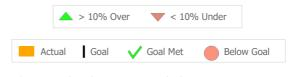
Data Submission Quality



Discharge Outcomes







^{*} State Avg based on 3 Active Standard Case Management Programs

Connecticut Dept of Mental Health and Addiction Services Program Quality Dashboard

Reporting Period: July 2023 - December 2023 (Data as of Mar 26, 2024)

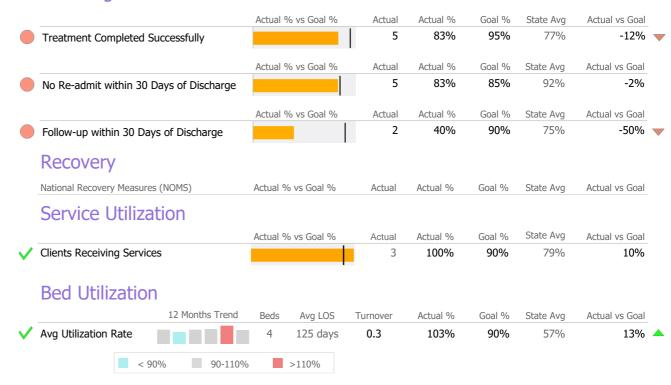
Program Activity


Measure	Actual	1 Yr Ago	Variance %	
Unique Clients	9	12	-25%	\blacksquare
Admits	5	7	-29%	•
Discharges	6	8	-25%	•
Service Hours	10	14	-28%	•
Bed Days	759	696	9%	

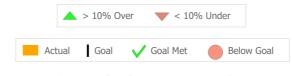
Data Submission Quality

Actual S	tate Avg
78%	94%
•	
Actual	State Avg
100%	91%
	78%

Discharge Outcomes







^{*} State Avg based on 8 Active Transitional Programs

SOAR Case Management MH:COVID19

Reliance Health Inc.

Mental Health - Case Management - Outreach & Engagement

Connecticut Dept of Mental Health and Addiction Services Program Quality Dashboard

Reporting Period: July 2023 - December 2023 (Data as of Mar 26, 2024)

Program Activity

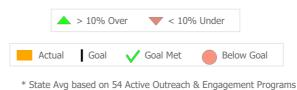
Measure	Actual	1 Yr Ago	Variance %	
Unique Clients	13	10	30%	•
Admits	8	1	700%	•
Discharges	1	-		
Service Hours	1	2	-56%	•

Service Engagement









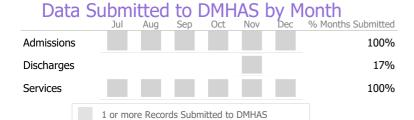
Reporting Period: July 2023 - December 2023 (Data as of Mar 26, 2024)

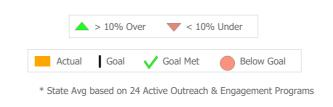
Program Activity

Measure	Actual	1 Yr Ago	Variance %	
Unique Clients	101	42	140% 🔺	
Admits	23	19	21% 🔺	
Discharges	5	-		
Service Hours	828	-		

Service Engagement







Supportive Education

Reliance Health Inc.

Mental Health - Education Support - Education Support

Connecticut Dept of Mental Health and Addiction Services Program Quality Dashboard

Reporting Period: July 2023 - December 2023 (Data as of Mar 26, 2024)

Program Activity

Measure	Actual	1 Yr Ago	Variance %	
Unique Clients	26	30	-13%	•
Admits	6	7	-14%	•
Discharges	4	7	-43%	•
Service Hours	195	246	-21%	•

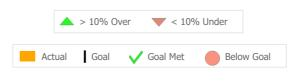
Recovery



Data Submission Quality

Data Entry	Actual	State Avg
Valid NOMS Data	90%	98%
On-Time Periodic	Actual	State Avg
6 Month Updates	100%	99%





^{*} State Avg based on 5 Active Education Support Programs

Teamworks

Reliance Health Inc.

Mental Health - Social Rehabilitation - Social Rehabilitation

Connecticut Dept of Mental Health and Addiction Services
Program Quality Dashboard

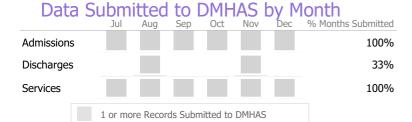
Reporting Period: July 2023 - December 2023 (Data as of Mar 26, 2024)

Program Activity

Measure	Actual	1 Yr Ago	Variance %
Unique Clients	267	255	5%
Admits	35	43	-19% 🔻
Discharges	24	4	500% 🔺
Service Hours	3,626	100	
Social Rehab/PHP/IOP Davs	2,976	2,900	3%

Service Utilization







Transitional Living Community

Reliance Health Inc.

Mental Health - Residential Services - Supervised Apartments

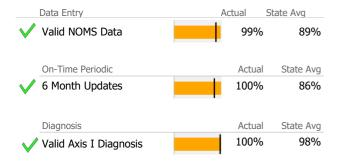
Connecticut Dept of Mental Health and Addiction Services Program Quality Dashboard

Reporting Period: July 2023 - December 2023 (Data as of Mar 26, 2024)

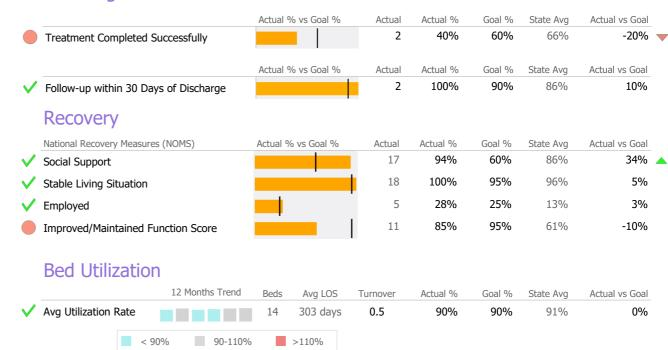
Program Activity

Measure	Actual	1 Yr Ago	Variance %	
Unique Clients	18	19	-5%	
Admits	6	7	-14%	•
Discharges	5	6	-17%	•
Bed Days	2,323	2,189	6%	

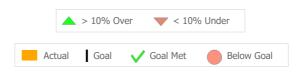
Data Submission Quality



Discharge Outcomes







^{*} State Avg based on 83 Active Supervised Apartments Programs

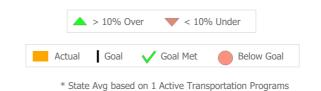
Connecticut Dept of Mental Health and Addiction Services
Program Quality Dashboard

Reporting Period: July 2023 - December 2023 (Data as of Mar 26, 2024)

Program Activity

Measure	Actual	1 Yr Ago	Variance %	
Unique Clients	53	58	-9%	
Admits	16	23	-30%	•
Discharges	10	14	-29%	•

Data	Jubillitteu	כאווויום טו	Dy Pioritii
	Jul Aug	Sep Oct Nov	Dec % Months Submitted
Admissions			100%
Discharges			50%
	1 or more Recor	ds Submitted to DMHA	S



Young Adult Residential Program

Reliance Health Inc.

Mental Health - Residential Services - Supervised Apartments

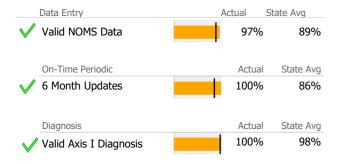
Connecticut Dept of Mental Health and Addiction Services Program Quality Dashboard

Reporting Period: July 2023 - December 2023 (Data as of Mar 26, 2024)

Program Activity

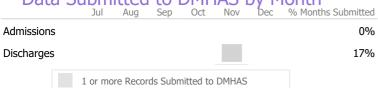
Measure	Actual	1 Yr Ago	Variance %	
Unique Clients	5	4	25%	•
Admits	-	1	-100%	•
Discharges	1	2	-50%	•
Bed Days	888	446	99%	•

Data Submission Quality



Discharge Outcomes







^{*} State Avg based on 83 Active Supervised Apartments Programs