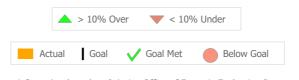
#### **Provider Activity** Client Demographics Monthly Trend Measure Actual 1 Yr Ago Variance % Gender Age # % State Avg State Avg **Unique Clients** 1,224 1,073 14% 18-25 7% 8% Male 987 81% 59% 85 0% Admits 396 395 26-34 Female | 236 19% 41% 287 23% 19% Discharges 86% 🔺 455 244 Transgender 35-44 0% 0% 28% 24% 344 16% 18% 45-54 195 Service Hours 55-64 16% 195 19% **Race** % State Avg 65+ 10% 117 10% White/Caucasian 379 38% 60% ▲ > 10% Over 1 Yr Ago > 10% Under 1Yr Ago **Ethnicity** Unknown | 271 8% State Avg Black/African American 256 25% 17% Unknown | 588 48% 14% Clients by Level of Care Other 89 9% 12% Non-Hispanic 491 40% 🔻 65% Program Type Level of Care Type % Asian 1% 1% Hispanic-Other 76 6% 10% **Forensic MH** Am. Indian/Native Alaskan 5 0% 1% Hisp-Puerto Rican 5% 10% 63 Forensics Community-based 1,224 100.0% Multiple Races 2 0% 1% Hispanic-Mexican 4 0% 1% Hawaiian/Other Pacific Islander 0% Hispanic-Cuban 2 0% 0% Unique Clients | State Avg ▲ > 10% Over State Avg > 10% Under State Avg

Survey Data Not Available

# **Program Activity**

Measure	Actual	1 Yr Ago	Variance %	
Unique Clients	232	193	20%	•
Admits	114	127	-10%	
Discharges	140	54	159%	•

	Jul	Aug	Sep	Oct	Nov	Dec	% Months Submitted
Admissions							100%
Discharges							100%
1 or more Records Submitted to DMHAS							



<sup>\*</sup> State Avg based on 9 Active Office of Forensic Evaluation Programs

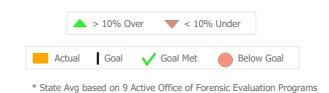
Connecticut Dept of Mental Health and Addiction Services

Reporting Period: July 2023 - December 2023 (Data as of Mar 26, 2024)

# **Program Activity**

Measure	Actual	1 Yr Ago	Variance %	
Unique Clients	14	8	75%	•
Admits	9	6	50%	•
Discharges	9	-		

Data	Jul	Aug	Sep	Oct	Nov		% Months Submitted
Admissions							83%
Discharges							83%
1 or more Records Submitted to DMHAS							



#### **OFE - Bridgeport3**

Office of Forensic Evaluation

Forensic MH - Forensics Community-based - Office of Forensic Evaluation

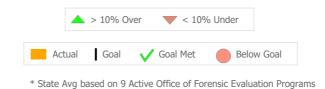
Connecticut Dept of Mental Health and Addiction Services
Program Quality Dashboard

Reporting Period: July 2023 - December 2023 (Data as of Mar 26, 2024)

## **Program Activity**

Measure	Actual	1 Yr Ago	Variance %
Unique Clients	0		
Admits	-	-	
Discharges	-	-	

	a S	Jul			Oct	Nov	Dec	% Months Submitted
Admissions	5							0%
Discharges	6							0%
	1 or more Records Submitted to DMHAS							



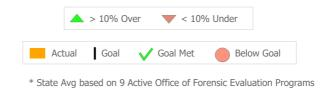
Connecticut Dept of Mental Health and Addiction Services

Forensic MH - Forensics Community-based - Office of Forensic Evaluation

# **Program Activity**

Measure	Actual	1 Yr Ago	Variance %	
Unique Clients	289	288	0%	
Admits	89	105	-15%	•
Discharges	84	80	5%	

	Jul	Aug	Sep	Oct	Nov	Dec	% Months Submitted
Admissions							100%
Discharges							100%
1 or more Records Submitted to DMHAS							




Connecticut Dept of Mental Health and Addiction Services Program Quality Dashboard

Reporting Period: July 2023 - December 2023 (Data as of Mar 26, 2024)

## **Program Activity**

Measure	Actual	1 Yr Ago	Variance %	
Unique Clients	7	9	-22%	•
Admits	-	1	-100%	•
Discharges	1	4	-75%	•





#### **OFE - Hartford3**

Office of Forensic Evaluation

Forensic MH - Forensics Community-based - Office of Forensic Evaluation


Connecticut Dept of Mental Health and Addiction Services Program Quality Dashboard

Reporting Period: July 2023 - December 2023 (Data as of Mar 26, 2024)

# **Program Activity**

Measure	Actual	1 Yr Ago	Variance %
Unique Clients	2	2	0%
Admits	-	-	
Discharges	-	_	

	Jul	Aug Se	ep Oct	Nov	Dy 101	% Months Submitted
Admissions						0%
Discharges						0%
	1 or m					



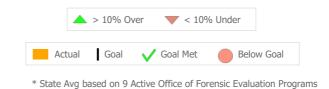
Connecticut Dept of Mental Health and Addiction Services
Program Quality Dashboard

Reporting Period: July 2023 - December 2023 (Data as of Mar 26, 2024)

# **Program Activity**

Measure	Actual	1 Yr Ago	Variance %	
Unique Clients	587	477	23%	•
Admits	68	53	28%	•
Discharges	114	6	1800%	•

	Jul	Aug	Sep	Oct	Nov	Dec	% Months Submitted
Admissions							100%
Discharges							100%



#### **OFE - New Haven2**

Office of Forensic Evaluation

Forensic MH - Forensics Community-based - Office of Forensic Evaluation


Connecticut Dept of Mental Health and Addiction Services Program Quality Dashboard

Reporting Period: July 2023 - December 2023 (Data as of Mar 26, 2024)

# **Program Activity**

Measure	Actual	1 Yr Ago	Variance %	
Unique Clients	1	1	0%	
Admits	-	1	-100%	•
Discharges	-	_		


	a S	Jul			Oct	Nov	Dec	% Months Submitted
Admissions	5							0%
Discharges	6							0%
		1 or mo	ore Record	ds Sub	mitted to	DMHA	S	



# **Program Activity**

Measure	Actual	1 Yr Ago	Variance %	
Unique Clients	147	130	13%	•
Admits	113	99	14%	•
Discharges	106	97	9%	

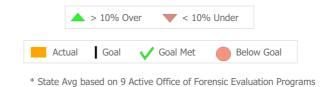
	Jul	Aug	Sep	Oct	Nov	Dec	% Months Submitted
Admissions							100%
Discharges							100%



## **Program Activity**

Measure	Actual	1 Yr Ago	Variance %
Unique Clients	3	3	0%
Admits	3	3	0%
Discharges	1	3	-67% <b>▼</b>

Date	Ju	Jul	Aua	Sep			Dy I	4101 %	Months	Submitted
Admissions		341	7.03	оср		1101	Dec	70	Tionens	50%
Discharges										17%
	1 or more Records Submitted to DMHAS									



Forensic MH - Forensics Community-based - Office of Forensic Evaluation

Connecticut Dept of Mental Health and Addiction Services
Program Quality Dashboard

Reporting Period: July 2023 - December 2023 (Data as of Mar 26, 2024)

## **Program Activity**

Measure	Actual	1 Yr Ago	Variance %
Unique Clients	0		
Admits	-	-	
Discharges	-	-	

	a S	Jul			Oct	Nov	Dec	% Months Submitted
Admissions	5							0%
Discharges	6							0%
		1 or mo	ore Record	ds Sub	mitted to	DMHA	S	

