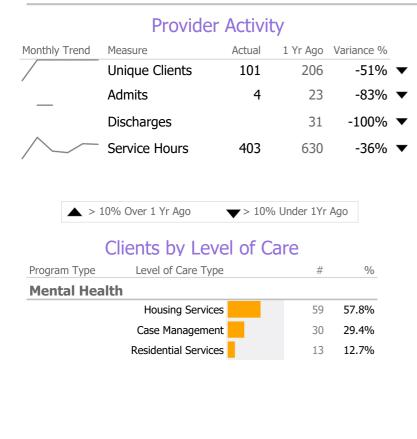
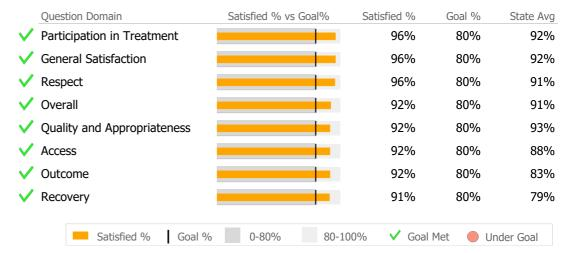
Reporting Period: July 2023 - December 2023 (Data as of Mar 26, 2024)



Consumer Satisfaction Survey (Based on 26 FY23 Surveys)



Client Demographics

Age		#	%	Stat	e Avg	Gender		#	%	Sta	te Avg
18-25		5	5%		8%	Female	•	55	54%		41%
26-34		7	7%	▼	19%	Male		46	46%	▼	59%
35-44		15	15%		24%	Transgender					0%
45-54	•	22	22%		18%						
55-64	•	28	28%		19%						
65+		24	24%		10%	Race		#	%	Sta	te Avg
						Black/African American 📙		50	50%		17%
Ethnicity		#	%	State	Avg	White/Caucasian <mark> </mark>		21	21%	▼	60%
Hispanic-Other		47	47%	▲ 1	10%	Other 📘		17	17%		12%
Non-Hispanic		45	45%	• 6	55%	Multiple Races		12	12%		1%
Hisp-Puerto Rican	•	7	7%	1	10%	Asian		1	1%		1%
Unknown		2	2%	- 1	14%	Am. Indian/Native Alaskan					1%
1		2	270	•		Hawaiian/Other Pacific Islander					0%
Hispanic-Cuban					0%	Unknown					8%
Hispanic-Mexican					1%	•					
,											
		Unique C	lients	Stat	e Avg	▲ > 10% Over State Avg	$\mathbf{\nabla}$	> 10% U	nder St	tate A	vg

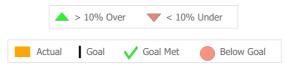
Housing Coordination My Sisters' Place Mental Health - Housing Services - Housing Coordination

Program Activity

Measure	Actual	1 Yr Ago	Variance %
Unique Clients	59	59	0%
Admits	-	-	
Discharges	-	-	

Data Submitted to DMHAS by Month

		Jul	Aug	Sep	Oct	Nov	Dec	% Months Submitted
Admission	5							0%
Discharges	5							0%
		1 or mo	re Recor	ds Subm	nitted to	DMHAS		



* State Avg based on 3 Active Housing Coordination Programs

Mary Seymour Place

My Sisters' Place Mental Health - Case Management - Supportive Housing – Development

Program Quality Dashboard

Connecticut Dept of Mental Health and Addiction Services

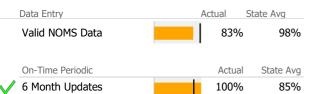
Program Activity

Measure	Actual	1 Yr Ago	Variance %
Unique Clients	15	16	-6%
Admits	1	1	0%
Discharges	-	-	
Service Hours	233	264	-12% 🔻

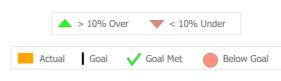
Recovery

	National Recovery Measures (NOMS)	Actual % vs Goal %	Actual	Actual %	Goal %	State Avg	Actual vs Goal
\checkmark	Stable Living Situation		14	93%	85%	92%	8%
	Service Utilization						
		Actual % vs Goal %	Actual	Actual %	Goal %	State Avg	Actual vs Goal
\checkmark	Clients Receiving Services		15	100%	90%	96%	10%

Data Submission Quality







* State Avg based on 68 Active Supportive Housing – Development Programs

Reporting Period: July 2023 - December 2023 (Data as of Mar 26, 2024)

PSH 2022 HUD

My Sisters' Place Mental Health - Case Management - Supportive Housing – Scattered Site Connecticut Dept of Mental Health and Addiction Services

Program Quality Dashboard

Reporting Period: July 2023 - December 2023 (Data as of Mar 26, 2024)

Program Activity

Measure	Actual	1 Yr Ago	Variance %
Unique Clients	0		
Admits	-	-	
Discharges	-	-	
Service Hours	-	-	

Recovery

National Recovery Measures (NOMS)	Actual % vs Goal %	Actual	Actual %	Goal %	State Avg	Actual vs Goal	
Stable Living Situation		N/A	N/A	85%	86%	-85%	
Service Utilization							
	Actual % vs Goal %	Actual	Actual %	Goal %	State Avg	Actual vs Goal	
Clients Receiving Services		N/A	N/A	90%	91%	N/A	

Data Submission Quality

Data Entry	Actual S	state Avg
Valid NOMS Data	N/A	98%
On-Time Periodic	Actual	State Avg
6 Month Updates	N/A	86%

Data Submitted to DMHAS by Month

		501	rug	ocp	000	1101	Dec	70 Honens Submitteed
Admission	IS							0%
Discharge	S							0%
		1 or mo	ore Reco	rds Subn	nitted to	DMHAS		

	> 10% 0	ver 🔻 < 10%	% Under
Actual	Goal	🗸 Goal Met	Below Goal

^{*} State Avg based on 118 Active Supportive Housing – Scattered Site Programs

Reporting Period: July 2023 - December 2023 (Data as of Mar 26, 2024)

Program Activity

Measure	Actual	1 Yr Ago	Variance %	
Unique Clients	13	16	-19% 🔻	,
Admits	-	1	-100% 🔻	,
Discharges	-	3	-100% 🔻	,
Service Hours	118	196	-40% 🔻	•

Data Submission Quality

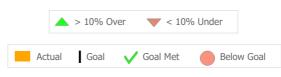
Data Entry	Actual	State Avg
Valid NOMS Data	97%	100%
On-Time Periodic	Actual	State Avg
V 6 Month Updates	92%	90%
Diagnosis	Actual	State Avg
Valid Axis I Diagnosis	100%	92%

Discharge Outcomes

		Actual % vs Goal %	Actual	Actual %	Goal %	State Avg	Actual vs Goal	
	Treatment Completed Successfully		N/A	N/A	50%	69%	N/A	
	Recovery							
	National Recovery Measures (NOMS)	Actual % vs Goal %	Actual	Actual %	Goal %	State Avg	Actual vs Goal	
\checkmark	Social Support		11	85%	60%	87%	25%	
\checkmark	Stable Living Situation		13	100%	85%	97%	15%	
	Employed		1	8%	25%	15%	-17%	
	Improved/Maintained Function Score		8	62%	95%	49%	-33%	
	Service Utilization							
		Actual % vs Goal %	Actual	Actual %	Goal %	State Avg	Actual vs Goal	
\checkmark	Clients Receiving Services		13	100%	90%	98%	10%	

Data Submitted to DMHAS by Month





* State Avg based on 22 Active Residential Support Programs

Program Activity

Measure	Actual	1 Yr Ago	Variance %
Unique Clients	6	7	-14% 🔻
Admits	2	-	
Discharges	-	2	-100% 🔻
Service Hours	6	-	

Service Engagement



Data Submitted to DMHAS by Month

		Jul	Aug	Sep	Oct	Nov	Dec	% Months Submitted
Admissions	5							17%
Discharges	;							0%
Services								33%
		1 or mo	ore Recor	ds Subn	nitted to	DMHAS		

	> 10% 0	ver 🔻 < 100	% Under	
Actual	Goal	V Goal Met	Below	Goal

* State Avg based on 54 Active Outreach & Engagement Programs

Sue Ann Shay Place

My Sisters' Place Mental Health - Case Management - Supportive Housing – Development Connecticut Dept of Mental Health and Addiction Services

Reporting Period: July 2023 - December 2023 (Data as of Mar 26, 2024)

Program Quality Dashboard

Program Activity

Measure	Actual	1 Yr Ago	Variance %	
Unique Clients	15	15	0%	
Admits	1	2	-50% 🔻	
Discharges	-	2	-100% 🔻	
Service Hours	46	171	-73% 🔻	

Data Submission Quality



Recovery

	National Recovery Measures (NOMS)	Actual % vs Goal %	Actual	Actual %	Goal %	State Avg	Actual vs Goal	
\checkmark	Stable Living Situation		15	100%	85%	92%	15%	
	Service Utilization							
		Actual % vs Goal %	Actual	Actual %	Goal %	State Avg	Actual vs Goal	
	Clients Receiving Services		13	87%	90%	96%	-3%	



	> 10% 0	ver 🔻 < 10%	% Under	
Actual	Goal	V Goal Met	Below Goal	

* State Avg based on 68 Active Supportive Housing – Development Programs