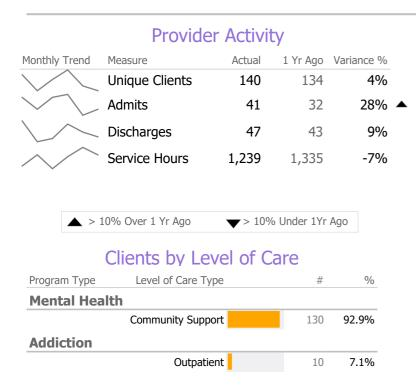
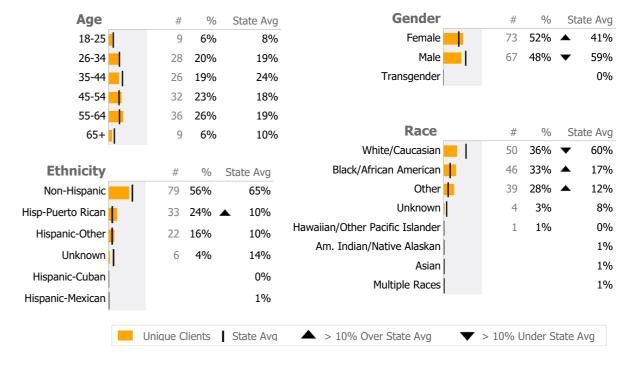
Connecticut Dept of Mental Health and Addiction Services
Provider Quality Dashboard

Reporting Period: July 2023 - December 2023 (Data as of Mar 26, 2024)





# Client Demographics



#### 370 Beach Road OP -100210

LifeBridge Community Services (formerly FSW Inc) Addiction - Outpatient - Standard Outpatient Connecticut Dept of Mental Health and Addiction Services Program Quality Dashboard

Reporting Period: July 2023 - December 2023 (Data as of Mar 26, 2024)

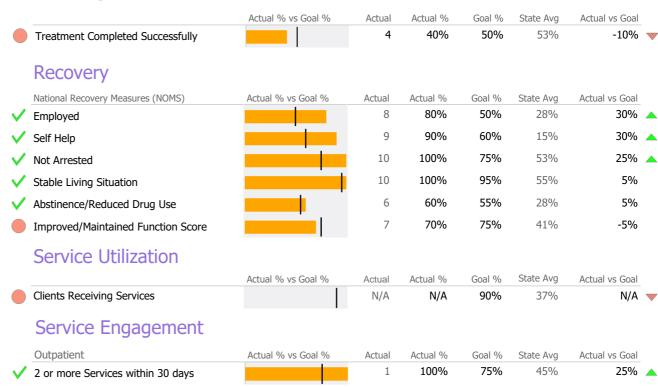
### **Program Activity**

Measure	Actual	1 Yr Ago	Variance %	
Unique Clients	10	21	-52%	lacktriangle
Admits	1	5	-80%	•
Discharges	10	10	0%	
Service Hours	44	168	-74%	•

# **Data Submission Quality**

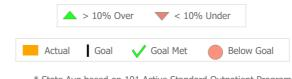
Data Entry		Actual	State Avg
✓ Valid NOMS Data		100%	88%
✓ Valid TEDS Data		100%	75%
	•		
On-Time Periodic		Actual	State Avg
6 Month Updates		N/A	10%
Diagnosis		Actual	State Avg
✓ Valid Axis I Diagnosis		100%	99%

## **Discharge Outcomes**



Data Submitted to DMHAS by Month





<sup>\*</sup> State Avg based on 101 Active Standard Outpatient Programs

### **Community Supp Prog107280**

LifeBridge Community Services (formerly FSW Inc)

Mental Health - Community Support - CSP

### Connecticut Dept of Mental Health and Addiction Services Program Quality Dashboard

Reporting Period: July 2023 - December 2023 (Data as of Mar 26, 2024)

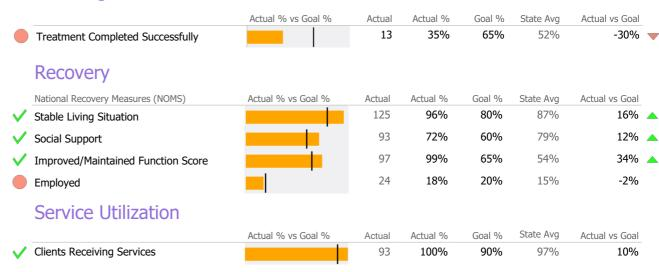
# **Program Activity**

Measure	Actual	1 Yr Ago	Variance %	
Unique Clients	130	114	14%	•
Admits	40	27	48%	•
Discharges	37	33	12%	•
Service Hours	1,194	1,168	2%	

# **Data Submission Quality**

Data Entry	Actual S	State Avg
✓ Valid NOMS Data	99%	91%
On-Time Periodic	Actual	State Avg
✓ 6 Month Updates	100%	80%
Diagnosis	Actual	State Avg
√ Valid Axis I Diagnosis	100%	98%

### Discharge Outcomes



Data Submitted to DMHAS by Month





\* State Avg based on 35 Active CSP Programs