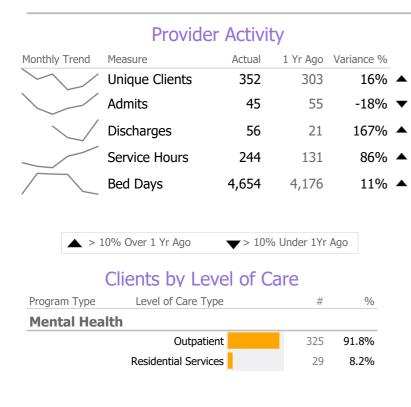
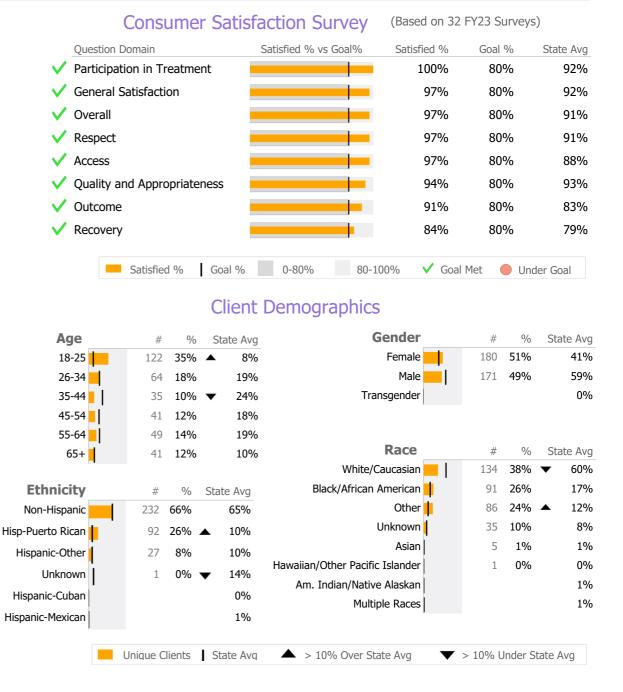
Reporting Period: July 2023 - December 2023 (Data as of Mar 26, 2024)





#### Eli's Retreat 610242

Hartford Hospital

Mental Health - Residential Services - MH Intensive Res. Rehabilitation

Connecticut Dept of Mental Health and Addiction Services Program Quality Dashboard

Reporting Period: July 2023 - December 2023 (Data as of Mar 26, 2024)

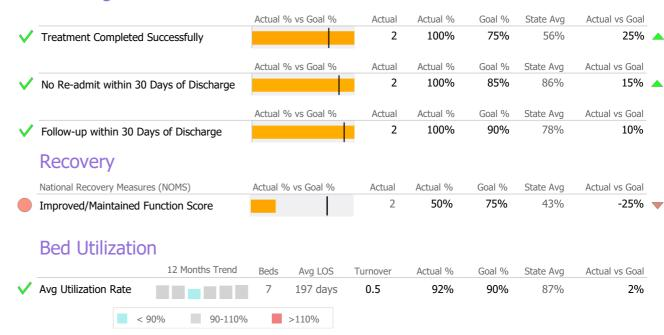
#### **Program Activity**

Measure	Actual	1 Yr Ago	Variance %	
Unique Clients	8	10	-20%	$\blacksquare$
Admits	4	3	33%	•
Discharges	2	5	-60%	•
Bed Days	1,189	937	27%	•

# **Data Submission Quality**

Data Entry	Actual	State Avg
Valid NOMS Data	N/A	98%
On-Time Periodic	Actua	ıl State Avg
6 Month Updates	0%	90%
Diagnosis	Actua	I State Avg
√ Valid Axis I Diagnosis	100%	94%

#### **Discharge Outcomes**



#### Data Submitted to DMHAS by Month





\* State Avg based on 38 Active MH Intensive Res. Rehabilitation Programs

Reporting Period: July 2023 - December 2023 (Data as of Mar 26, 2024)

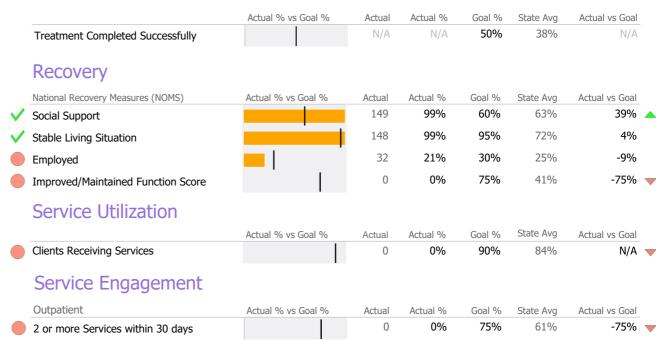
# **Program Activity**

Measure	Actual	1 Yr Ago	Variance %	
Unique Clients	150	147	2%	
Admits	-	7	-100%	•
Discharges	-	1	-100%	•
Service Hours	_	_		

# **Data Submission Quality**

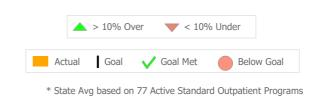
Data Entry	Actual 9	State Avg
✓ Valid NOMS Data	100%	90%
On-Time Periodic	Actual	State Avg
6 Month Updates	11%	52%
Diagnosis	Actual	State Avg
✓ Valid Axis I Diagnosis	100%	97%

### Discharge Outcomes



Data Submitted to DMHAS by Month





# Connecticut Dept of Mental Health and Addiction Services Program Quality Dashboard

Reporting Period: July 2023 - December 2023 (Data as of Mar 26, 2024)

# **Program Activity**

Measure	Actual	1 Yr Ago	Variance %	
Unique Clients	129	93	39%	•
Admits	26	30	-13%	•
Discharges	43	3	1333%	•
Service Hours	244	131	86%	•


# **Data Submission Quality**

Data Entry	Actual	State Avg
✓ Valid NOMS Data	100%	90%
On-Time Periodic	Actua	I State Avg
6 Month Updates	84%	52%

#### Discharge Outcomes



#### Data Submitted to DMHAS by Month





<sup>\*</sup> State Avg based on 77 Active Standard Outpatient Programs

### Connecticut Dept of Mental Health and Addiction Services Program Quality Dashboard

Reporting Period: July 2023 - December 2023 (Data as of Mar 26, 2024)

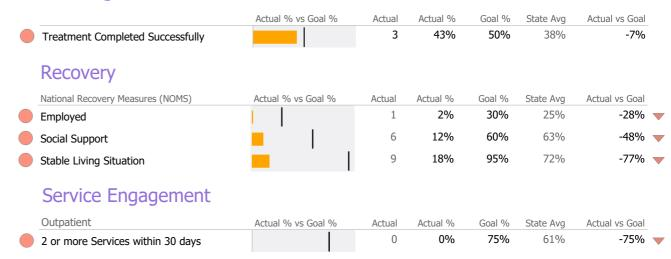
# **Program Activity**

Measure	Actual	1 Yr Ago	Variance %	
Unique Clients	49	36	36%	•
Admits	13	9	44%	•
Discharges	7	6	17%	•

# **Data Submission Quality**

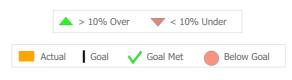
Data Entry	Actual	State Avg
✓ Valid NOMS Data	989	% 90%
On-Time Periodic	Actu	ial State Avg
6 Month Updates	00	% 52%

#### Discharge Outcomes









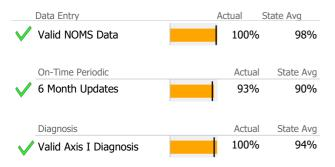
\* State Avg based on 77 Active Standard Outpatient Programs

Reporting Period: July 2023 - December 2023 (Data as of Mar 26, 2024)

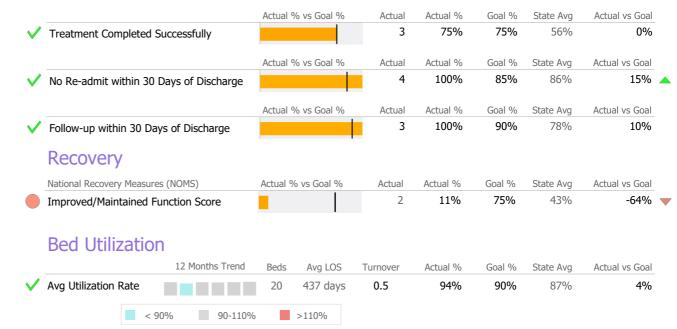
# **Program Activity**

Measure	Actual	1 Yr Ago	Variance %	
Unique Clients	21	24	-13%	▼
Admits	2	6	-67%	•
Discharges	4	6	-33%	•
Bed Days	3,465	3,239	7%	

# **Data Submission Quality**



#### **Discharge Outcomes**



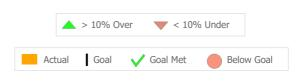
Data Submitted to DMHAS by Month

Jul Aug Sep Oct Nov Dec % Months Submitted

Imissions

33%





<sup>\*</sup> State Avg based on 38 Active MH Intensive Res. Rehabilitation Programs