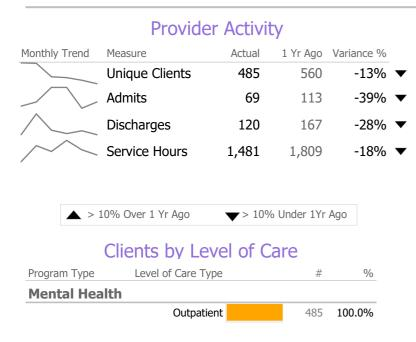
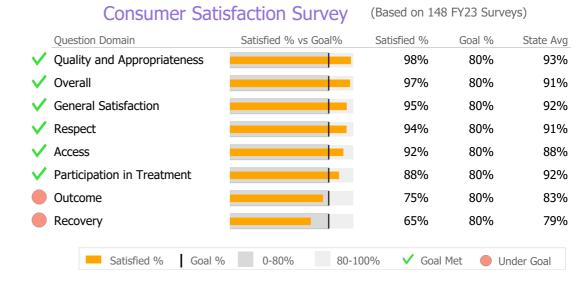
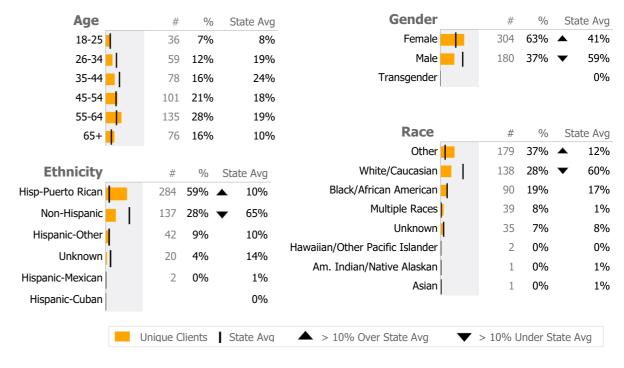
Reporting Period: July 2023 - December 2023 (Data as of Mar 26, 2024)





# Client Demographics



#### **Mental Health Outpatient608210**

Hartford Behavioral Health

Mental Health - Outpatient - Standard Outpatient

## Connecticut Dept of Mental Health and Addiction Services Program Quality Dashboard

Reporting Period: July 2023 - December 2023 (Data as of Mar 26, 2024)

### **Program Activity**

Measure	Actual	1 Yr Ago	Variance %	
Unique Clients	485	560	-13%	•
Admits	69	113	-39%	•
Discharges	120	167	-28%	•
Service Hours	1.481	1.809	-18%	•


# **Data Submission Quality**

Data Entry	Actual	State Avg
Valid NOMS Data	79%	90%
On-Time Periodic	Actua	State Avg
6 Month Updates	43%	52%
Diagnosis	Actua	State Avg
✓ Valid Axis I Diagnosis	100%	97%

# Discharge Outcomes



#### Data Submitted to DMHAS by Month





<sup>\*</sup> State Avg based on 77 Active Standard Outpatient Programs