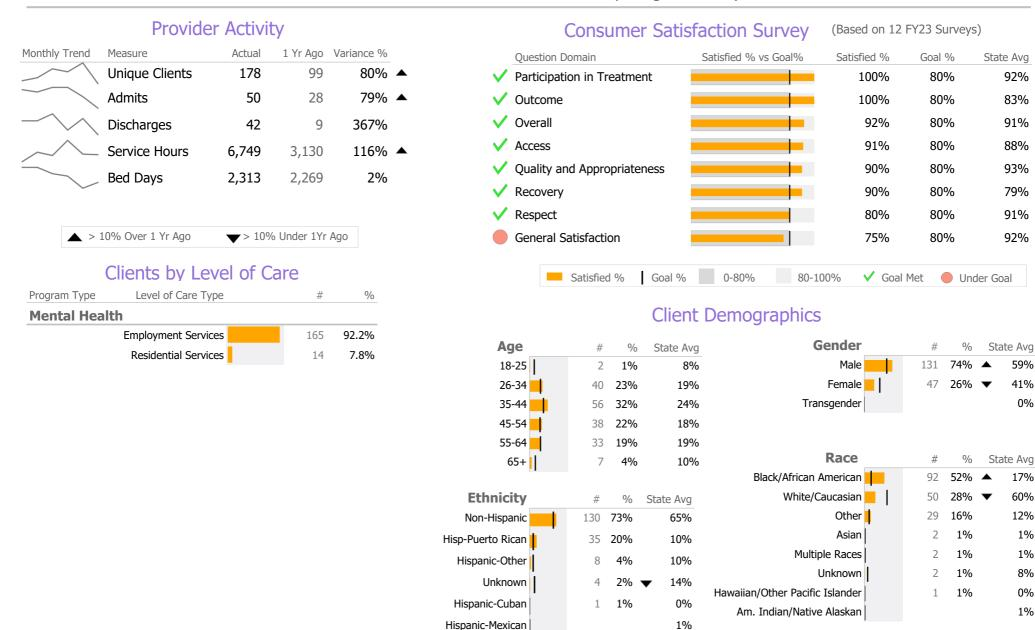
Reporting Period: July 2023 - December 2023 (Data as of Mar 26, 2024)



Unique Clients State Avg

▲ > 10% Over State Avg

▼ > 10% Under State Avg

165 Ocean Tr.SupvApts 109-250

Goodwill of Western and Northern CT Inc.

Mental Health - Residential Services - Supervised Apartments

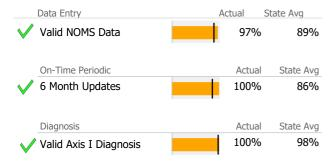
Connecticut Dept of Mental Health and Addiction Services Program Quality Dashboard

Reporting Period: July 2023 - December 2023 (Data as of Mar 26, 2024)

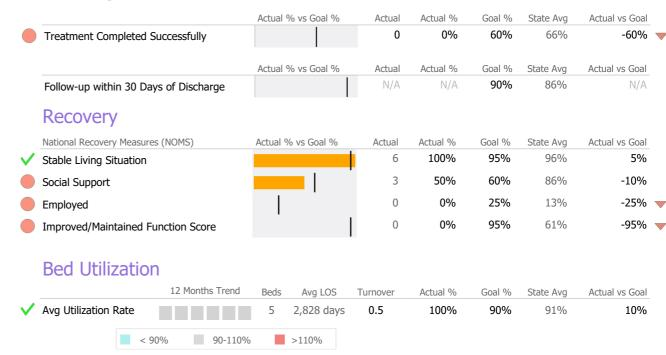
Program Activity

Measure	Actual	1 Yr Ago	Variance %	
Unique Clients	6	5	20%	•
Admits	1	-		
Discharges	1	-		
Bed Days	921	920	0%	

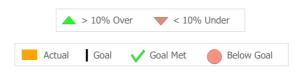
Data Submission Quality



Discharge Outcomes







^{*} State Avg based on 83 Active Supervised Apartments Programs

ABI/TBI Manchester House109165

Goodwill of Western and Northern CT Inc.

Mental Health - Residential Services - Group Home

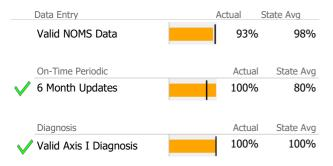
Connecticut Dept of Mental Health and Addiction Services Program Quality Dashboard

Reporting Period: July 2023 - December 2023 (Data as of Mar 26, 2024)

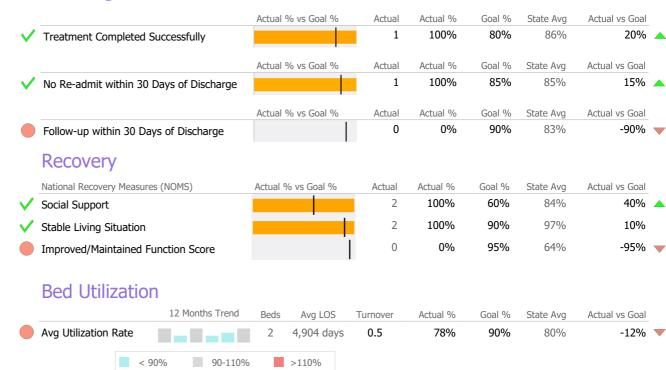
Program Activity

Measure	Actual	1 Yr Ago	Variance %
Unique Clients	2	2	0%
Admits	-	-	
Discharges	1	-	
Bed Days	288	368	-22% ▼

Data Submission Quality

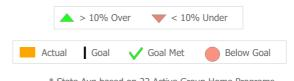


Discharge Outcomes









^{*} State Avg based on 22 Active Group Home Programs

Cheshire House-Marion Rd109165

Goodwill of Western and Northern CT Inc.

Mental Health - Residential Services - Group Home

Connecticut Dept of Mental Health and Addiction Services Program Quality Dashboard

90%

100%

80%

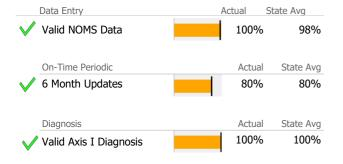
10%

Reporting Period: July 2023 - December 2023 (Data as of Mar 26, 2024)

Program Activity

Measure	Actual	1 Yr Ago	Variance %	
Unique Clients	5	5	0%	
Admits	-	1	-100%	•
Discharges	-	-		
Bed Days	920	797	15%	•

Data Submission Quality



Discharge Outcomes

✓ Avg Utilization Rate

		Actual 9	% vs Goal %	Actual	Actual %	Goal %	State Avg	Actual vs Goal	
Treatment Completed Su	ccessfully			N/A	N/A	80%	86%	N/A	
		Actual %	% vs Goal %	Actual	Actual %	Goal %	State Avg	Actual vs Goal	
No Re-admit within 30 Da	ays of Discharge			N/A	N/A	85%	85%	N/A	
		Actual %	% vs Goal %	Actual	Actual %	Goal %	State Avg	Actual vs Goal	
Follow-up within 30 Days	of Discharge			N/A	N/A	90%	83%	N/A	
Recovery									
National Recovery Measures	(NOMS)	Actual %	vs Goal %	Actual	Actual %	Goal %	State Avg	Actual vs Goal	
Social Support				4	80%	60%	84%	20%	4
Stable Living Situation				5	100%	90%	97%	10%	
Improved/Maintained Fun	ction Score			0	0%	95%	64%	-95%	
Bed Utilization									
	12 Months Trend	Beds	Avg LOS	Turnover	Actual %	Goal %	State Avg	Actual vs Goal	

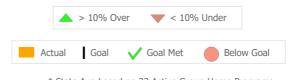
2,403 days

>110%

0.5

Data Submitted to DMHAS by Month





90-110%

< 90%

^{*} State Avg based on 22 Active Group Home Programs

Employment Services Hartford

Goodwill of Western and Northern CT Inc.

Mental Health - Employment Services - Employment Services

Connecticut Dept of Mental Health and Addiction Services Program Quality Dashboard

Reporting Period: July 2023 - December 2023 (Data as of Mar 26, 2024)

Program Activity

Measure	Actual	1 Yr Ago	Variance %	
Unique Clients	94	23	309%	•
Admits	36	23	57%	•
Discharges	23	-		
Service Hours	3,724	547		

Recovery



Data Submission Quality

Data Entry	Actual	State Avg
Valid NOMS Data	91%	93%
On-Time Periodic	Actual	State Avg
✓ 6 Month Updates	100%	77%





^{*} State Avg based on 37 Active Employment Services Programs

Goodwill Employment Services

Goodwill of Western and Northern CT Inc.

Mental Health - Employment Services - Employment Services

Connecticut Dept of Mental Health and Addiction Services Program Quality Dashboard

Reporting Period: July 2023 - December 2023 (Data as of Mar 26, 2024)

Program Activity

Measure	Actual	1 Yr Ago	Variance %	
Unique Clients	71	63	13%	•
Admits	13	4	225%	•
Discharges	17	9	89%	•
Service Hours	3,025	2,583	17%	•

Recovery



Data Submission Quality

Data Entry	Actual	State Avg
✓ Valid NOMS Data	97%	93%
On-Time Periodic	Actual	State Avg
6 Month Updates	100%	77%





^{*} State Avg based on 37 Active Employment Services Programs

The Wellness Program

Goodwill of Western and Northern CT Inc.

Mental Health - Residential Services - Supervised Apartments

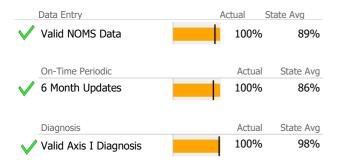
Connecticut Dept of Mental Health and Addiction Services Program Quality Dashboard

Reporting Period: July 2023 - December 2023 (Data as of Mar 26, 2024)

Program Activity

Measure	Actual	1 Yr Ago	Variance %
Unique Clients	1	1	0%
Admits	-	-	
Discharges	-	-	
Bed Days	184	184	0%

Data Submission Quality



Discharge Outcomes

		Actual % vs Goal %	Actual	Actual %	Goal %	State Avg	Actual vs Goal
	Treatment Completed Successfully		N/A	N/A	60%	66%	N/A
		Actual % vs Goal %	Actual	Actual %	Goal %	State Avg	Actual vs Goal
	Follow-up within 30 Days of Discharge		N/A	N/A	90%	86%	N/A
	Recovery						
	National Recovery Measures (NOMS)	Actual % vs Goal %	Actual	Actual %	Goal %	State Avg	Actual vs Goal
/	Employed		1	100%	25%	13%	75%
V	Social Support		1	100%	60%	86%	40%
/	Stable Living Situation		1	100%	95%	96%	5%
	Improved/Maintained Function Score		0	0%	95%	61%	-95%
	Bed Utilization						
	12 Months Trend	Beds Avg LOS	Turnover	Actual %	Goal %	State Avg	Actual vs Goal
\	Avg Utilization Rate	1 3,470 days	0.5	100%	90%	91%	10%
	< 90% 90-110%	>110%					





^{*} State Avg based on 83 Active Supervised Apartments Programs