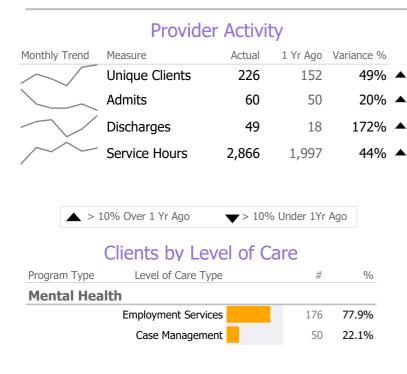
Goodwill of Southern New England

North Haven, CT

Connecticut Dept of Mental Health and Addiction Services
Provider Quality Dashboard

Reporting Period: July 2023 - December 2023 (Data as of Mar 26, 2024)





Gender Age # State Avg # % State Avg 149 67% 59% 18-25 4 2% 8% Male 26-34 Female 73 33% 41% 53 23% 19% 26% Transgender 0% 35-44 59 24% 45-54 35 15% 18% 55-64 61 27% 19% **Race** % State Avg 65+ 14 6% 10% White/Caucasian 98 43% 60% 17% **Ethnicity** Black/African American 42% # % State Avg 12% 88% 🔺 Other 23 10% Non-Hispanic 199 65% 3% 1% Multiple Races Hisp-Puerto Rican 19 8% 10% Asian 3 1% 1% Hispanic-Other 6 3% 10% Unknown 0% 8% Hispanic-Mexican 2 1% 1% Am. Indian/Native Alaskan 1% Hispanic-Cuban 0% Hawaiian/Other Pacific Islander 0% Unknown 14%

▲ > 10% Over State Avg

▼ > 10% Under State Avg

Unique Clients State Avg

Employment Services Southeast

Goodwill of Southern New England

Mental Health - Employment Services - Employment Services

Connecticut Dept of Mental Health and Addiction Services Program Quality Dashboard

Reporting Period: July 2023 - December 2023 (Data as of Mar 26, 2024)

Program Activity

Measure	Actual	1 Yr Ago	Variance %	
Unique Clients	81	29	179%	_
Admits	29	29	0%	
Discharges	23	2	1050%	•
Service Hours	1,249	466	168%	•

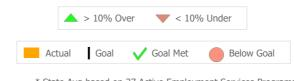
Recovery

Receiving Services		58	100%	90%	93%	10%
	Actual % vs Goal %	Actual	Actual %	Goal %	State Avg	Actual vs Goal
ice Utilization						
ed		22	27%	35%	43%	-8%
Recovery Measures (NOMS)	Actual % vs Goal %	Actual	Actual %	Goal %	State Avg	Actual vs Goal

Data Submission Quality

Data Entry	Actual	State Avg
✓ Valid NOMS Data	98%	93%
On-Time Periodic	Actual	State Avg
√ 6 Month Updates	100%	77%





* State Avg based on 37 Active Employment Services Programs

IDEA-Work Services New Haven

Goodwill of Southern New England

Mental Health - Employment Services - Employment Services

Connecticut Dept of Mental Health and Addiction Services Program Quality Dashboard

Reporting Period: July 2023 - December 2023 (Data as of Mar 26, 2024)

Program Activity

Measure	Actual	1 Yr Ago	Variance %	
Unique Clients	74	68	9%	
Admits	11	9	22%	^
Discharges	11	10	10%	
Service Hours	1,289	1,179	9%	


Recovery

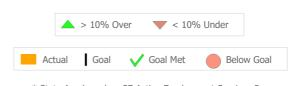


Data Submission Quality

Data Entry	Actual	State Avg
✓ Valid NOMS Data	989	% 93%
On-Time Periodic	Actu	al State Avg
6 Month Updates	969	% 77%

Data Submitted to DMHAS by Month





* State Avg based on 37 Active Employment Services Programs

SHP-Work Services New Haven 906-271

Goodwill of Southern New England

Mental Health - Employment Services - Employment Services

Connecticut Dept of Mental Health and Addiction Services Program Quality Dashboard

Reporting Period: July 2023 - December 2023 (Data as of Mar 26, 2024)

Program Activity

Measure	Actual	1 Yr Ago	Variance %	
Unique Clients	22	18	22%	•
Admits	7	2	250%	•
Discharges	1	1	0%	
Service Hours	327	352	-7%	

Recovery



Data Submission Quality

Data Entry	Actual	State Avg
✓ Valid NOMS Data	100%	93%
On-Time Periodic	Actual	State Avg
6 Month Updates	100%	77%

Data Submitted to DMHAS by Month





^{*} State Avg based on 37 Active Employment Services Programs

TIC - Urban Initiative 323

Goodwill of Southern New England

Mental Health - Case Management - Outreach & Engagement

Connecticut Dept of Mental Health and Addiction Services
Program Quality Dashboard

Reporting Period: July 2023 - December 2023 (Data as of Mar 26, 2024)

Program Activity

Measure	Actual	1 Yr Ago	Variance %	
Unique Clients	50	37	35%	•
Admits	13	10	30%	•
Discharges	14	5	180%	•
Service Hours	_	-		

Service Engagement



Data Submitted to DMHAS by Month

Jul Aug Sep Oct Nov Dec % Months Submitted

Admissions 33%

Discharges 100%

Services 100%

