Reporting Period: July 2023 - December 2023 (Data as of Mar 26, 2024)

Provider Activity Consumer Satisfaction Survey (Based on 309 FY23 Surveys) Monthly Trend Measure Actual 1 Yr Ago Variance % Question Domain Satisfied % vs Goal% Satisfied % Goal % State Avg **Unique Clients** 485 588 **-18%** ▼ General Satisfaction 95% 80% 92% -54% ▼ Admits 118 257 Participation in Treatment 95% 80% 92% **-44%** ▼ Access 93% 80% 88% Discharges 108 193 Overall 92% 80% 91% Service Hours 1,824 2% 1,786 Quality and Appropriateness 92% 80% 93% 36,842 S.Rehab/PHP/IOP 38,595 -5% Respect 92% 80% 91% Outcome 84% 80% 83% ▲ > 10% Over 1 Yr Ago ▼ > 10% Under 1Yr Ago Recovery 83% 80% 79% Clients by Level of Care 0-80% 80-100% ✓ Goal Met Satisfied % Goal % Under Goal Program Type Level of Care Type % Client Demographics **Mental Health** Social Rehabilitation 424 75.4% Gender Age # State Avg # % State Avg **Employment Services** 90 16.0% 290 60% 59% 18-25 26 5% 8% Male Education Support 30 5.3% 26-34 Female 195 40% 41% 79 16% 19% Case Management 18 3.2% 19% Transgender 0% 35-44 90 24% 45-54 95 20% 18% 55-64 131 27% 19% **Race** % State Avg # 65+ 13% 10% 64 221 46% White/Caucasian 60% 17% **Ethnicity** Black/African American 197 41% # % State Avg 12% 79% 🔺 Other 50 10% Non-Hispanic 384 65% 8% Unknown 6 1% Hisp-Puerto Rican 67 14% 10% Asian 5 1% 1% Hispanic-Other 22 5% 10% Multiple Races 5 1% 1% Unknown 2% 🔻 14% Hawaiian/Other Pacific Islander 0% 0% Hispanic-Mexican 0% 1% Am. Indian/Native Alaskan 1% Hispanic-Cuban 0% 1 0%

Unique Clients State Avg

▲ > 10% Over State Avg

▼ > 10% Under State Avg

Fellowship Inn Homeless Voc Srvs 907271

Fellowship Place Inc.

Mental Health - Employment Services - Employment Services

Connecticut Dept of Mental Health and Addiction Services Program Quality Dashboard

Reporting Period: July 2023 - December 2023 (Data as of Mar 26, 2024)

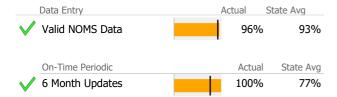
Program Activity

Measure	Actual	1 Yr Ago	Variance %	
Unique Clients	14	14	0%	
Admits	4	8	-50% ▼	
Discharges	8	4	100% 🔺	
Service Hours	111	118	-6%	

Recovery

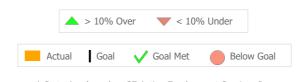
	National Recovery Measures (NOMS)	Actual % vs Goal %	Actual	Actual %	Goal %	State Avg	Actual vs Goal
	Employed		3	21%	35%	43%	-14%
	Service Utilization						
		Actual % vs Goal %	Actual	Actual %	Goal %	State Avg	Actual vs Goal
/	Clients Receiving Services		6	100%	90%	93%	10%

Data Submission Quality





1 or more Records Submitted to DMHAS



Fellowship Inn Soc.Rehab907282

Fellowship Place Inc.

Mental Health - Social Rehabilitation - Social Rehabilitation

Connecticut Dept of Mental Health and Addiction Services
Program Quality Dashboard

Reporting Period: July 2023 - December 2023 (Data as of Mar 26, 2024)

Program Activity

Measure	Actual	1 Yr Ago	Variance %
Unique Clients	93	199	-53% ▼
Admits	30	119	-75% ▼
Discharges	23	110	-79% ▼
Service Hours	-	-	
Social Rehab/PHP/IOP Days	12,937	13,834	-6%

Service Utilization



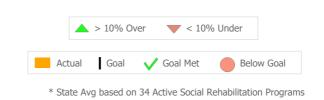
Data Submitted to DMHAS by Month

Jul Aug Sep Oct Nov Dec % Months Submitted

Admissions 83%

Discharges 67%

Services 100%



Fellowship Place Commons

Fellowship Place Inc.

Mental Health - Case Management - Supportive Housing - Scattered Site

Connecticut Dept of Mental Health and Addiction Services Program Quality Dashboard

Reporting Period: July 2023 - December 2023 (Data as of Mar 26, 2024)

Program Activity

Measure	Actual	1 Yr Ago	Variance %
Unique Clients	9	10	-10%
Admits	1	4	-75% ▼
Discharges	1	1	0%
Service Hours	325	301	8%

Recovery

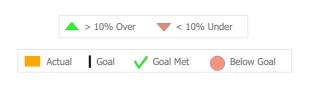
	National Recovery Measures (NOMS)	Actual % vs Goal %	Actual	Actual %	Goal %	State Avg	Actual vs Goal
V	Stable Living Situation		9	100%	85%	86%	15% 🔺
	Service Utilization						
		Actual % vs Goal %	Actual	Actual %	Goal %	State Avg	Actual vs Goal
V	Clients Receiving Services		8	100%	90%	91%	10%

Data Submission Quality

Data Entry	Actual	State Avg
✓ Valid NOMS Data	100%	% 98%
On-Time Periodic	Actu	al State Avg
6 Month Updates	1009	% 86%

Data Submitted to DMHAS by Month





* State Avg based on 118 Active Supportive Housing – Scattered Site Programs

Fellowship Place Westville

Fellowship Place Inc.

Mental Health - Case Management - Supportive Housing - Development

Connecticut Dept of Mental Health and Addiction Services Program Quality Dashboard

Reporting Period: July 2023 - December 2023 (Data as of Mar 26, 2024)

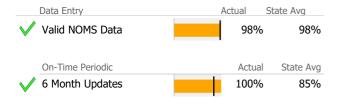
Program Activity

Measure	Actual	1 Yr Ago	Variance %	
Unique Clients	9	9	0%	
Admits	1	1	0%	
Discharges	-	1	-100% 🔻	
Service Hours	576	406	42% 🔺	

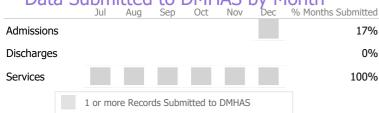
Recovery

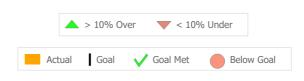
V	Clients Receiving Services		9	100%	90%	96%	10%	
		Actual % vs Goal %	Actual	Actual %	Goal %	State Avg	Actual vs Goal	
	Service Utilization							
V	Stable Living Situation		9	100%	85%	92%	15%	_
	National Recovery Measures (NOMS)	Actual % vs Goal %	Actual	Actual %	Goal %	State Avg	Actual vs Goal	

Data Submission Quality



Data Submitted to DMHAS by Month





* State Avg based on 68 Active Supportive Housing - Development Programs

Reporting Period: July 2023 - December 2023 (Data as of Mar 26, 2024)


Program Activity

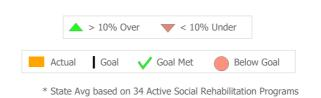
Measure	Actual	1 Yr Ago	Variance %
Unique Clients	336	322	4%
Admits	49	70	-30% ▼
Discharges	41	35	17% 🔺
Service Hours	-	-	
Social Rehab/PHP/IOP Days	23,905	24,761	-3%

Service Utilization



Data Submitted to DMHAS by Month





Supported Educ - Reg 2 907276

Fellowship Place Inc.

Mental Health - Education Support - Education Support

Connecticut Dept of Mental Health and Addiction Services Program Quality Dashboard

Reporting Period: July 2023 - December 2023 (Data as of Mar 26, 2024)

Program Activity

Measure	Actual	1 Yr Ago	Variance %	
Unique Clients	30	38	-21%	•
Admits	9	13	-31%	•
Discharges	9	9	0%	
Service Hours	269	428	-37%	•

Recovery

	National Recovery Measures (NOMS)	Actual % vs Goal %	Actual	Actual %	Goal %	State Avg	Actual vs Goal
/	Enrolled in Educational Program		18	60%	35%	76%	25% 🔺
	Service Utilization						
		Actual % vs Goal %	Actual	Actual %	Goal %	State Avg	Actual vs Goal
/	Clients Receiving Services		21	100%	90%	97%	10%

Data Submission Quality

Data Entry	Actual	State Avg
✓ Valid NOMS Data	100%	6 98%
On-Time Periodic	Actua	al State Avg
6 Month Updates	92%	6 99%

Data Submitted to DMHAS by Month





^{*} State Avg based on 5 Active Education Support Programs

Vocational Services

Fellowship Place Inc.

Mental Health - Employment Services - Employment Services

Connecticut Dept of Mental Health and Addiction Services Program Quality Dashboard

Reporting Period: July 2023 - December 2023 (Data as of Mar 26, 2024)

Program Activity

Measure	Actual	1 Yr Ago	Variance %	
Unique Clients	77	84	-8%	
Admits	24	42	-43%	•
Discharges	26	33	-21%	•
Service Hours	544	533	2%	

Recovery



Data Submission Quality

Data Entry	Actual	Actual State Avg	
✓ Valid NOMS Data	98%	93%	
On-Time Periodic	Actual	State Avg	
6 Month Updates	93%	77%	

Data Submitted to DMHAS by Month





^{*} State Avg based on 37 Active Employment Services Programs