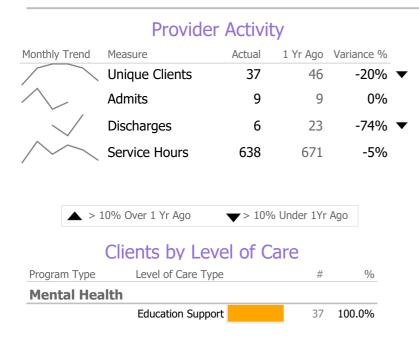
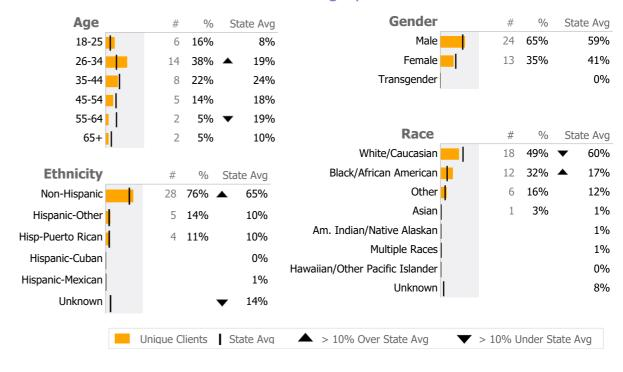
Connecticut Dept of Mental Health and Addiction Services
Provider Quality Dashboard

Reporting Period: July 2023 - December 2023 (Data as of Mar 26, 2024)





# Client Demographics



#### **Supported Education 609272**

Easter Seals of Capital Region and Eastern CT Mental Health - Education Support - Education Support Connecticut Dept of Mental Health and Addiction Services Program Quality Dashboard

90%

97%

10%

Reporting Period: July 2023 - December 2023 (Data as of Mar 26, 2024)

100%

## **Program Activity**

Measure	Actual	1 Yr Ago	Variance %	
Unique Clients	37	32	16%	•
Admits	9	9	0%	
Discharges	6	9	-33%	•
Service Hours	638	671	-5%	

# Recovery

Clients Receiving Services

	National Recovery Measures (NOMS)	Actual % vs Goal %	Actual	Actual %	Goal %	State Avg	Actual vs Goal
<b>/</b>	Enrolled in Educational Program		28	76%	35%	76%	41%
	Service Utilization						
		Actual % vs Goal %	Actual	Actual %	Goal %	State Avg	Actual vs Goal

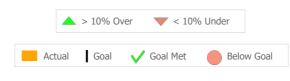
31

### **Data Submission Quality**

Data Entry	Actual	State Avg	
✓ Valid NOMS Data	100%	98%	
On-Time Periodic	Actual	State Avg	
6 Month Updates	100%	99%	

### Data Submitted to DMHAS by Month





<sup>\*</sup> State Avg based on 5 Active Education Support Programs