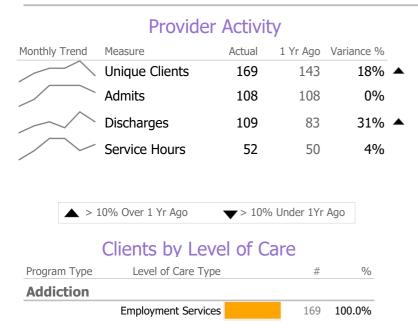
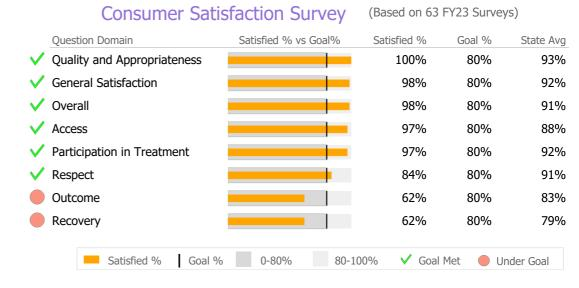
Council of Churches Greater Bridgeport

Bridgeport, CT


Connecticut Dept of Mental Health and Addiction Services
Provider Quality Dashboard

Reporting Period: July 2023 - December 2023 (Data as of Mar 26, 2024)





Client Demographics



CoOp Ctr Projecto Nueva 441480

Council of Churches Greater Bridgeport

Addiction - Employment Services - Employment Services

Connecticut Dept of Mental Health and Addiction Services Program Quality Dashboard

Reporting Period: July 2023 - December 2023 (Data as of Mar 26, 2024)

Program Activity

Measure	Actual	1 Yr Ago	Variance %	
Unique Clients	169	143	18%	•
Admits	108	108	0%	
Discharges	109	83	31%	•
Service Hours	52	50	4%	

Recovery


National Recovery Measures (NOMS)	Actual % vs Goal %	Actual	Actual %	Goal %	State Avg	Actual vs Goal	
Employed		0	0%	35%	29%	-35%	_
Service Utilization							

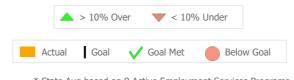
Actual % vs Goal % Actual % Goal % State Avg Actual vs Goal Clients Receiving Services 54 90% 90% 87% 0%

Data Submission Quality

Data Entry	Actual	State Avg
✓ Valid NOMS Data	100%	6 92%
On-Time Periodic	Actua	al State Avg
6 Month Updates	0%	64%

Data Submitted to DMHAS by Month





^{*} State Avg based on 9 Active Employment Services Programs