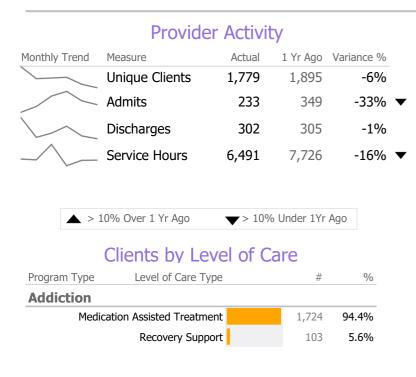
Connecticut Dept of Mental Health and Addiction Services
Provider Quality Dashboard

Reporting Period: July 2023 - December 2023 (Data as of Mar 26, 2024)





Gender Age # State Avg # % State Avg 63% 59% 18-25 19 1% 8% Male 1,110 663 37% 26-34 Female 41% 315 18% 19% 33% Transgender 0% 35-44 592 24% 45-54 22% 18% 399 55-64 319 18% 19% **Race** # % State Avg 65+ 8% 10% 135 1,508 85% White/Caucasian 60% Other **Ethnicity** 131 7% 12% # % State Avg 7% 17% 1,354 Black/African American 126 Non-Hispanic 76% 65% 0% 1% Asian 6 Hisp-Puerto Rican 176 10% 10% Am. Indian/Native Alaskan 0% 1% Hispanic-Other 8% 10% 138 Hawaiian/Other Pacific Islander 3 0% 0% Unknown 109 6% 14% Unknown 1 0% 8% Hispanic-Mexican 2 0% 1% Multiple Races 1% Hispanic-Cuban 0%

▲ > 10% Over State Avg

▼ > 10% Under State Avg

Unique Clients State Avg

Dnbry MM 1.3 051723

Connecticut Counseling Centers Inc.

Addiction - Medication Assisted Treatment - Methadone Maintenance

Connecticut Dept of Mental Health and Addiction Services Program Quality Dashboard

Reporting Period: July 2023 - December 2023 (Data as of Mar 26, 2024)

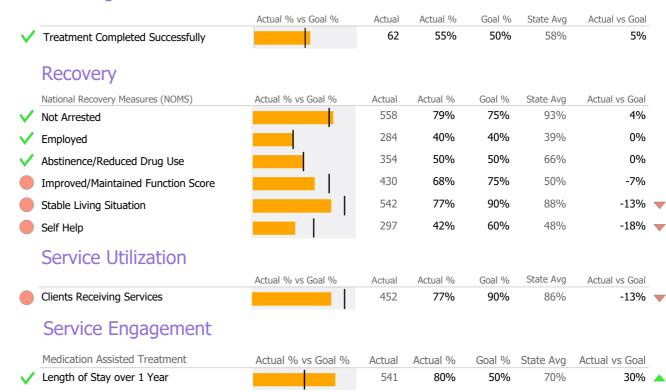
Program Activity

Measure	Actual	1 Yr Ago	Variance %
Unique Clients	677	730	-7%
Admits	96	105	-9%
Discharges	113	110	3%
Service Hours	2,542	1,838	38% ▲

Data Submission Quality

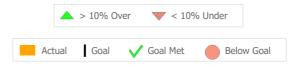
Data Entry	Actual	State Avg
✓ Valid NOMS Data	100%	6 99%
✓ Valid TEDS Data	100%	6 98%
On-Time Periodic	Actua	al State Avg
6 Month Updates	73%	74%
Diagnosis	Actua	al State Avg
✓ Valid Axis I Diagnosis	100%	6 100%

Discharge Outcomes



Data Submitted to DMHAS by Month

		Jul	Aug	Sep	Oct	Nov	Dec	% Months Submitted
Admission	S							100%
Discharges	5							100%
Services								100%
		1 or mo	re Recor	ds Subm	nitted to	DMHAS		



^{*} State Avg based on 38 Active Methadone Maintenance Programs

Reporting Period: July 2023 - December 2023 (Data as of Mar 26, 2024)

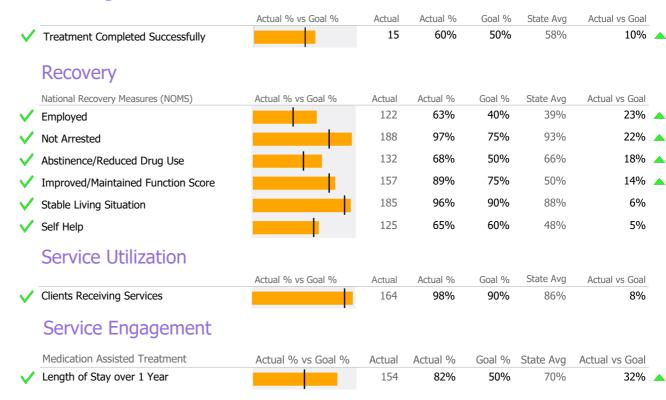
Program Activity

Measure	Actual	1 Yr Ago	Variance %	
Unique Clients	188	204	-8%	
Admits	20	25	-20%	•
Discharges	25	28	-11%	•
Service Hours	1,436	1,014	42%	•

Data Submission Quality

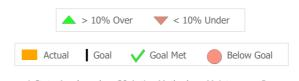
Data Entry	Actual State	e Avg
✓ Valid NOMS Data	100%	99%
✓ Valid TEDS Data	100%	98%
	<u> </u>	
On-Time Periodic	Actual S	tate Avg
✓ 6 Month Updates	97%	74%
Diagnosis	Actual S	tate Avg
Valid Axis I Diagnosis	99%	100%

Discharge Outcomes



Data Submitted to DMHAS by Month





^{*} State Avg based on 38 Active Methadone Maintenance Programs

Reporting Period: July 2023 - December 2023 (Data as of Mar 26, 2024)

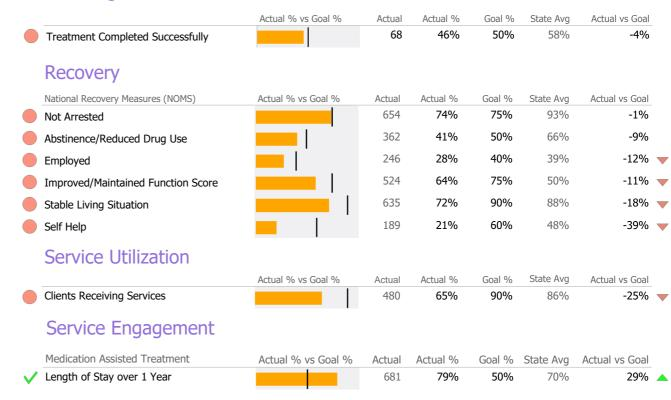
Program Activity

Measure	Actual	1 Yr Ago	Variance %	
Unique Clients	866	899	-4%	
Admits	100	129	-22%	•
Discharges	149	150	-1%	
Service Hours	2,423	4,768	-49%	•

Data Submission Quality

Actual	State Avg
99%	99%
100%	6 98%
Actua	al State Avg
62%	74%
•	
Actua	State Avg
100%	6 100%
	99% 100% Actua 62% Actua

Discharge Outcomes



Data Submitted to DMHAS by Month





^{*} State Avg based on 38 Active Methadone Maintenance Programs