
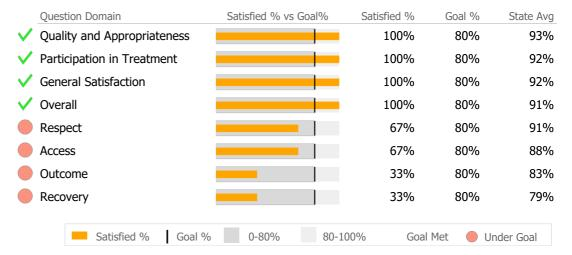
#### **Community Health Center Inc.**

Middletown, CT

Reporting Period: July 2023 - December 2023 (Data as of Mar 26, 2024)



### Consumer Satisfaction Survey (Based on 3 FY23 Surveys)



### **Client Demographics**

Age		#	%	Stat	te Avg	Gender		#	%	State Avg
18-25		2	6%		8%	Male		17	55%	59%
26-34		4	13%		19%	Female		14	45%	41%
35-44		4	13%	▼	24%	Transgender				0%
45-54		5	16%		18%					
55-64		10	32%		19%					
65+ 📘		6	19%		10%	Race		#	%	State Avg
						White/Caucasian	•	20	65%	60%
Ethnicity		#	%	State	Avg	Black/African American 📕		8	26%	17%
Non-Hispanic		26	84%		65%	Other <mark> </mark>		2	6%	12%
Hispanic-Other	•	2	6%		10%	Asian		1	3%	1%
Hisp-Puerto Rican		2	6%		10%	Am. Indian/Native Alaskan				1%
Unknown		1	3%	_	14%	Multiple Races				1%
		1	570	•		Hawaiian/Other Pacific Islander				0%
Hispanic-Cuban					0%	Unknown				8%
Hispanic-Mexican					1%					
,										
		Unique C	lients	Stat	e Avg	▲ > 10% Over State Avg	▼ > 10	)% L	Inder St	ate Avg

Variances in data may be indicative of operational adjustments related to the pandemic.

#### Case Management 302294

Community Health Center Inc. Mental Health - Case Management - Standard Case Management

Reporting Period: July 2023 - December 2023 (Data as of Mar 26, 2024)

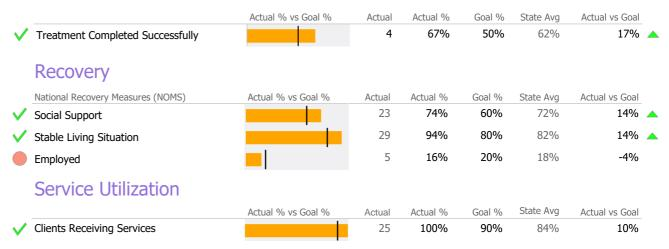
# Program Activity

Measure	Actual	1 Yr Ago	Variance %
Unique Clients	31	29	7%
Admits	4	2	100% 🔺
Discharges	6	5	20% 🔺
Service Hours	383	565	-32% 🔻

## Data Submission Quality

Data Entry	Actual	State Avg
Valid NOMS Data	100%	93%
On-Time Periodic	Actual	State Avg
6 Month Updates	0%	66%

## Discharge Outcomes





	. > 10% O	ver 🔻 < 100	% Under
Actual	Goal	V Goal Met	Below Goal

\* State Avg based on 24 Active Standard Case Management Programs