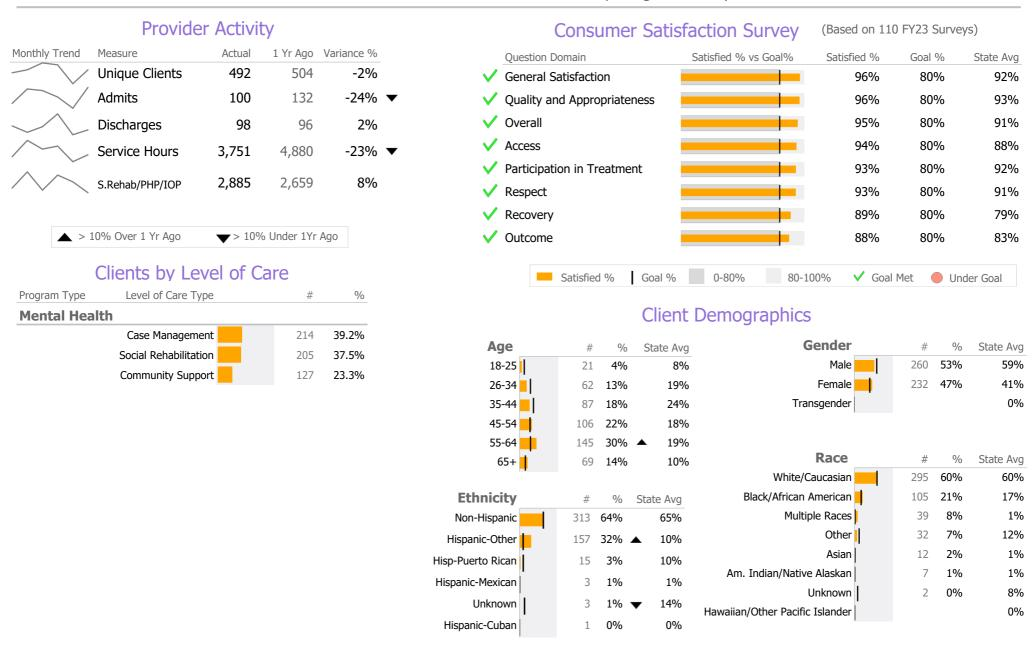
Connecticut Dept of Mental Health and Addiction Services
Provider Quality Dashboard

Reporting Period: July 2023 - December 2023 (Data as of Mar 26, 2024)



Unique Clients State Avg

▲ > 10% Over State Avg

▼ > 10% Under State Avg

#### **CCR/FUSE**

Catholic Charities of Fairfield County Inc.

Mental Health - Case Management - Supportive Housing - Development

# Connecticut Dept of Mental Health and Addiction Services Program Quality Dashboard

Reporting Period: July 2023 - December 2023 (Data as of Mar 26, 2024)

# **Program Activity**

Measure	Actual	1 Yr Ago	Variance %	
Unique Clients	9	8	13%	<b>_</b>
Admits	1	1	0%	
Discharges	2	3	-33%	•
Service Hours	91	224	-60%	•

### Recovery

Clients Receiving Services		6	86%	90%	96%	-4%	
	Actual % vs Goal %	Actual	Actual %	Goal %	State Avg	Actual vs Goal	
Service Utilization							
Stable Living Situation		6	67%	85%	92%	-18%	4
National Recovery Measures (NOMS)	Actual % vs Goal %	Actual	Actual %	Goal %	State Avg	Actual VS Goal	

## **Data Submission Quality**

Data Entry	Actual	State Avg
✓ Valid NOMS Data	98	% 98%
On-Time Periodic	Actu	ıal State Avg
6 Month Updates	83'	% 85%





\* State Avg based on 68 Active Supportive Housing – Development Programs

#### **CCR/FUSE Program**

Catholic Charities of Fairfield County Inc.

Mental Health - Case Management - Supportive Housing - Scattered Site

Connecticut Dept of Mental Health and Addiction Services
Program Quality Dashboard

Reporting Period: July 2023 - December 2023 (Data as of Mar 26, 2024)

## **Program Activity**

Measure	Actual	1 Yr Ago	Variance %	
Unique Clients	41	37	11%	•
Admits	7	2	250%	•
Discharges	6	5	20%	•
Service Hours	409	314	30%	•

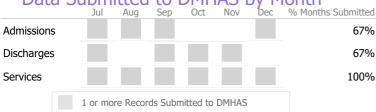
# Recovery

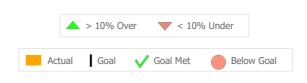
/	Clients Receiving Services		35	100%	90%	91%	10%
		Actual % vs Goal %	Actual	Actual %	Goal %	State Avg	Actual vs Goal
	Service Utilization						
	Stable Living Situation		33	80%	85%	86%	-5%
	National Recovery Measures (NOMS)	Actual % vs Goal %	Actual	Actual %	Goal %	State Avg	Actual vs Goal

### **Data Submission Quality**

Data Entry	Actual	State Avg
✓ Valid NOMS Data	100%	% 98%
On-Time Periodic	Actu	al State Avg
6 Month Updates	1009	% 86%

### Data Submitted to DMHAS by Month





\* State Avg based on 118 Active Supportive Housing - Scattered Site Programs

### **Community Support 502285**

Catholic Charities of Fairfield County Inc.

Mental Health - Community Support - CSP

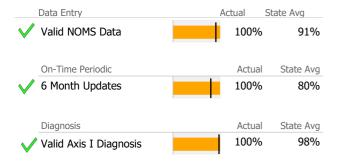
Connecticut Dept of Mental Health and Addiction Services Program Quality Dashboard

Reporting Period: July 2023 - December 2023 (Data as of Mar 26, 2024)

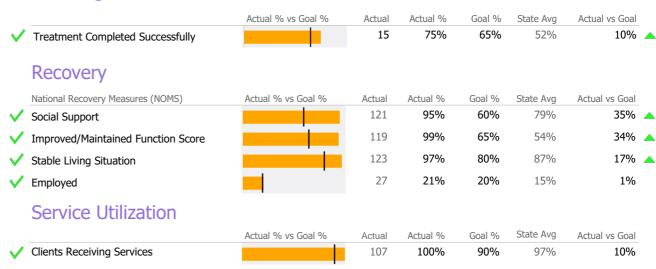
# **Program Activity**

Measure	Actual	1 Yr Ago	Variance %	
Unique Clients	127	127	0%	
Admits	7	16	-56%	•
Discharges	20	6	233%	•
Service Hours	2,437	3,561	-32%	•

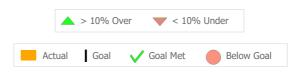
# **Data Submission Quality**



### Discharge Outcomes







<sup>\*</sup> State Avg based on 35 Active CSP Programs

#### **Conger House**

Catholic Charities of Fairfield County Inc.

Mental Health - Case Management - Supportive Housing - Scattered Site

Connecticut Dept of Mental Health and Addiction Services
Program Quality Dashboard

Reporting Period: July 2023 - December 2023 (Data as of Mar 26, 2024)

# **Program Activity**

Measure	Actual	1 Yr Ago	Variance %	
Unique Clients	10	9	11% 🔺	
Admits	1	-		
Discharges	1	2	-50% <b>~</b>	
Service Hours	89	47	89% 🔺	

# Recovery

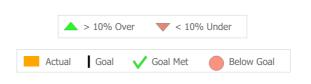
1	Clients Receiving Services		9	100%	90%	91%	10%
		Actual % vs Goal %	Actual	Actual %	Goal %	State Avg	Actual vs Goal
	Service Utilization						
	Stable Living Situation		7	70%	85%	86%	-15%
	National Recovery Measures (NOMS)	Actual % vs Goal %	Actual	Actual %	Goal %	State Avg	Actual vs Goal

### **Data Submission Quality**

Data Entry	Actual	State Avg
✓ Valid NOMS Data	100%	98%
On-Time Periodic	Actua	l State Avg
6 Month Updates	100%	86%

### Data Submitted to DMHAS by Month





<sup>\*</sup> State Avg based on 118 Active Supportive Housing - Scattered Site Programs

#### DRA-2

Catholic Charities of Fairfield County Inc.

Mental Health - Case Management - Supportive Housing - Scattered Site

### Connecticut Dept of Mental Health and Addiction Services Program Quality Dashboard

Reporting Period: July 2023 - December 2023 (Data as of Mar 26, 2024)

# **Program Activity**

Measure	Actual	1 Yr Ago	Variance %	
Unique Clients	8	9	-11%	lacktriangle
Admits	-	1	-100%	•
Discharges	-	1	-100%	•
Service Hours	39	186	-79%	•

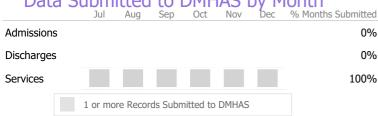
## Recovery

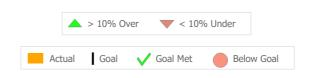
	Challe Linia - Citaration		7	88%	85%	86%	3%
V	Stable Living Situation		/	0070	0370	0070	370
	Service Utilization						
		Actual % vs Goal %	Actual	Actual %	Goal %	State Avg	Actual vs Goal
	Clients Receiving Services		7	88%	90%	91%	-2%

### **Data Submission Quality**

Data Entry	Actual	State Avg
Valid NOMS Data	N/A	98%
On-Time Periodic	Actua	I State Avg
6 Month Updates	0%	86%

### Data Submitted to DMHAS by Month





<sup>\*</sup> State Avg based on 118 Active Supportive Housing - Scattered Site Programs

#### Grass Plain St. HOT 502-294

Catholic Charities of Fairfield County Inc.

Mental Health - Case Management - Outreach & Engagement

Connecticut Dept of Mental Health and Addiction Services
Program Quality Dashboard

Reporting Period: July 2023 - December 2023 (Data as of Mar 26, 2024)

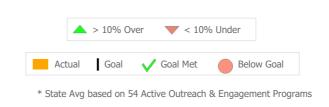
# **Program Activity**

Measure	Actual	1 Yr Ago	Variance %
Unique Clients	22	40	<b>-45% ▼</b>
Admits	4	26	-85% ▼
Discharges	7	10	-30% ▼
Service Hours	55	117	<b>-53%</b> ▼

# Service Engagement







#### **Merton Homes**

Catholic Charities of Fairfield County Inc.

Mental Health - Case Management - Supportive Housing - Development

Connecticut Dept of Mental Health and Addiction Services
Program Quality Dashboard

Reporting Period: July 2023 - December 2023 (Data as of Mar 26, 2024)

# **Program Activity**

Measure	Actual	1 Yr Ago	Variance %	
Unique Clients	16	15	7%	
Admits	1	2	-50%	•
Discharges	2	1	100%	•
Service Hours	225	13		

# Recovery

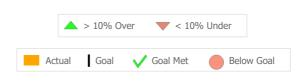
	National Recovery Measures (NOMS)	Actual % vs Goal %	Actual	Actual %	Goal %	State Avg	Actual vs Goal	
<b>~</b>	Stable Living Situation		16	100%	85%	92%	15%	•
	Service Utilization							
		Actual % vs Goal %	Actual	Actual %	Goal %	State Avg	Actual vs Goal	
	Clients Receiving Services		14	100%	90%	96%	10%	

### **Data Submission Quality**

Data Entry	Actual	State Avg
✓ Valid NOMS Data	100%	98%
On-Time Periodic	Actua	l State Avg
6 Month Updates	100%	85%

### Data Submitted to DMHAS by Month





\* State Avg based on 68 Active Supportive Housing – Development Programs

### **New Heights Soc Re 502-280**

Catholic Charities of Fairfield County Inc.

Mental Health - Social Rehabilitation - Social Rehabilitation

Connecticut Dept of Mental Health and Addiction Services
Program Quality Dashboard

Reporting Period: July 2023 - December 2023 (Data as of Mar 26, 2024)

# **Program Activity**

Measure	Actual	1 Yr Ago	Variance %	
Unique Clients	205	198	4%	
Admits	37	25	48% 🔺	
Discharges	24	22	9%	
Service Hours	-	4	-100% 🔻	
Social Rehab/PHP/IOP Days	2,885	2,659	8%	

### Service Utilization



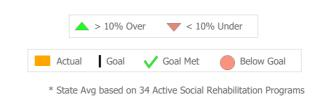
Data Submitted to DMHAS by Month

Jul Aug Sep Oct Nov Dec % Months Submitted

Admissions 100%

Discharges 50%

Services 100%



#### **PATH - CM - Outreach and Eng**

Catholic Charities of Fairfield County Inc.

Mental Health - Case Management - Outreach & Engagement

Connecticut Dept of Mental Health and Addiction Services
Program Quality Dashboard

Reporting Period: July 2023 - December 2023 (Data as of Mar 26, 2024)

# **Program Activity**

Measure	Actual	1 Yr Ago	Variance %	
Unique Clients	98	106	-8%	
Admits	40	51	-22% <b>▼</b>	7
Discharges	34	43	-21%	7
Service Hours	300	310	-3%	

# Service Engagement



Data Submitted to DMHAS by Month

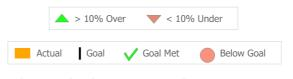
Jul Aug Sep Oct Nov Dec % Months Submitted

Admissions 100%

Discharges 100%

Services 100%

1 or more Records Submitted to DMHAS



<sup>\*</sup> State Avg based on 54 Active Outreach & Engagement Programs

### **Pilots Housing Development**

Catholic Charities of Fairfield County Inc.

Mental Health - Case Management - Supportive Housing - Scattered Site

Connecticut Dept of Mental Health and Addiction Services
Program Quality Dashboard

Reporting Period: July 2023 - December 2023 (Data as of Mar 26, 2024)

# **Program Activity**

Measure	Actual	1 Yr Ago	Variance %	
Unique Clients	9	7	29%	•
Admits	2	-		
Discharges	2	1	100%	•
Service Hours	107	55	94%	•


# Recovery

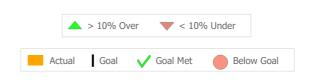
./	Clients Receiving Services		7	100%	90%	91%	10%
		Actual % vs Goal %	Actual	Actual %	Goal %	State Avg	Actual vs Goal
	Service Utilization						
	Stable Living Situation		7	78%	85%	86%	-7%
	National Recovery Measures (NOMS)	Actual % Vs Goal %	Actual	Actual %	Goal %	State Avg	Actual vs Goal

### **Data Submission Quality**

Data Entry	Actual	State Avg
✓ Valid NOMS Data	100	% 98%
On-Time Periodic	Acti	ual State Avg
6 Month Updates	100	% 86%

### Data Submitted to DMHAS by Month





<sup>\*</sup> State Avg based on 118 Active Supportive Housing - Scattered Site Programs

#### **SOAR - COVID 19**

Catholic Charities of Fairfield County Inc.

Mental Health - Case Management - Outreach & Engagement

Connecticut Dept of Mental Health and Addiction Services
Program Quality Dashboard

Reporting Period: July 2023 - December 2023 (Data as of Mar 26, 2024)

# **Program Activity**

Measure	Actual	1 Yr Ago	Variance %	
Unique Clients	4	9	<b>-</b> 56% <b>▼</b>	
Admits	-	8	-100% 🔻	
Discharges	-	2	-100% 🔻	
Service Hours	-	49	-100% 🔻	

### Service Engagement

Homeless Outreach	Actual % vs Goal %	Actual	Actual %	Goal %	State Avg	Actual vs Goal
at least 1 Service within 180 days		0	0%	50%	92%	-50%

Data Submitted to DMHAS by Month
Jul Aug Sep Oct Nov Dec % Months Submitted

