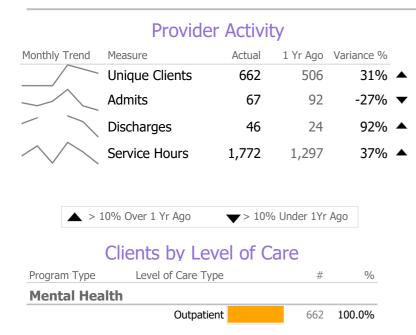
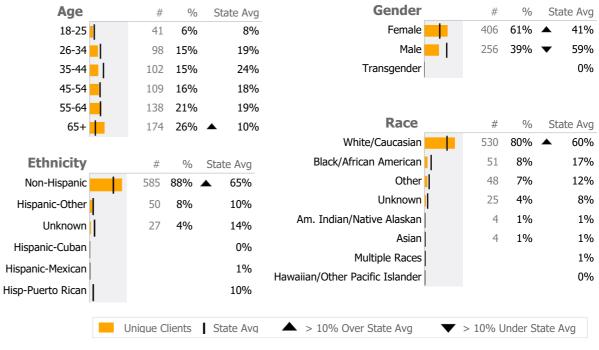
Reporting Period: July 2023 - December 2023 (Data as of Mar 26, 2024)





Client Demographics



326 Washington St. OP 401-210

Backus Hospital

Mental Health - Outpatient - Standard Outpatient

Connecticut Dept of Mental Health and Addiction Services Program Quality Dashboard

Reporting Period: July 2023 - December 2023 (Data as of Mar 26, 2024)

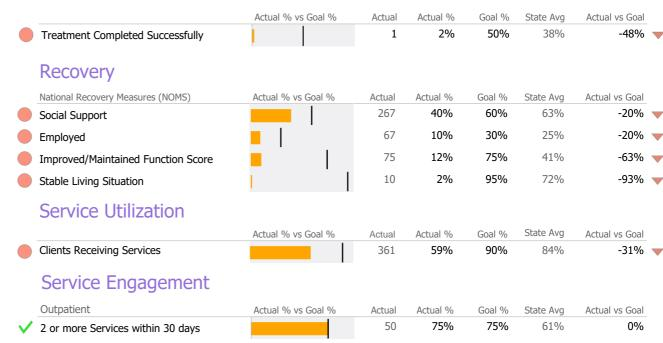
Program Activity

Measure	Actual	1 Yr Ago	Variance %	
Unique Clients	662	506	31%	•
Admits	67	92	-27%	•
Discharges	46	24	92%	•
Service Hours	1,772	1,297	37%	•


Data Submission Quality

Data Entry	Actual S	State Avg
Valid NOMS Data	59%	90%
On-Time Periodic	Actual	State Avg
6 Month Updates	17%	52%
Diagnosis	Actual	State Avg
✓ Valid Axis I Diagnosis	100%	97%

Discharge Outcomes



Data Submitted to DMHAS by Month





^{*} State Avg based on 77 Active Standard Outpatient Programs