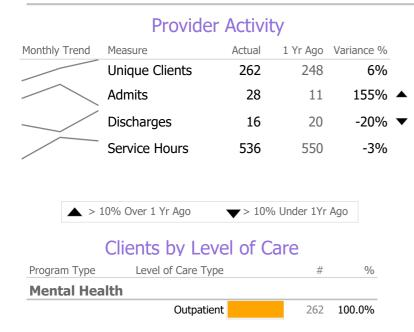
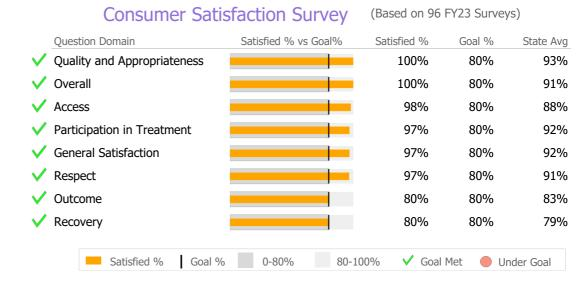
#### **Yale University-Behavioral Health**

New Haven, CT


Connecticut Dept of Mental Health and Addiction Services
Provider Quality Dashboard

Reporting Period: July 2023 - September 2023 (Data as of Dec 26, 2023)





# Client Demographics



#### **Outpatient Services**

Yale University-Behavioral Health
Mental Health - Outpatient - Standard Outpatient

Connecticut Dept of Mental Health and Addiction Services Program Quality Dashboard

Reporting Period: July 2023 - September 2023 (Data as of Dec 26, 2023)

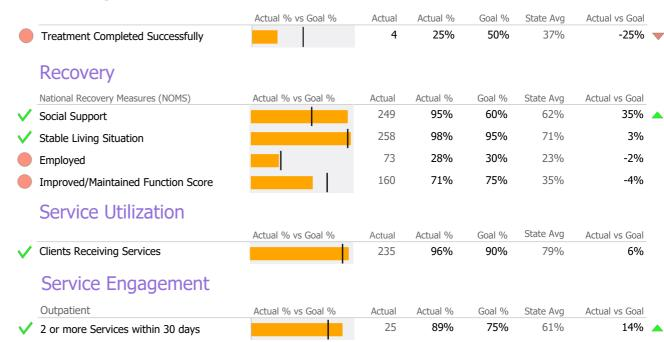
### **Program Activity**

Measure	Actual	1 Yr Ago	Variance %
Unique Clients	262	248	6%
Admits	28	11	155% 🔺
Discharges	16	20	-20% <b>▼</b>
Service Hours	536	550	-3%

# **Data Submission Quality**

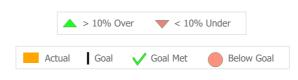
Data Entry Actua		Actual	State Avg	
✓ Valid NOMS Data		99%	91%	
On-Time Periodic		Actual	State Avg	
✓ 6 Month Updates		99%	55%	
Diagnosis		Actual	State Avg	
✓ Valid Axis I Diagnosis		100%	97%	

# Discharge Outcomes



#### Data Submitted to DMHAS by Month

Data	Jul	Aug	Sep	% Months Submitted	TOTTETT		
Admissions				100%			
Discharges				100%			
Services				100%			
1 or more Records Submitted to DMHAS							



<sup>\*</sup> State Avg based on 75 Active Standard Outpatient Programs