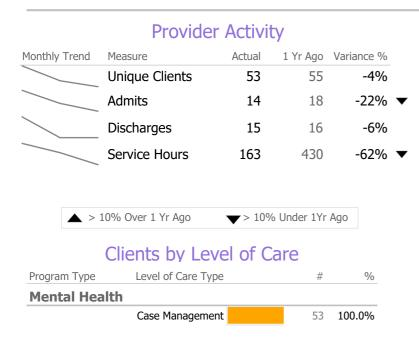

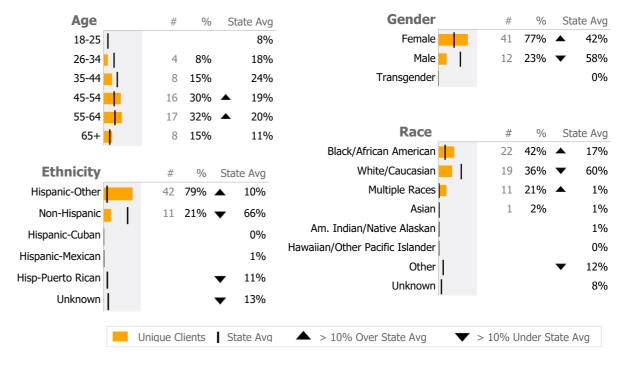
Reporting Period: July 2023 - September 2023 (Data as of Dec 26, 2023)





Client Demographics



Emergency Shelter OR 628294

YWCA of Hartford

Mental Health - Case Management - Outreach & Engagement

Connecticut Dept of Mental Health and Addiction Services Program Quality Dashboard

Reporting Period: July 2023 - September 2023 (Data as of Dec 26, 2023)

Program Activity

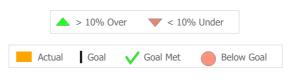
Measure	Actual	1 Yr Ago	Variance %
Unique Clients	32	35	-9%
Admits	12	17	-29% ▼
Discharges	12	16	-25% ▼
Service Hours	110	247	-55% ▼

Service Engagement



Data Submitted to DMHAS by Month

Data	Jul	Aug	Sep	% Months Submitted	TOTTETT
Admissions				100%	
Discharges				100%	
Services				100%	
	1 or more Records Submitted to DMHAS				



^{*} State Avg based on 52 Active Outreach & Engagement Programs

Goal %

State Avg

Actual vs Goal

Reporting Period: July 2023 - September 2023 (Data as of Dec 26, 2023)

Actual %

Program Activity

Measure	Actual	1 Yr Ago	Variance %	
Unique Clients	21	20	5%	
Admits	2	1	100%	•
Discharges	3	-		
Service Hours	53	183	-71%	•

Recovery

National Recovery Measures (NOMS)

V	Stable Living Situation		20	95%	85%	91%	10%
	Service Utilization						
		Actual % vs Goal %	Actual	Actual %	Goal %	State Avg	Actual vs Goal
V	Clients Receiving Services		20	100%	90%	94%	10%

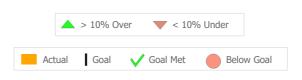
Actual % vs Goal %

Data Submission Quality

Data Entry	Actual State Avg
✓ Valid NOMS Data	100% 99%
On-Time Periodic	Actual State Avg
6 Month Updates	100% 79%

Data Submitted to DMHAS by Month





* State Avg based on 68 Active Supportive Housing - Development Programs