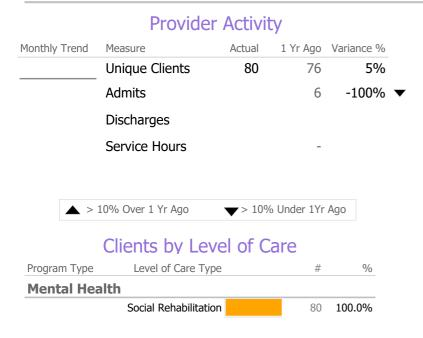
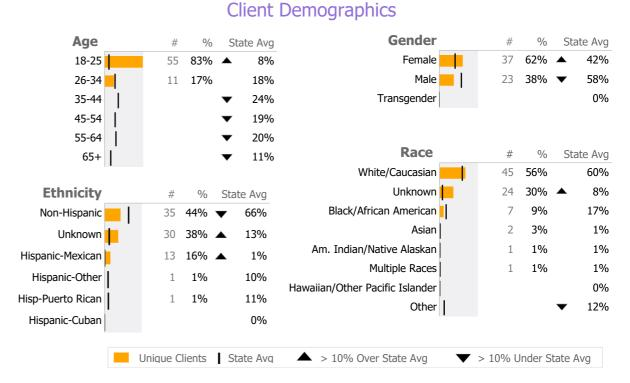
Reporting Period: July 2023 - September 2023 (Data as of Dec 26, 2023)





Survey Data Not Available

Triangle Community Center - Soc. Rehab

Triangle Community Center

Mental Health - Social Rehabilitation - Social Rehabilitation

Connecticut Dept of Mental Health and Addiction Services Program Quality Dashboard

Reporting Period: July 2023 - September 2023 (Data as of Dec 26, 2023)

Program Activity

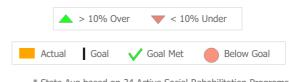
Measure	Actual	1 Yr Ago	Variance %	
Unique Clients	80	76	5%	
Admits	-	6	-100%	•
Discharges	-	-		
Service Hours	-	-		
Social Rehab/PHP/IOP Days	0	0		

Service Utilization

	Actual % vs Goal %	Actual	Actual %	Goal %	State Avg	Actual vs Goal	
Clients Receiving Services		0	0%	90%	67%	N/A	

Data Submitted to DMHAS by Month

		Jul	Aug	Sep	% Months Submitted
Admission	S				0%
Discharges				0%	
Services					0%
		1 or mo	re Recor	ds Subr	mitted to DMHAS



^{*} State Avg based on 34 Active Social Rehabilitation Programs