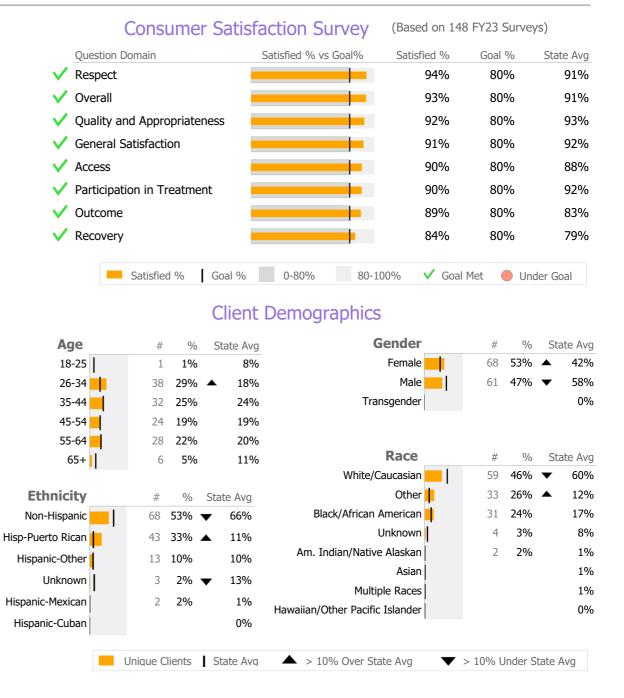
Reporting Period: July 2023 - September 2023 (Data as of Dec 26, 2023)

Provider Activity Monthly Trend Measure Actual 1 Yr Ago Variance % **Unique Clients** 129 122 6% 11% 🔺 Admits 39 35 **-22%** ▼ Discharges 32 41 Service Hours 236 435 **-46%** ▼ ▼ > 10% Under 1Yr Ago ▲ > 10% Over 1 Yr Ago Clients by Level of Care Program Type Level of Care Type % Addiction 60.7% Case Management 82 **Medication Assisted Treatment** 53 39.3%



Latino Outreach

The Village for Families and Children Inc.

Addiction - Case Management - Outreach & Engagement

Connecticut Dept of Mental Health and Addiction Services Program Quality Dashboard

Reporting Period: July 2023 - September 2023 (Data as of Dec 26, 2023)

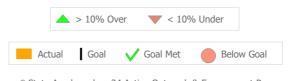
Program Activity

Measure	Actual	1 Yr Ago	Variance %
Unique Clients	28		
Admits	15	-	
Discharges	11	-	
Service Hours	64	-	

Service Engagement



	Jul	Aug	Sep	% Months Submitted			
Admissions				100%			
Discharges				67%			
Services				67%			
	1 or more Records Submitted to DMHAS						



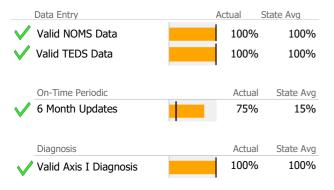
^{*} State Avg based on 24 Active Outreach & Engagement Programs

Reporting Period: July 2023 - September 2023 (Data as of Dec 26, 2023)

Program Activity

Measure	Actual	1 Yr Ago	Variance %	
Unique Clients	4	11	-64% 🔻	
Admits	-	3	-100% 🔻	
Discharges	-	3	-100% 🔻	

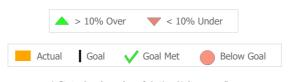
Data Submission Quality



Discharge Outcomes

		Actual % vs Goal %	Actual	Actual %	Goal %	State Avg	Actual vs Goal	
	Treatment Completed Successfully		N/A	N/A	50%	40%	N/A	
	Recovery							
	National Recovery Measures (NOMS)	Actual % vs Goal %	Actual	Actual %	Goal %	State Avg	Actual vs Goal	
V	Abstinence/Reduced Drug Use		4	100%	55%	35%	45%	_
V	Self Help		4	100%	60%	41%	40%	
V	Employed		3	75%	50%	32%	25%	_
V	Not Arrested		4	100%	75%	53%	25%	
V	Stable Living Situation		4	100%	95%	47%	5%	
	Improved/Maintained Function Score		0	0%	75%	19%	-75%	_

	Jul Aug	Sep % Months Submit	
Admissions		(0%
Discharges		(0%
	1 or more Record		



^{*} State Avg based on 6 Active Naltrexone Programs

Addiction - Medication Assisted Treatment - Buprenorphine Maintenance

Reporting Period: July 2023 - September 2023 (Data as of Dec 26, 2023)

Program Activity

Measure	Actual	1 Yr Ago	Variance %	
Unique Clients	49	58	-16%	▼
Admits	4	14	-71%	•
Discharges	4	20	-80%	•
Service Hours	129	185	-30%	•

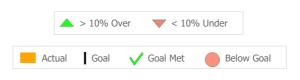
Data Submission Quality

Data Entry	Actual	State Avg
Valid NOMS Data	98%	99%
✓ Valid TEDS Data	100%	57%
	•	
On-Time Periodic	Actua	I State Avg
√ 6 Month Updates	68%	6 41%
Diagnosis	Actua	State Avg
✓ Valid Axis I Diagnosis	100%	6 100%

Discharge Outcomes



	Jul Aug	Sep % Months Submitted	10110					
Admissions		100%						
Discharges		33%						
Services		100%						
1 or more Records Submitted to DMHAS								



^{*} State Avg based on 19 Active Buprenorphine Maintenance Programs

Women's REACH Program

The Village for Families and Children Inc.

Addiction - Case Management - Outreach & Engagement

Connecticut Dept of Mental Health and Addiction Services
Program Quality Dashboard

Reporting Period: July 2023 - September 2023 (Data as of Dec 26, 2023)

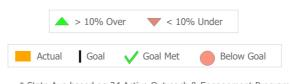
Program Activity

Measure	Actual	1 Yr Ago	Variance %
Unique Clients	54	60	-10%
Admits	20	18	11% 🔺
Discharges	17	18	-6%
Service Hours	43	251	-83% ▼

Service Engagement



Data	Jul	Aug	Sep	% Months Submitted			
Admissions				100%			
Discharges				100%			
Services				67%			
1 or more Records Submitted to DMHAS							



^{*} State Avg based on 24 Active Outreach & Engagement Programs