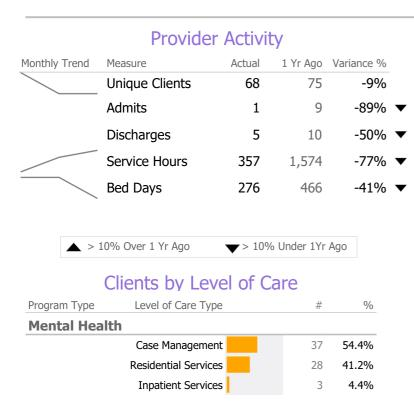
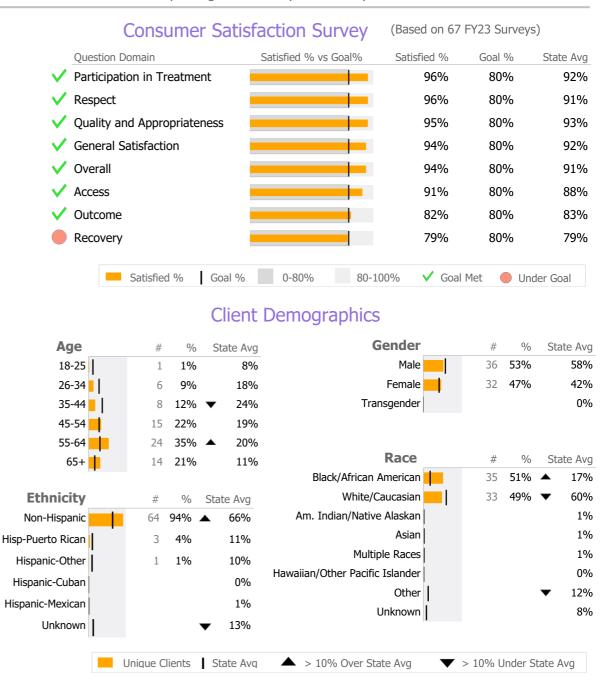
Reporting Period: July 2023 - September 2023 (Data as of Dec 26, 2023)





#### **Homestead Apts. Residential Support**

St. Vincent's Medical Center

Mental Health - Residential Services - Residential Support

Connecticut Dept of Mental Health and Addiction Services Program Quality Dashboard

Reporting Period: July 2023 - September 2023 (Data as of Dec 26, 2023)

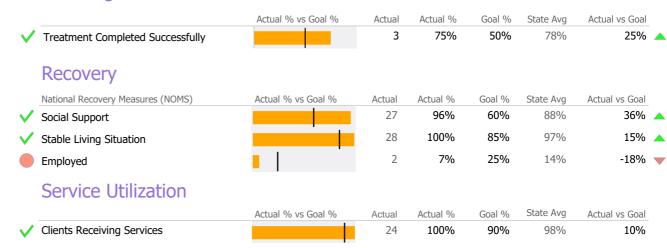
### **Program Activity**

Measure	Actual	1 Yr Ago	Variance %	
Unique Clients	28	22	27% 🔺	
Admits	1	-		
Discharges	4	-		
Service Hours	181	668	-73% <b>▼</b>	

# **Data Submission Quality**

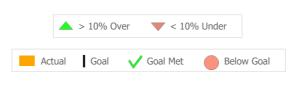
Data Entry	Actual	State Avg
✓ Valid NOMS Data	100%	100%
On-Time Periodic	Actua	State Avg
6 Month Updates	100%	89%

## **Discharge Outcomes**



# Data Submitted to DMHAS by Month Jul Aug Sep Month Months Submitted





<sup>\*</sup> State Avg based on 22 Active Residential Support Programs

#### **Intermediate Inpatient Care Services**

St. Vincent's Medical Center

Mental Health - Inpatient Services - Acute Pyschiatric - Intermediate

# Connecticut Dept of Mental Health and Addiction Services Program Quality Dashboard

Reporting Period: July 2023 - September 2023 (Data as of Dec 26, 2023)

# **Program Activity**

Measure	Actual	1 Yr Ago	Variance %	
Unique Clients	3	13	-77%	•
Admits	-	9	-100%	•
Discharges	-	10	-100%	•
Bed Days	276	466	-41%	•

# **Data Submission Quality**

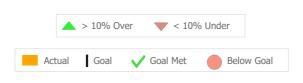
Data Entry	Actual S	State Avg
Valid NOMS Data	N/A	NaN
On-Time Periodic	Actual	State Avg
✓ 6 Month Updates	0%	0%
Diagnosis	Actual	State Avg
✓ Valid Axis I Diagnosis	100%	100%

#### **Discharge Outcomes**

	Actual % vs Goal %	Actual	Actual %	Goal %	State Avg	Actual vs Goal
Treatment Completed Successfully		N/A	N/A	95%	100%	N/A
	Actual % vs Goal %	Actual	Actual %	Goal %	State Avg	Actual vs Goal
No Re-admit within 30 Days of Discharge		N/A	N/A	85%	80%	N/A
	Actual % vs Goal %	Actual	Actual %	Goal %	State Avg	Actual vs Goal
Follow-up within 30 Days of Discharge		N/A	N/A	90%	40%	N/A
Recovery						
National Recovery Measures (NOMS)	Actual % vs Goal %	Actual	Actual %	Goal %	State Avg	Actual vs Goal
Improved/Maintained Function Score		0	0%	95%	56%	-95%
Bed Utilization  12 Months Trend	Dada Aug LOC	T. 1999 2 1 2 2 2	A atoma I O/	Caal 0/	Chaha Aug	Astronol us Cool
12 Monuis frend	Beds Avg LOS	Turnover	Actual %	Goal %	State Avg	Actual vs Goal
Avg Utilization Rate	6 256 days	2.0	50%	90%	74%	-40%
< 90% 90-110%	>110%					

# Data Submitted to DMHAS by Month





<sup>\*</sup> State Avg based on 2 Active Acute Pyschiatric - Intermediate Programs

### St. Vincent's Community Residential Support

St. Vincent's Medical Center

Mental Health - Case Management - Supportive Housing - Scattered Site

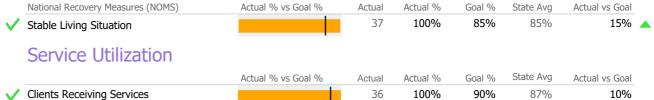
Connecticut Dept of Mental Health and Addiction Services Program Quality Dashboard

Reporting Period: July 2023 - September 2023 (Data as of Dec 26, 2023)

# **Program Activity**

Measure	Actual	1 Yr Ago	Variance %
Unique Clients	37	40	-8%
Admits	-	-	
Discharges	1	-	
Service Hours	175	907	-81%

# Recovery

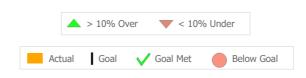


### **Data Submission Quality**

Data Entry	Actual	State Avg
✓ Valid NOMS Data	100%	98%
On-Time Periodic	Actua	l State Avg
6 Month Updates	100%	75%

#### Data Submitted to DMHAS by Month





\* State Avg based on 118 Active Supportive Housing – Scattered Site Programs