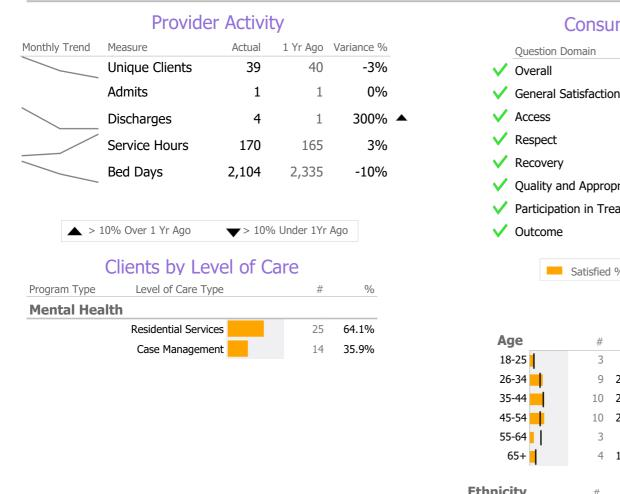
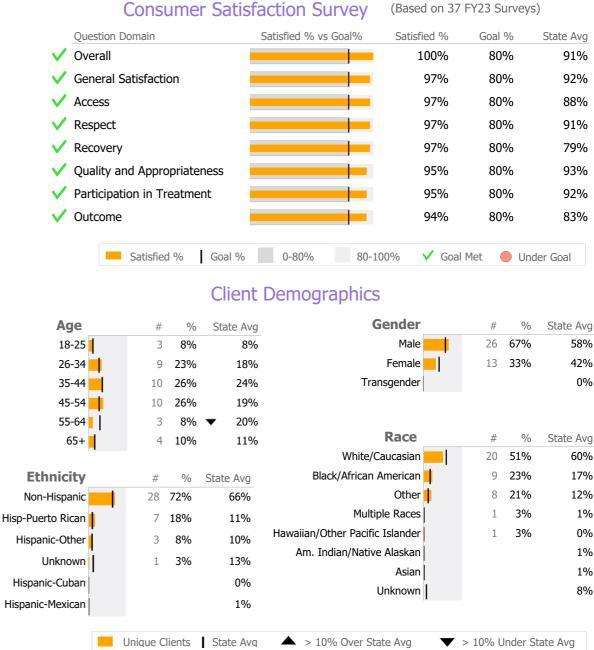
#### St. Vincent DePaul Mission of Waterbury Inc.

Waterbury, CT

Connecticut Dept of Mental Health and Addiction Services
Provider Quality Dashboard

Reporting Period: July 2023 - September 2023 (Data as of Dec 26, 2023)





#### Casa De Rosa 519240

St. Vincent DePaul Mission of Waterbury Inc.

Mental Health - Residential Services - Group Home

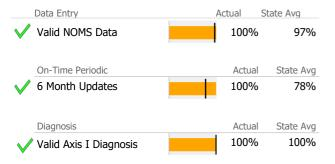
Connecticut Dept of Mental Health and Addiction Services Program Quality Dashboard

Reporting Period: July 2023 - September 2023 (Data as of Dec 26, 2023)

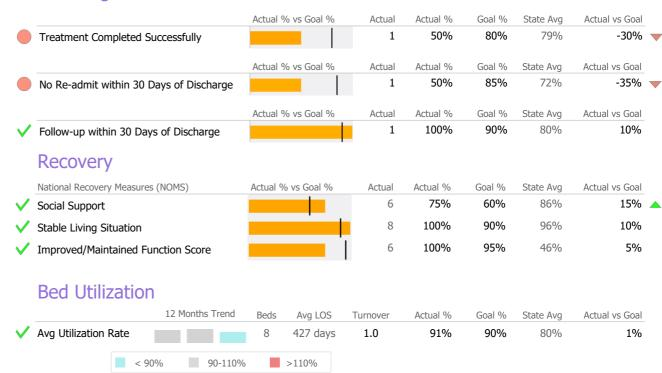
### **Program Activity**

Measure	Actual	1 Yr Ago	Variance %	
Unique Clients	8	9	-11%	•
Admits	-	1	-100%	•
Discharges	2	1	100%	•
Bed Days	671	679	-1%	

# **Data Submission Quality**

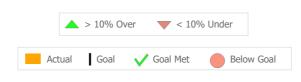


### **Discharge Outcomes**



# Data Submitted to DMHAS by Month





<sup>\*</sup> State Avg based on 22 Active Group Home Programs

Connecticut Dept of Mental Health and Addiction Services
Program Quality Dashboard

St. Vincent DePaul Mission of Waterbury Inc.

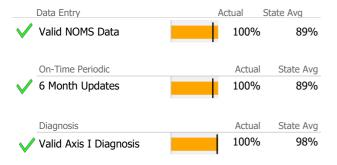
Mental Health - Residential Services - Supervised Apartments

Reporting Period: July 2023 - September 2023 (Data as of Dec 26, 2023)

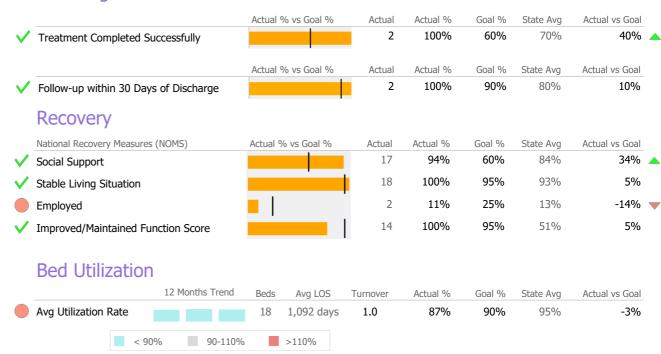
# **Program Activity**

Measure	Actual	1 Yr Ago	Variance %
Unique Clients	18	18	0%
Admits	1	-	
Discharges	2	-	
Bed Days	1,433	1,656	-13% <b>▼</b>

## **Data Submission Quality**

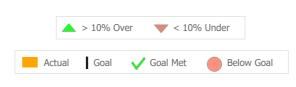


### Discharge Outcomes



### Data Submitted to DMHAS by Month





<sup>\*</sup> State Avg based on 84 Active Supervised Apartments Programs

### **Society of Support 519551**

St. Vincent DePaul Mission of Waterbury Inc.

Mental Health - Case Management - Supportive Housing - Scattered Site


Connecticut Dept of Mental Health and Addiction Services
Program Quality Dashboard

Reporting Period: July 2023 - September 2023 (Data as of Dec 26, 2023)

# **Program Activity**

Measure	Actual	1 Yr Ago	Variance %
Unique Clients	14	13	8%
Admits	-	-	
Discharges	-	-	
Service Hours	170	165	3%

# Recovery

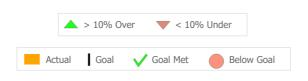


### **Data Submission Quality**

Data Entry	Actual	State Avg
✓ Valid NOMS Data	100%	98%
On-Time Periodic	Actual	State Avg
6 Month Updates	100%	75%

## Data Submitted to DMHAS by Month





\* State Avg based on 118 Active Supportive Housing – Scattered Site Programs