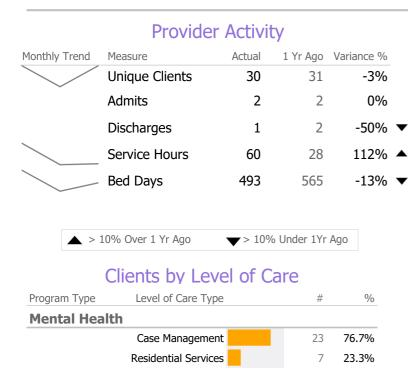
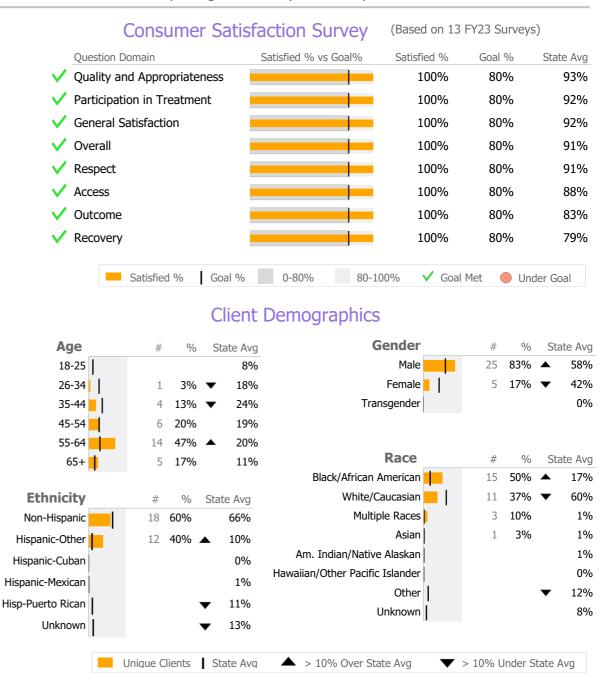
Stamford, CT

Connecticut Dept of Mental Health and Addiction Services Provider Quality Dashboard

Reporting Period: July 2023 - September 2023 (Data as of Dec 26, 2023)





ODFC 0285

Pacific House (formerly Shelter for the Homeless)

Mental Health - Case Management - Supportive Housing - Scattered Site

Connecticut Dept of Mental Health and Addiction Services Program Quality Dashboard

0%

Reporting Period: July 2023 - September 2023 (Data as of Dec 26, 2023)

90%

90%

87%

Program Activity

Measure	Actual	1 Yr Ago	Variance %
Unique Clients	21	21	0%
Admits	-	-	
Discharges	-	-	
Service Hours	12	17	-28% ▼

Recovery

Clients Receiving Services

	National Recovery Measures (NOMS)	Actual % vs Goal %	Actual	Actual %	Goal %	State Avg	Actual vs Goal
V	Stable Living Situation		19	90%	85%	85%	5%
	Service Utilization						
		Actual % vs Goal %	Actual	Actual %	Goal %	State Avg	Actual vs Goal

19

Data Submission Quality

Data Entry	Actual	State Avg
Valid NOMS Data	91%	98%
On-Time Periodic	Actua	State Avg
√ 6 Month Updates	90%	75%

Data Submitted to DMHAS by Month





* State Avg based on 118 Active Supportive Housing – Scattered Site Programs

ODFC 0324

Pacific House (formerly Shelter for the Homeless)

Mental Health - Case Management - Supportive Housing - Scattered Site

Connecticut Dept of Mental Health and Addiction Services Program Quality Dashboard

Reporting Period: July 2023 - September 2023 (Data as of Dec 26, 2023)

Program Activity

Measure	Actual	1 Yr Ago	Variance %
Unique Clients	2	2	0%
Admits	-	-	
Discharges	-	-	
Service Hours		2	-74% ▼

Recovery

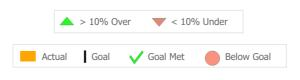
/	Clients Receiving Services		2	100%	90%	87%	10%	
		Actual % vs Goal %	Actual	Actual %	Goal %	State Avg	Actual vs Goal	
	Service Utilization							
	Stable Living Situation		0	0%	85%	85%	-85%	
	National Recovery Measures (NOMS)	Actual % vs Goal %	Actual	Actual %	Goal %	State Avg	Actual vs Goal	

Data Submission Quality

Data Entry	Actual State Avg
Valid NOMS Data	N/A 98%
On-Time Periodic	Actual State Avg
6 Month Updates	100% 75%

Data Submitted to DMHAS by Month





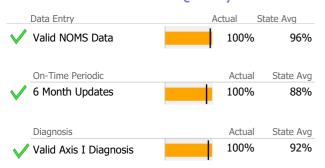
* State Avg based on 118 Active Supportive Housing – Scattered Site Programs

Reporting Period: July 2023 - September 2023 (Data as of Dec 26, 2023)

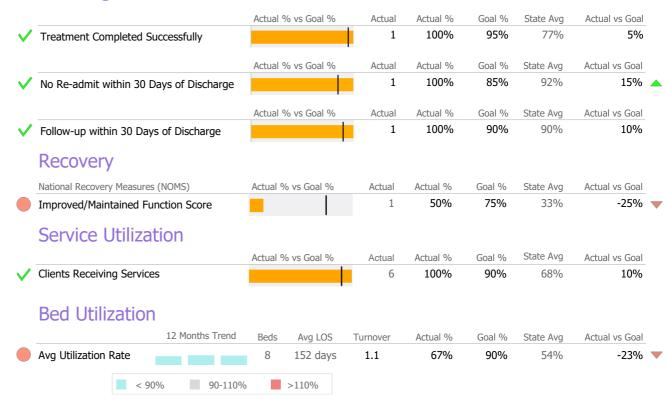
Program Activity

Measure	Actual	1 Yr Ago	Variance %	
Unique Clients	7	8	-13%	lacktriangle
Admits	2	2	0%	
Discharges	1	2	-50%	•
Service Hours	48	10		
Bed Days	493	565	-13%	•

Data Submission Quality

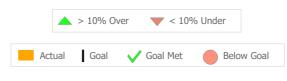


Discharge Outcomes



Data Submitted to DMHAS by Month





^{*} State Avg based on 8 Active Transitional Programs