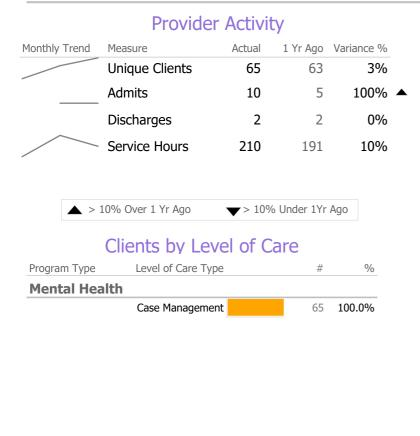
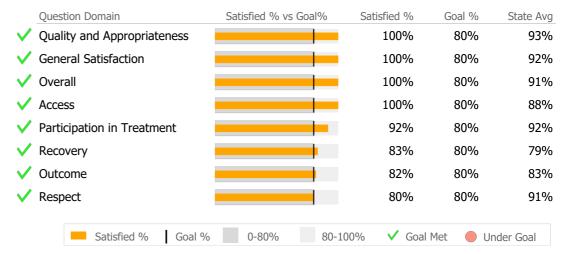
Reporting Period: July 2023 - September 2023 (Data as of Dec 26, 2023)



Consumer Satisfaction Survey (Based on 12 FY23 Surveys)



Client Demographics

Age	#	%	State Avg	Gender	#	%	State Avg
18-25	7	11%	8%	Female	34	53%	▲ 42%
26-34	11	17%	18%	Male 🗾	30	47%	▼ 58%
35-44	11	17%	24%	Transgender			0%
45-54	13	20%	19%				
55-64	12	18%	20%				
65+	11	17%	11%	Race	#	%	State Avg
				White/Caucasian	34	52%	60%
Ethnicity	#	%	State Avg	Black/African American	21	32%	▲ 17%
Non-Hispanic	38	58%	66%	Other	8	12%	12%
Hisp-Puerto Rican	18	28%	▲ 11%	Asian	2	3%	1%
Hispanic-Other	8	12%	10%	Am. Indian/Native Alaskan			1%
Unknown	1	2%	▼ 13%	Multiple Races			1%
1	-	270	•	Hawaiian/Other Pacific Islander			0%
Hispanic-Cuban			0%	Unknown			8%
Hispanic-Mexican			1%				
	Unique C	lients	State Avg	▲ > 10% Over State Avg	> 10% U	nder St	ate Avg

570 State Street Program 552

Operation Hope of Fairfield Inc. Mental Health - Case Management - Supportive Housing – Development

Connecticut Dept of Mental Health and Addiction Services

Reporting Period: July 2023 - September 2023 (Data as of Dec 26, 2023)

Program Quality Dashboard

Program Activity

Measure	Actual	1 Yr Ago	Variance %
Unique Clients	8	8	0%
Admits	-	-	
Discharges	-	-	
Service Hours	31	33	-7%

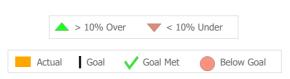
Recovery

·							
National Recovery Measures (NOMS)	Actual % vs Goal %	Actual	Actual %	Goal %	State Avg	Actual vs Goal	
Stable Living Situation		8	100%	85%	91%	15%	
Service Utilization							
	Actual % vs Goal %	Actual	Actual %	Goal %	State Avg	Actual vs Goal	
Clients Receiving Services		8	100%	90%	94%	10%	
	Stable Living Situation Service Utilization	Stable Living Situation Service Utilization Actual % vs Goal %	Stable Living Situation 8 Service Utilization Actual % vs Goal % Actual	Stable Living Situation 8 100% Service Utilization Actual % vs Goal % Actual % Actual %	Stable Living Situation 8 100% 85% Service Utilization Actual % vs Goal % Actual % Goal % Goal %	Stable Living Situation 8 100% 85% 91% Service Utilization Actual % vs Goal % Actual % Goal % State Avg	Stable Living Situation 8 100% 85% 91% 15% Service Utilization Actual % vs Goal % Actual % Goal % State Avg Actual vs Goal

Data Submission Quality

Data Entry	Actual State Avg
Valid NOMS Data	N/A 99%
On-Time Periodic	Actual State Avg
V 6 Month Updates	100% 79%

Data	Submitted	to DMHAS by Months Submitted	Ionth
Admissions		0%	
Discharges		0%	
Services		100%	
	1 or more Record	ds Submitted to DMHAS	



* State Avg based on 68 Active Supportive Housing – Development Programs

Next Steps Jarvis

Operation Hope of Fairfield Inc.

Mental Health - Case Management - Supportive Housing - Development

Connecticut Dept of Mental Health and Addiction Services

Program Quality Dashboard

Reporting Period: July 2023 - September 2023 (Data as of Dec 26, 2023)

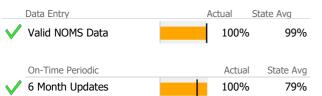
Program Activity

Measure	Actual	1 Yr Ago	Variance %
Unique Clients	8	8	0%
Admits	-	-	
Discharges	-	-	
Service Hours	25	27	-9%

Recovery

· ·						
National Recovery Measures (NOMS)	Actual % vs Goal %	Actual	Actual %	Goal %	State Avg	Actual vs Goal
Stable Living Situation		8	100%	85%	91%	15% 🔺
Service Utilization						
	Actual % vs Goal %	Actual	Actual %	Goal %	State Avg	Actual vs Goal
Clients Receiving Services		8	100%	90%	94%	10%
	Stable Living Situation Service Utilization	Stable Living Situation Service Utilization Actual % vs Goal %	Stable Living Situation 8 Service Utilization Actual % vs Goal % Actual	Stable Living Situation 8 100% Service Utilization Actual % vs Goal % Actual % Actual %	Stable Living Situation 8 100% 85% Service Utilization Actual % vs Goal % Actual % Goal %	Stable Living Situation 8 100% 85% 91% Service Utilization Actual % vs Goal % Actual % Goal % State Avg

Data Submission Quality



Data	Submitted Jul Aug	to DMHAS by M % Months Submitted	onth
Admissions		0%	
Discharges		0%	
Services		100%	
	1 or more Record	ds Submitted to DMHAS	

	^ >	10% Ove	r	•	< 10% l	Jndei	r	
Ac	tual	Goal	~	Goal №	1et		Below	/ Goal

* State Avg based on 68 Active Supportive Housing – Development Programs

Next Steps SupportiveHsg135551

Operation Hope of Fairfield Inc.

Mental Health - Case Management - Supportive Housing - Scattered Site

Connecticut Dept of Mental Health and Addiction Services

Program Quality Dashboard

Reporting Period: July 2023 - September 2023 (Data as of Dec 26, 2023)

Program Activity

Measure	Actual	1 Yr Ago	Variance %	
Unique Clients	17	15	13%	
Admits	2	-		
Discharges	-	1	-100%	▼
Service Hours	55	46	21%	

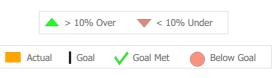
Data Submission Quality



Recovery

	/							
	National Recovery Measures (NOMS)	Actual % vs Goal %	Actual	Actual %	Goal %	State Avg	Actual vs Goal	
\checkmark	Stable Living Situation		17	100%	85%	85%	15%	
	Service Utilization							
		Actual % vs Goal %	Actual	Actual %	Goal %	State Avg	Actual vs Goal	
\checkmark	Clients Receiving Services		17	100%	90%	87%	10%	





* State Avg based on 118 Active Supportive Housing – Scattered Site Programs

Next Steps-City Trust 135552

Operation Hope of Fairfield Inc.

Mental Health - Case Management - Supportive Housing - Development

Connecticut Dept of Mental Health and Addiction Services

Program Quality Dashboard

Reporting Period: July 2023 - September 2023 (Data as of Dec 26, 2023)

Program Activity

Measure	Actual	1 Yr Ago	Variance %
Unique Clients	7	7	0%
Admits	-	-	
Discharges	-	-	
Service Hours	22	17	25% 🔺

Recovery

	/							
	National Recovery Measures (NOMS)	Actual % vs Goal %	Actual	Actual %	Goal %	State Avg	Actual vs Goal	
\checkmark	Stable Living Situation		7	100%	85%	91%	15%	
	Service Utilization							
		Actual % vs Goal %	Actual	Actual %	Goal %	State Avg	Actual vs Goal	
\checkmark	Clients Receiving Services		7	100%	90%	94%	10%	

Data Submission Quality



Data	Submitted Jul Aug	to DMHAS by Mo % Months Submitted	onth			
Admissions		0%				
Discharges		0%				
Services		100%				
1 or more Records Submitted to DMHAS						

	>	10% Ove	r	▼	< 10%	Under	-	
Act	ual	Goal	\checkmark	Goal I	Met		Below	Goal

* State Avg based on 68 Active Supportive Housing – Development Programs

ODFC 0285

Operation Hope of Fairfield Inc.

Mental Health - Case Management - Supportive Housing – Scattered Site

Connecticut Dept of Mental Health and Addiction Services

Program Quality Dashboard

Reporting Period: July 2023 - September 2023 (Data as of Dec 26, 2023)

Program Activity

Measure	Actual	1 Yr Ago	Variance %
Unique Clients	1	4	-75% 🔻
Admits	-	2	-100% 🔻
Discharges	-	-	
Service Hours	8	15	-46% 🔻

Recovery

	National Recovery Measures (NOMS)	Actual % vs Goal %	Actual	Actual %	Goal %	State Avg	Actual vs Goal
\checkmark	Stable Living Situation		1	100%	85%	85%	15% 🔺
	Service Utilization						
		Actual % vs Goal %	Actual	Actual %	Goal %	State Avg	Actual vs Goal
\checkmark	Clients Receiving Services		1	100%	90%	87%	10%

Data Submission Quality

Data Entry	Actual S	State Avg
Valid NOMS Data	N/A	98%
On-Time Periodic	Actual	State Avg
6 Month Updates	N/A	75%

Data		to _{Sep}	DMHAS by Month % Months Submitted				
Admissions			0%				
Discharges			0%				
Services			100%				
1 or more Records Submitted to DMHAS							

	> 10% 0	ver 🔻 < 10°	% Under	
Actual	Goal	V Goal Met	Belov	w Goal

* State Avg based on 118 Active Supportive Housing – Scattered Site Programs

Operation Hope SAMSHA Apts

Operation Hope of Fairfield Inc.

Mental Health - Case Management - Supportive Housing - Scattered Site

Connecticut Dept of Mental Health and Addiction Services

Program Quality Dashboard

Reporting Period: July 2023 - September 2023 (Data as of Dec 26, 2023)


Program Activity

Measure	Actual	1 Yr Ago	Variance %	
Unique Clients	17	13	31% 🔺	
Admits	8	3	167% 🔺	
Discharges	2	-		
Service Hours	56	38	45% 🔺	


Recovery

	/							
	National Recovery Measures (NOMS)	Actual % vs Goal %	Actual	Actual %	Goal %	State Avg	Actual vs Goal	
	Stable Living Situation		12	71%	85%	85%	-14%	
	Service Utilization							
		Actual % vs Goal %	Actual	Actual %	Goal %	State Avg	Actual vs Goal	
\checkmark	Clients Receiving Services		15	100%	90%	87%	10%	

Data Submission Quality







* State Avg based on 118 Active Supportive Housing – Scattered Site Programs

Social Innovation Fund

Operation Hope of Fairfield Inc.

Mental Health - Case Management - Supportive Housing - Scattered Site

Connecticut Dept of Mental Health and Addiction Services

Program Quality Dashboard

Reporting Period: July 2023 - September 2023 (Data as of Dec 26, 2023)

Program Activity

Measure	Actual	1 Yr Ago	Variance %	
Unique Clients	7	8	-13% 🔻	
Admits	-	-		
Discharges	-	1	-100% 🔻	
Service Hours	13	14	-3%	

Data Submission Quality



Recovery

	/							
	National Recovery Measures (NOMS)	Actual % vs Goal %	Actual	Actual %	Goal %	State Avg	Actual vs Goal	
\checkmark	Stable Living Situation		7	100%	85%	85%	15%	
	Service Utilization							
		Actual % vs Goal %	Actual	Actual %	Goal %	State Avg	Actual vs Goal	
\checkmark	Clients Receiving Services		7	100%	90%	87%	10%	

Data	Submitted Jul Aug	to DMHAS by N % Months Submitted	lonth
Admissions		0%	
Discharges		0%	
Services		100%	
	1 or more Record	ds Submitted to DMHAS	

	> 10% 0	ver 💙 < 10%	% Under	
Actual	Goal	V Goal Met	Belo	w Goal

* State Avg based on 118 Active Supportive Housing – Scattered Site Programs