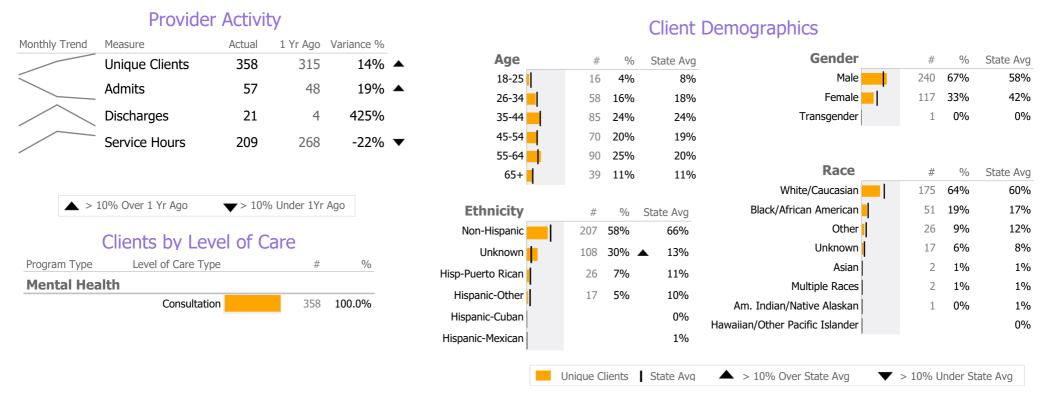
Hartford, CT

Reporting Period: July 2023 - September 2023 (Data as of Dec 26, 2023)



Survey Data Not Available

ABI ConsultRegion I-A - SWCMHS

Office of the Commissioner

Mental Health - Consultation - Consultation

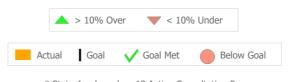
Connecticut Dept of Mental Health and Addiction Services
Program Quality Dashboard

Reporting Period: July 2023 - September 2023 (Data as of Dec 26, 2023)

Program Activity

Measure	Actual	1 Yr Ago	Variance %	
Unique Clients	64	55	16%	•
Admits	5	1	400%	•
Discharges	-	1	-100%	•
Service Hours	6	2	177%	•

	1 Ju	Jul	Aug	Sep	% Months Submitted	1011011
Admissions					100%	
Discharges					0%	
Services					33%	
	1	or mo	re Record	ls Sub	omitted to DMHAS	

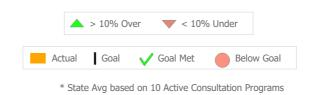


^{*} State Avg based on 10 Active Consultation Programs

Reporting Period: July 2023 - September 2023 (Data as of Dec 26, 2023)

Measure	Actual	1 Yr Ago	Variance %	
Unique Clients	52	52	0%	
Admits	7	9	-22%	•
Discharges	7	2	250%	•
Service Hours	26	72	-64%	•

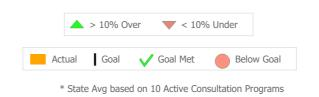




Reporting Period: July 2023 - September 2023 (Data as of Dec 26, 2023)

Measure	Actual	1 Yr Ago	Variance %	
Unique Clients	28	24	17%	•
Admits	8	1	700%	•
Discharges	5	-		
Service Hours	16	9	77%	•





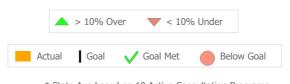
Reporting Period: July 2023 - September 2023 (Data as of Dec 26, 2023)

Program Activity

Measure	Actual	1 Yr Ago	Variance %	
Unique Clients	77	49	57%	•
Admits	9	15	-40%	•
Discharges	-	-		
Service Hours	31	27	12%	•

Data Submitted to DMHAS by Month Jul Aug Sep Month Months Submitted





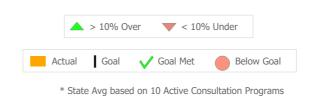
^{*} State Avg based on 10 Active Consultation Programs

Reporting Period: July 2023 - September 2023 (Data as of Dec 26, 2023)

Program Activity

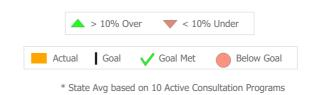
Measure	Actual	1 Yr Ago	Variance %
Unique Clients	22	23	-4%
Admits	1	-	
Discharges	-	-	
Service Hours	_	1	-100%

	Jul	Aug Se	% Months Submitted	10110
Admissions	}		33%	
Discharges			0%	
Services			0%	
	1 or mor	e Records Su	ubmitted to DMHAS	



Measure	Actual	1 Yr Ago	Variance %	
Unique Clients	45	54	-17%	•
Admits	6	5	20%	•
Discharges	5	-		
Service Hours	29	30	-2%	





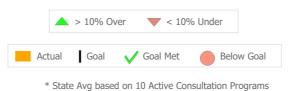
Reporting Period: July 2023 - September 2023 (Data as of Dec 26, 2023)

Program Activity

Measure	Actual	1 Yr Ago	Variance %	
Unique Clients	33	43	-23%	•
Admits	-	3	-100%	•
Discharges	-	1	-100%	•
Service Hours	2	34	-95%	•

Data Submitted to DMHAS by Month Jul Aug Sep Month Months Submitted

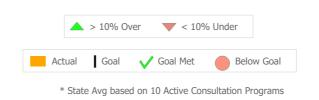




Reporting Period: July 2023 - September 2023 (Data as of Dec 26, 2023)

Measure	Actual	1 Yr Ago	Variance %	
Unique Clients	70	33	112%	•
Admits	21	14	50%	•
Discharges	4	-		
Service Hours	100	94	7%	





OOC PREADMIT

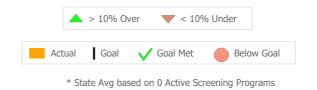
Office of the Commissioner Mental Health - Other - Screening Connecticut Dept of Mental Health and Addiction Services Program Quality Dashboard

Reporting Period: July 2023 - September 2023 (Data as of Dec 26, 2023)

Program Activity

Measure	Actual	1 Yr Ago	Variance %
Unique Clients	0		
Admits	-	-	
Discharges	-	-	

	Jul	Aug	Sep	% Months Submitted	
Admissions				0%	
Discharges				0%	
	1 or mo	re Recor	ds Sub	mitted to DMHAS	



Veterans Recovery Center

Office of the Commissioner

Addiction - Other - Standard Outpatient

Connecticut Dept of Mental Health and Addiction Services Program Quality Dashboard

Reporting Period: July 2023 - September 2023 (Data as of Dec 26, 2023)

Program Activity

Measure	Actual	1 Yr Ago	o Variance %	
Unique Clients	0			
Admits	-	-		
Discharges	-	-		

	Jul	Aug	Sep	% Months Submitted	
Admissions				0%	
Discharges				0%	
	1 or mo	re Recor	ds Sub	mitted to DMHAS	

