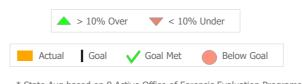


Survey Data Not Available

Program Activity

Measure	Actual	1 Yr Ago	Variance %	
Unique Clients	186	160	16%	•
Admits	50	72	-31%	•
Discharges	66	22	200%	•

Data	Jul	Aug	Sep	% Months Submitted	1011611
Admissions				100%	
Discharges				100%	
	1 or mor	e Record	ls Sub	omitted to DMHAS	

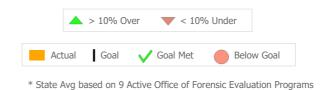


^{*} State Avg based on 9 Active Office of Forensic Evaluation Programs

Program Activity

Measure	Actual	1 Yr Ago	Variance %	
Unique Clients	11	6	83%	•
Admits	4	4	0%	
Discharges	3	_		

Data	Jul	Aug	Sep	% Months Submitted	101161	
Admissions				100%		
Discharges				67%		
	1 or more Records Submitted to DMHAS					



OFE - Bridgeport3

Office of Forensic Evaluation

Forensic MH - Forensics Community-based - Office of Forensic Evaluation

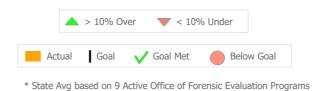
Connecticut Dept of Mental Health and Addiction Services Program Quality Dashboard

Reporting Period: July 2023 - September 2023 (Data as of Dec 26, 2023)

Program Activity

Measure	Actual	1 Yr Ago	Variance %
Unique Clients	0		
Admits	-	-	
Discharges	-	-	

	Jul	Aug	Sep	% Months Submitted
Admissions				0%
Discharges				0%
	1 or mo	re Recor	ds Subr	nitted to DMHAS



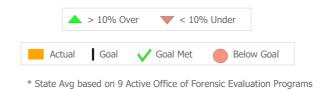
Connecticut Dept of Mental Health and Addiction Services

Reporting Period: July 2023 - September 2023 (Data as of Dec 26, 2023)

Program Activity

Measure	Actual	1 Yr Ago	Variance %	
Unique Clients	248	236	5%	
Admits	39	49	-20%	•
Discharges	32	34	-6%	

Data	Jul A	ug Sep	% Months Submitted	101161		
Admissions			100%			
Discharges			100%			
	1 or more Records Submitted to DMHAS					



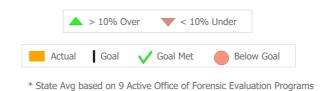
Program Activity

Measure	Actual	1 Yr Ago	Variance %	
Unique Clients	7	8	-13%	\blacksquare
Admits	-	-		
Discharges	1	3	-67%	•

Forensic MH - Forensics Community-based - Office of Forensic Evaluation

Data Submitted to DMHAS by Month Jul Aug Sep Month Months Submitted





Forensic MH - Forensics Community-based - Office of Forensic Evaluation


Connecticut Dept of Mental Health and Addiction Services Program Quality Dashboard

Reporting Period: July 2023 - September 2023 (Data as of Dec 26, 2023)

Program Activity

Measure	Actual	1 Yr Ago	Variance %
Unique Clients	2	2	0%
Admits	-	-	
Discharges	-	-	


	Jul	Aug	Sep	% Months Submitted
Admissions				0%
Discharges				0%
	1 or mo	re Recoi	rds Subr	mitted to DMHAS



Program Activity

Measure	Actual	1 Yr Ago	Variance %	
Unique Clients	554	449	23%	•
Admits	31	25	24%	•
Discharges	109	3	3533%	•

Data	Jul /	Aug Sep	% Months Submitted	101161
Admissions			100%	
Discharges			100%	
	1 or more	Records Sub	omitted to DMHAS	



OFE - New Haven2

Office of Forensic Evaluation

Forensic MH - Forensics Community-based - Office of Forensic Evaluation

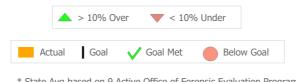
Connecticut Dept of Mental Health and Addiction Services Program Quality Dashboard

Reporting Period: July 2023 - September 2023 (Data as of Dec 26, 2023)

Program Activity

Measure	Actual	1 Yr Ago	Variance %
Unique Clients	1		
Admits	-	-	
Discharges	-	-	

	Jul	Aug	Sep	% Months Submitted
Admissions				0%
Discharges				0%
	1 or mo	re Recoi	rds Subr	mitted to DMHAS

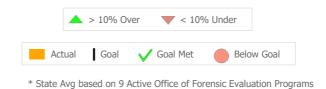


Connecticut Dept of Mental Health and Addiction Services

Program Activity

Measure	Actual	1 Yr Ago	Variance %	
Unique Clients	106	87	22%	•
Admits	63	51	24%	•
Discharges	44	51	-14%	\blacksquare

Data	Jul	Aug Se	% Months Submitted	101161
Admissions			100%	
Discharges			100%	
	1 or more	Records Su	ubmitted to DMHAS	



Connecticut Dept of Mental Health and Addiction Services
Program Quality Dashboard

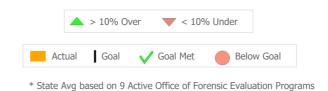
Reporting Period: July 2023 - September 2023 (Data as of Dec 26, 2023)

Forensic MH - Forensics Community-based - Office of Forensic Evaluation

Program Activity

Measure	Actual	1 Yr Ago	Variance %	
Unique Clients	1	2	-50%	•
Admits	1	2	-50%	•
Discharges	-	-		

	Jul Aug	Sep	% Months Submitted	
Admissions			33%	
Discharges			0%	
	1 or more Record	ls Sub	omitted to DMHAS	



Forensic MH - Forensics Community-based - Office of Forensic Evaluation

Connecticut Dept of Mental Health and Addiction Services Program Quality Dashboard

Reporting Period: July 2023 - September 2023 (Data as of Dec 26, 2023)

Program Activity

Measure	Actual	1 Yr Ago	Variance %
Unique Clients	0		
Admits	-	-	
Discharges	-	-	

	Jul	Aug	Sep	% Months Submitted
Admissions				0%
Discharges				0%
	1 or mo	re Recor	ds Subr	mitted to DMHAS

